

Pharmacy Management

Pharmacy Management project is developed using PHP (CodeIgniter Framework), CSS, Bootstrap, and JavaScript. Talking about the project, it has all the essential features. This project contains only the admin side where he/she can CRUD and manage point of sales, medicine, expenses and maintaining records or details of Sales, Staff and Clients. The Admin plays the main role in the management of the system. In this project, all the main functions are performed from the Admin side.

About System

Admin has full control of the system, all the functions are to be performed from Admin panel. Here, the user can use the features of CRUD and manage point of sales, medicine, expenses and maintaining records or details of Sales, Staff and Clients. Login sessions can also be viewed from the admin panel. Now talking about all the main functions of the system, that is the feature to add, edit, delete and view clients, staff, medicine, and management of sales. While adding a client or staff, the user has to provide full name, select gender, date of birth, attach photos, registration number, , date of joining, and Email.

Likewise, while adding Clients, the Staff should provide name, select gender, age, phone number, email id, and staff number. Not just admin, here the staff has to add medicine and client details too. It's too easy to add medicine and client/staff details. he/she just has to provide a name and sales.

You can go through the Pharmacy Provided link:

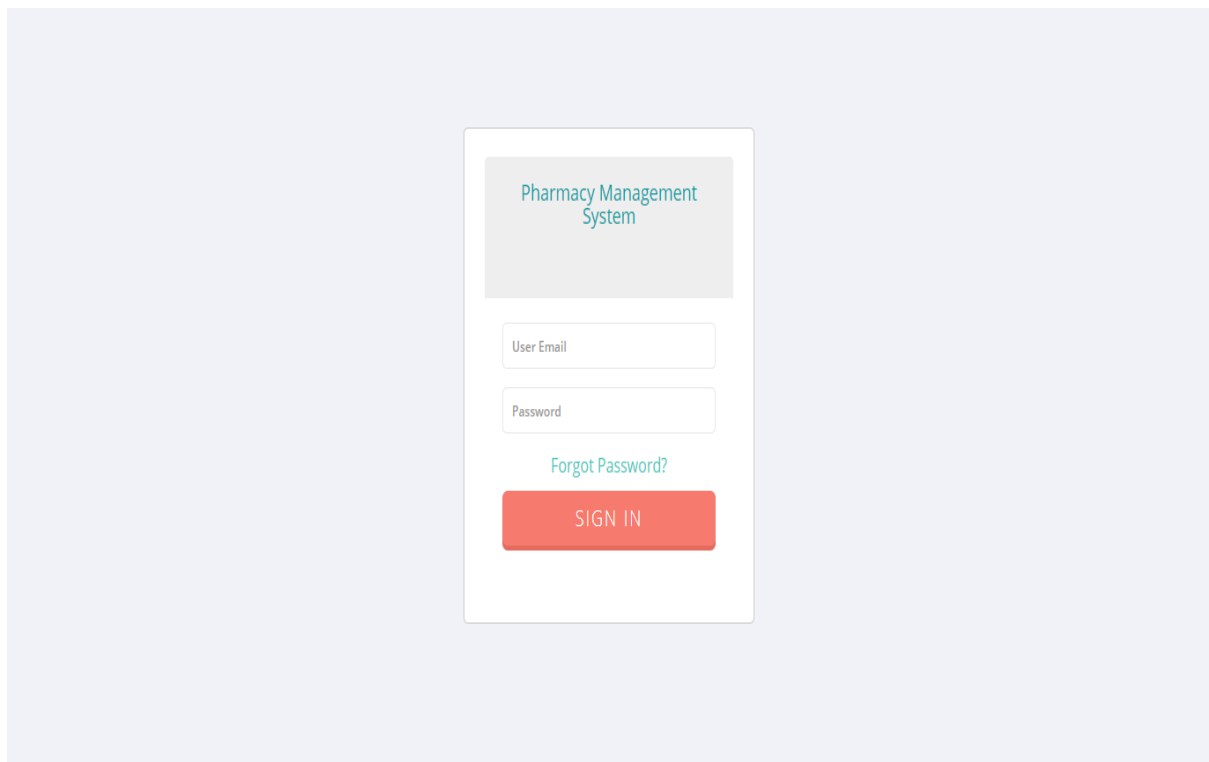
<http://pharmacy.aplussoftwares.com/>

The Pharmacy Management Software's has 4 Modules namely:

- Admin
- Super Admin
- Staff
- Client

1. Admin

Admin is the School Management's Super User, and he or she is in charge of and monitors the system's workflow. For Login, Admin holds the Unique Username and Password Credentials. Admin includes a number of features, including:



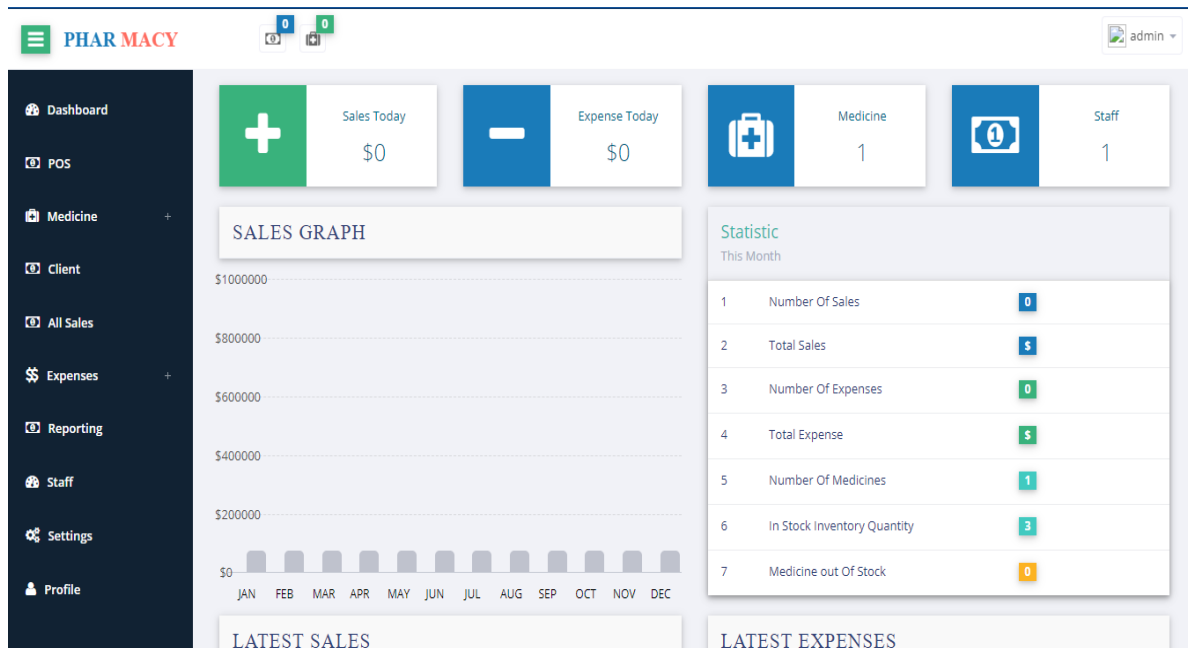
Login Page

This is the Login Page for the Admin which he can login by inputting Valid login Credentials

You can login as admin by inputting below credentials:

Username: admin@pms.com

Password: 12345

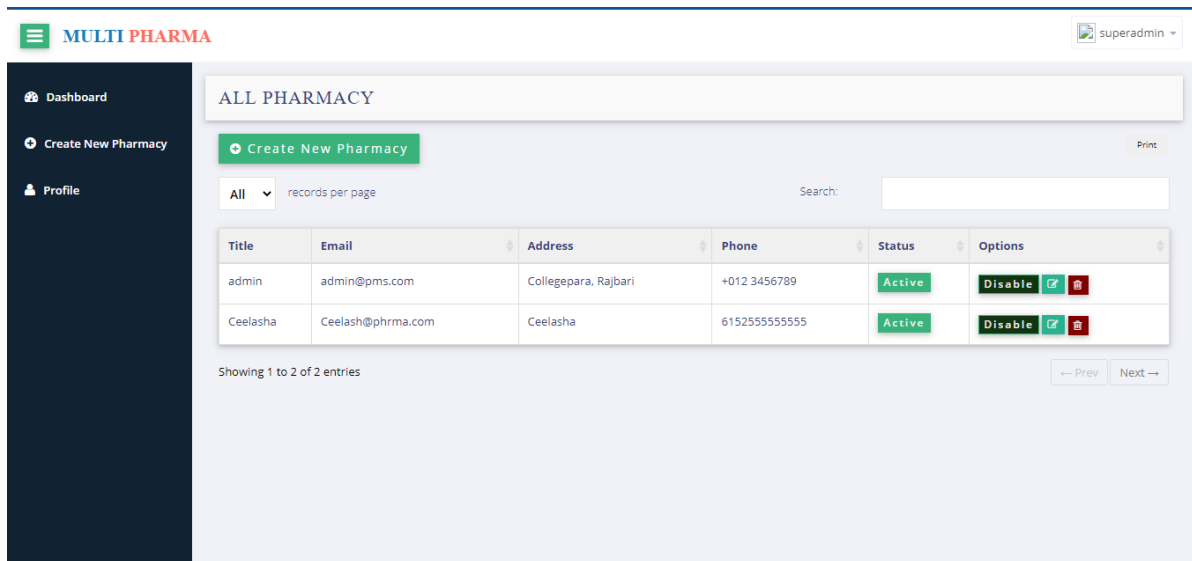


Admin Dashboard

Admin Module :

- The administrator may view daily sales and costs, as well as the number of employees and medications, on his Dashboard. Admin may track sales growth using a graphical view, as well as sales and cost information and an updated medicine list.
- Admin can view and add the point of sales by updating the payment details.
- The list of medicines and their categories may be seen and added by the administrator.
- Admin may access and add clients to the list by entering their name, e-mail address, and phone number, as well as view their dues.
- The sales data, which comprise Invoice ID, Client name, Sub Total, Discount, Amount Received, and Due Amount, may be seen and added by the admin.
- The expenditures may be viewed and added by the admin while the sales transaction is in progress.
- The sales reports may be viewed by admins by filtering by date.
- Admin may see and edit client information such as name, email, address, phone number, and profile picture.
- Admin has the ability to modify pharmacy management software parameters such as System Name, Title, Address, Phone Number, and Currency Discount Type.
- Admin has access to his profile and may change his password.

2. Super Admin



Super Admin Dashboard

You can login as Super Admin into the Pharmacy management by providing below credentials:

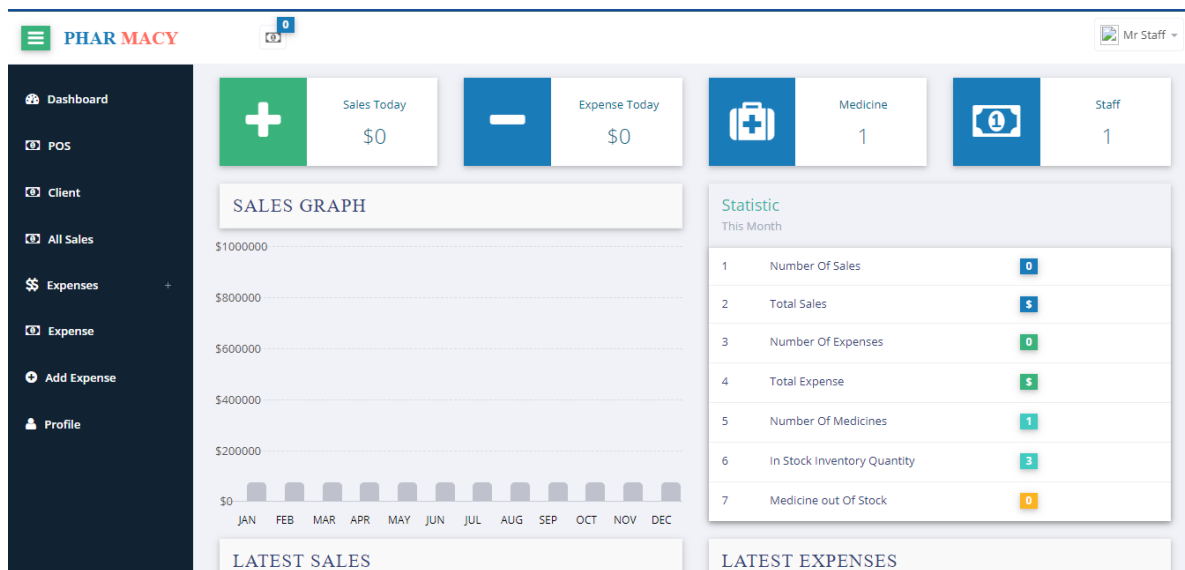
Username: superadmin@pms.com

Password: 12345

Super Admin Module Features:

- By granting new admin login access, the Super Admin can start a new pharmacy.
- The super admin has access to the admins' information.
- Super admin has access to his profile and may update it.

3. Staff



Staff Dashboard

You can login as Staff into the Pharmacy management by providing below credentials:

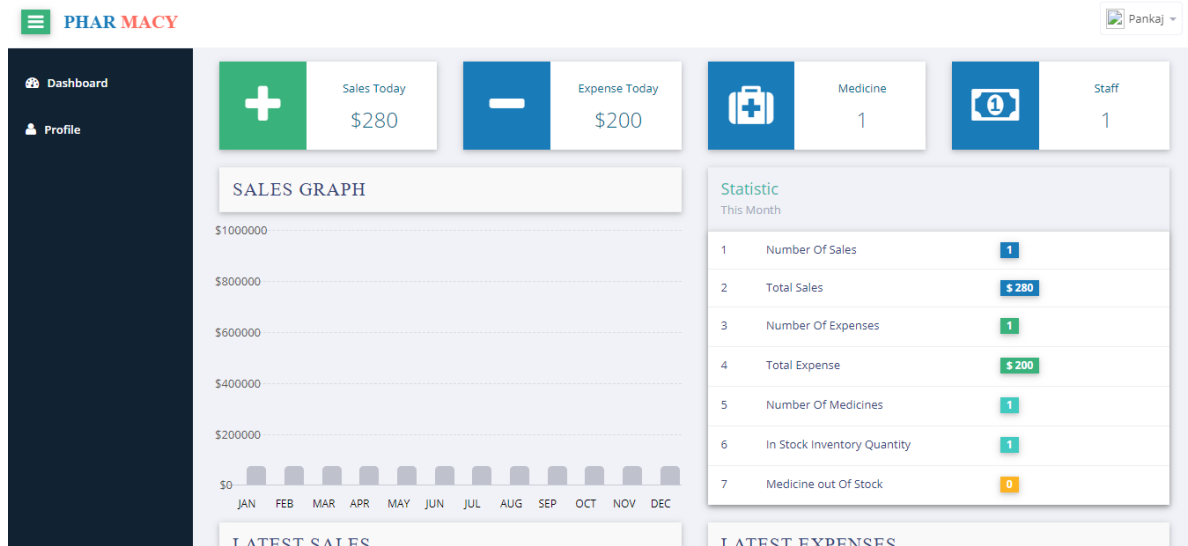
Username: staff@pms.com

Password: 12345

Staff Module Features:

- The Staff may view daily sales and costs, as well as the number of employees and medications, on his Dashboard. Staff may track sales growth using a graphical view, as well as sales and cost information and an updated medicine list.
- Staff can view and add the point of sales by updating the payment details.
- Staff may access and add clients to the list by entering their name, e-mail address, and phone number, as well as view their dues.
- The sales data, which comprise Invoice ID, Client name, Sub Total, Discount, Amount Received, and Due Amount, may be seen and added by the Staff.
- The expenditures may be viewed and added by the Staff while the sales transaction is in progress.

4. Client



Client Dashboard

You can login as client into the Pharmacy management by providing below credentials:

Username: nileshjha0095@gmail.com

Password: 12345

Client Module features:

- On his Dashboard, the Staff may see daily sales and expenditures, as well as the number of personnel and drugs. A graphical display allows employees to track sales progress.
- The client may see his profile and make changes to it.