

# Credit Card Transaction Report

Revenue

56M

Amount

45.5M

Count

667K

Total Interest

8M

card_category	Sum of Revenue	Sum of total_trans_amt	Sum of interest_earned
Blue	46284023	37840749	6614173
Silver	5597194	4647596	821923
Gold	2515596	2091362	384755
Platinum	1129038	953314	161629
Total	55525851	45533021	7982480

Q4

Q3

Q2

Q1

Card Category

Gold

Silver

Blue

Platinum

Income Group

Low

Medium

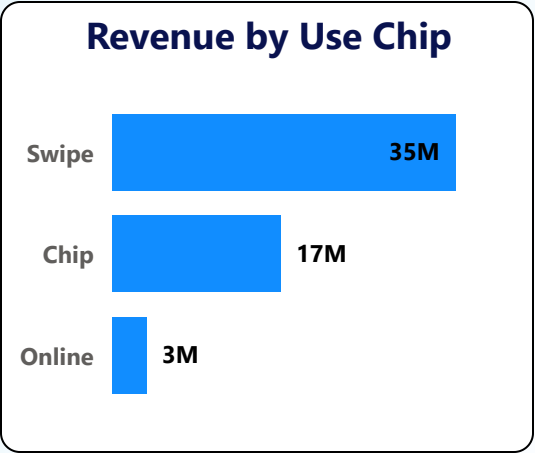
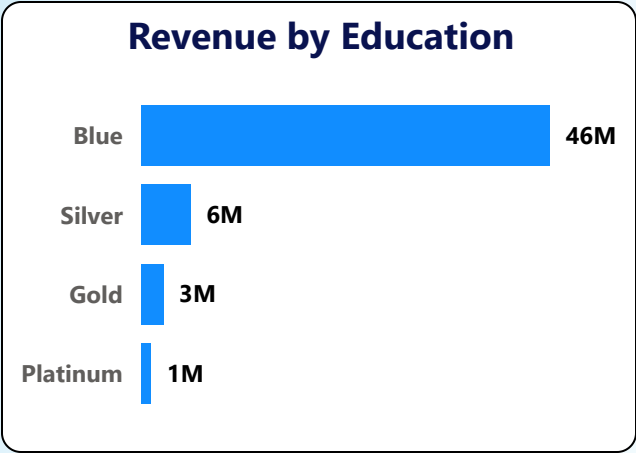
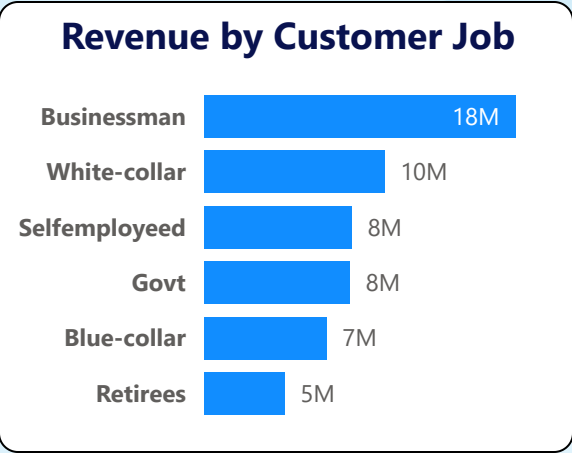
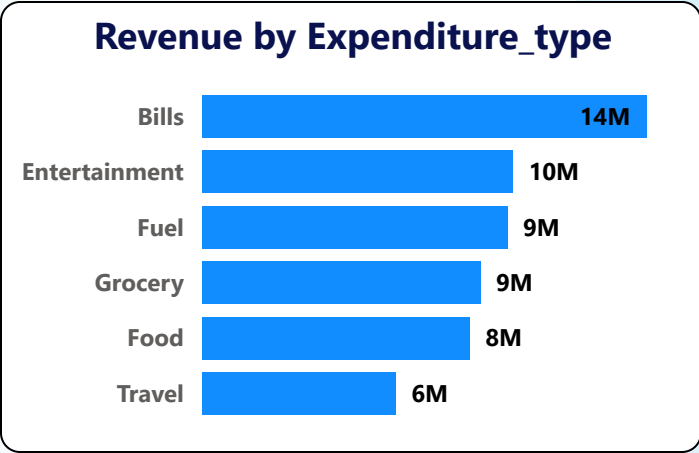
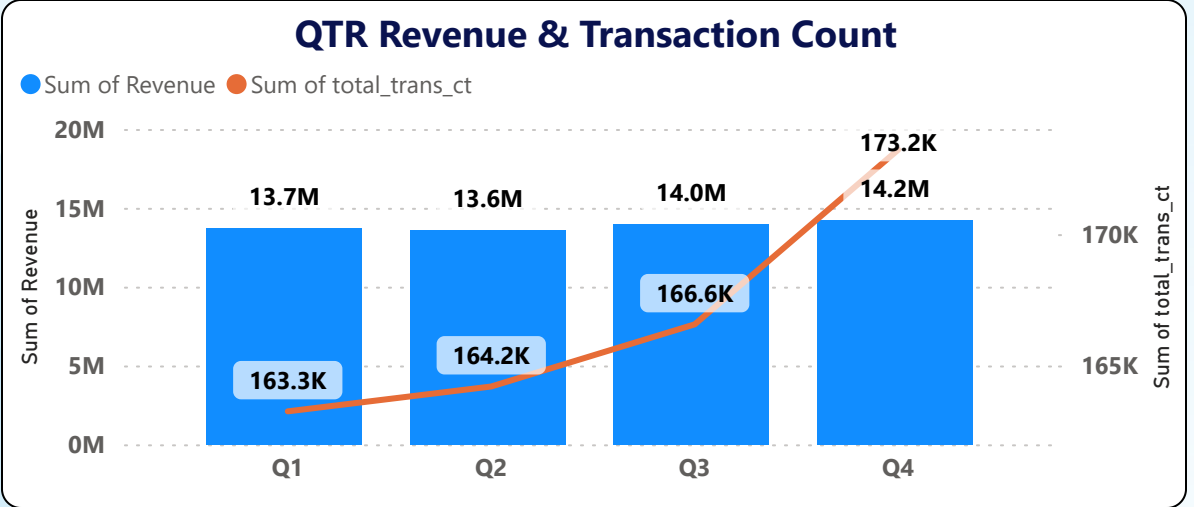
High

week\_start\_date

All

Age\_Grp

All



# Credit Card Customer Report

Revenue

56M

Total Interest

8M

Avg. CSS

3.19

week\_start\_date

All

Q4

Q3

Q2

Q1

Card Category

Gold

Silver

Blue

Platinum

Use Chip

Swipe

Online

Chip

M

31M

F

25M

customer_job	Sum of Revenue	Sum of interest_earned	Sum of income
--------------	----------------	------------------------	---------------

Retirees	4518946	641692	49619308
----------	---------	--------	----------

Blue-collar	6886175	967751	73516911
-------------	---------	--------	----------

Govt	8185854	1182231	90834727
------	---------	---------	----------

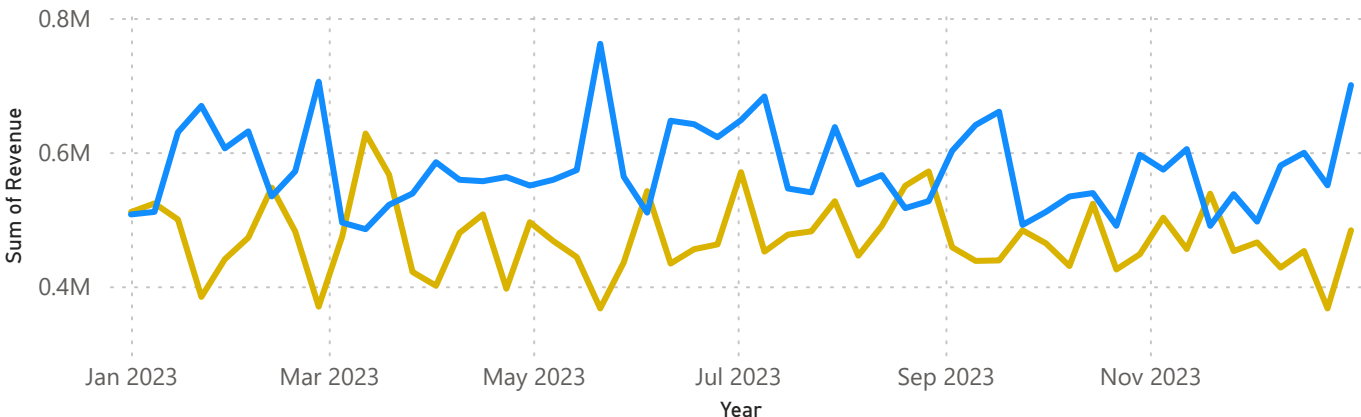
Selfemployed	8295457	1141510	77659931
--------------	---------	---------	----------

White-collar	10130734	1464691	105618475
--------------	----------	---------	-----------

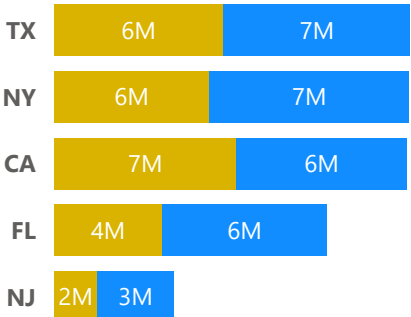
Businessman	17508684	2584604	190350431
-------------	----------	---------	-----------

Total	55525851	7982480	587599783
-------	----------	---------	-----------

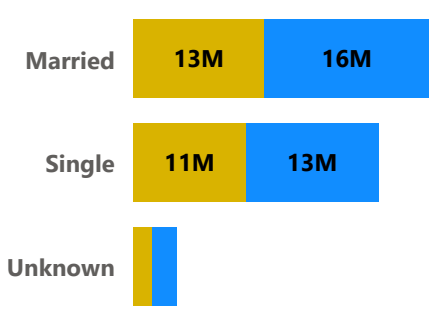
Revenue by Week



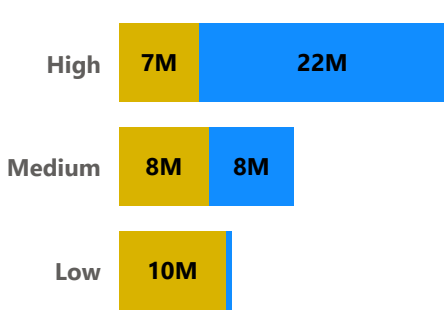
Top 5 States



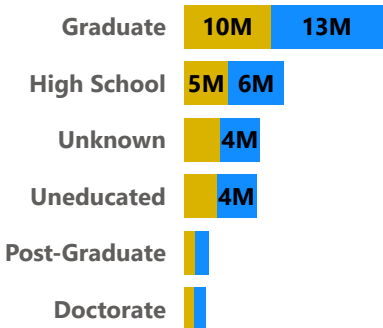
Revenue By Marrital St...



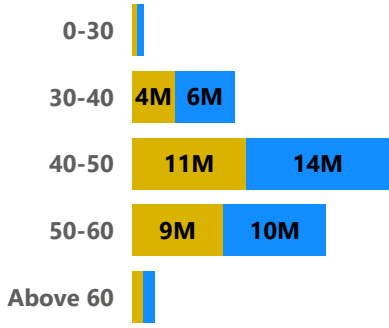
Revenue by Income Gr...



Revenue By Dependent



Revenue by Age Group



week_num2	Count of client_num
53	185
52	164
51	195
50	195
<b>Total</b>	<b>10293</b>

current_week_trans_amt
1011008

Year	Month	Sum of activation_30_days
2023	January	547
2023	February	419
2023	March	456
2023	April	551
2023	May	438
2023	June	455
2023	July	568
2023	August	441
2023	September	472
2023	October	554
2023	November	473
2023	December	540
<b>Total</b>		<b>5914</b>

delinquent_acc	Count of delinquent_acc
0	9669
1	624
<b>Total</b>	<b>10293</b>

week_num2	wow_revenue
53	28.98%
52	-12.75%
51	4.33%
50	4.79%
49	-2.83%
<b>Total</b>	<b>28.98%</b>

v_week_trans_amt
748677

week_num2	wow_trans_amt
53	35.04%
11	15.46%
31	14.73%
44	13.35%
27	12.83%
21	11.24%
42	10.60%
18	9.82%
<b>Total</b>	<b>35.04%</b>

week_num2	Sum of total_trans_amt	Sum of total_trans_ct
53	1011008	11583
52	748677	11203
51	865275	12587
50	824791	12376
49	791352	12215
48	808623	12470
47	847375	12775
46	865727	12533
45	883695	12900
44	848559	12768
43	748600	12472
<b>Total</b>	<b>45533021</b>	<b>667234</b>