

Financial Analysis Dashboard

Total Revenue
127.41M

Average Revenue
39.04K

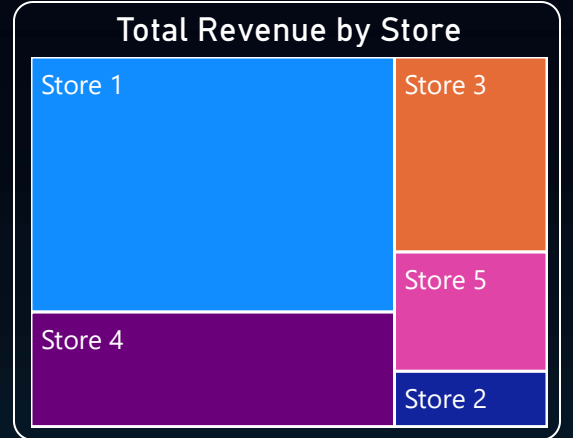
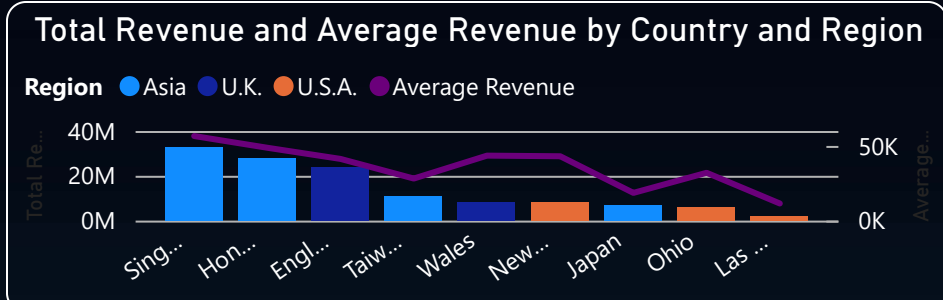
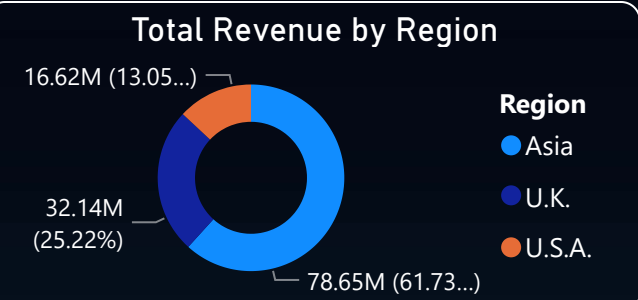
Total Country
3264

Total Transaction
3264

Years

2019

2020



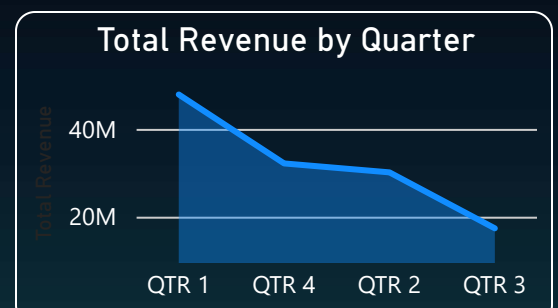
Quarter

QTR 1

QTR 2

QTR 3

QTR 4



Stores

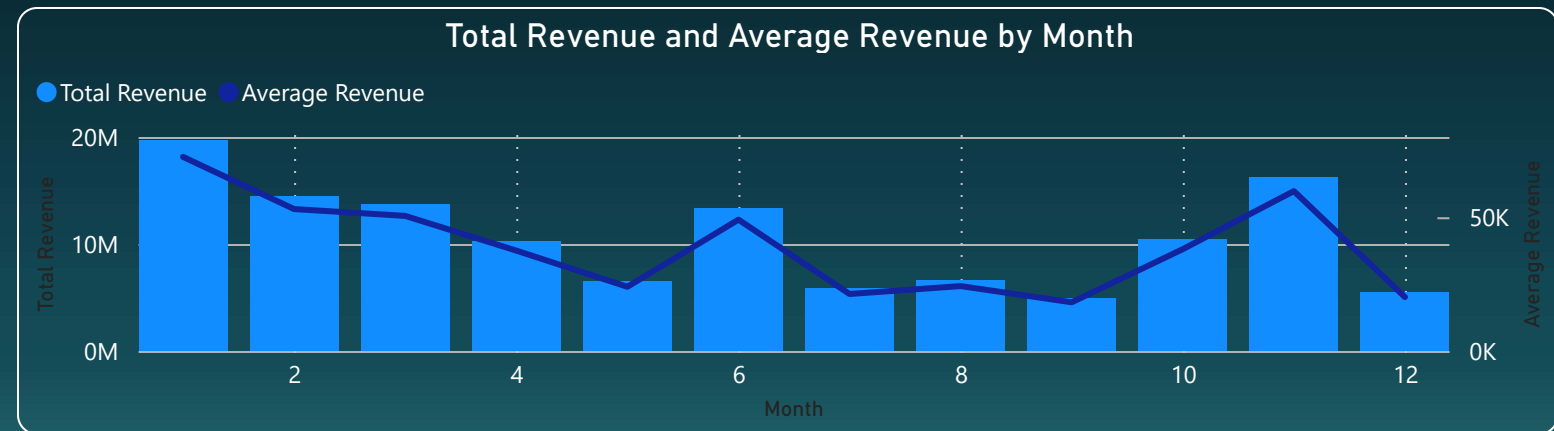
Store 1

Store 2

Store 3

Store 4

Store 5



Sales Reps	Total Transaction	Total Revenue
Dennis C.	192	86,49,46
Edson L.	192	34,53,30
Emma J.	192	22,00,99
George C.	192	61,47,84
Jansen B.	192	1,37,43,77
Jason W.	192	83,13,97
Louis N.	192	1,90,08,61
Michelle L.	192	33,84,74
Simon W.	192	31,12,13
Toshiro T.	192	39,19,57
Trevor P.	192	83,52,82
Winnie C.	192	56,32,00
Yui M.	192	32,06,64
Total	3264	12,74,14,05