

CREDIT CARD TRANSACTIONS REPORT

Q4

Q3

Q2

Q1

Week Start Date

All

F

M

Gold

Silver

Blue

Platinum

LOW

MED

HIGH

57M

Revenue

8M

Total Interest

46M

Amount

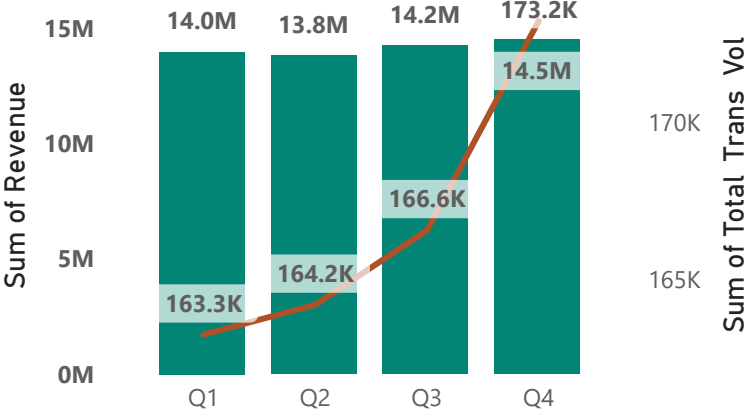
667K

Count

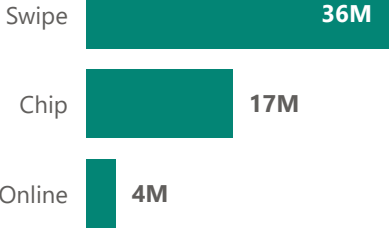
Card_Category	Sum of Revenue	Sum of Total_Trans_Amt	Sum of Interest_Earned
Blue	47188612	37840749	6614173
Silver	5659109	4647596	821923
Gold	2533682	2091362	384755
Platinum	1135608	953314	161629
Total	56517011	45533021	7982480

Revenue and Total_Trans_Vol by Qtr

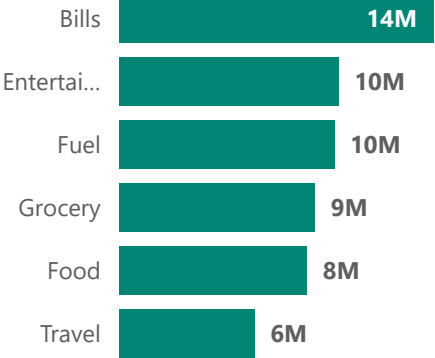
Sum of Revenue Sum of Total_Trans_Vol



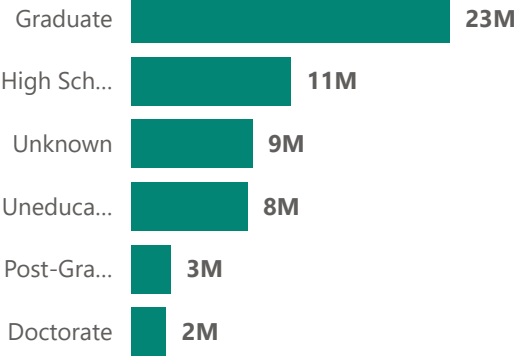
Revenue by Exp Type



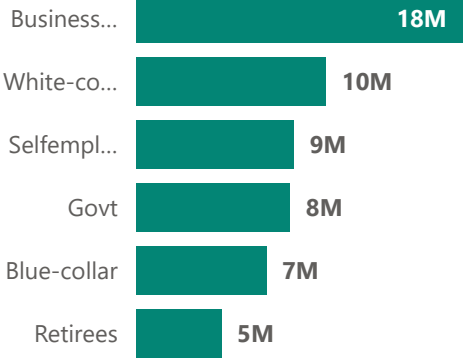
Revenue by Exp Type



Revenue by Exp Type



Revenue by Exp Type



Revenue by Exp Type

