

# **Manitoba Renal Technology Site Content - section 3**

---

## **Content Grouping and Labelling – section 3.1**

### Homepage

- Links to Main Areas (Home Patients, Facilities, Support Contact)
- Picture of equipment with mission statement

### Home Patients

- Equipment
  - pictures of each equipment
  - information, FAQ link and equipment manual link

### Facilities

- Equipment at each facility
  - information, FAQ link and equipment manual link

### Support Contact

- Technical support form
- Contact information

### Content Available on All Pages

- Privacy Policy
- Terms of Use
- Basic Contact information
- Manitoba Renal Technology Logo

## **Functional Requirements – section 3.2**

### Contact Support Form

The site user will be able to fill out a form to request more information on their equipment or the program.

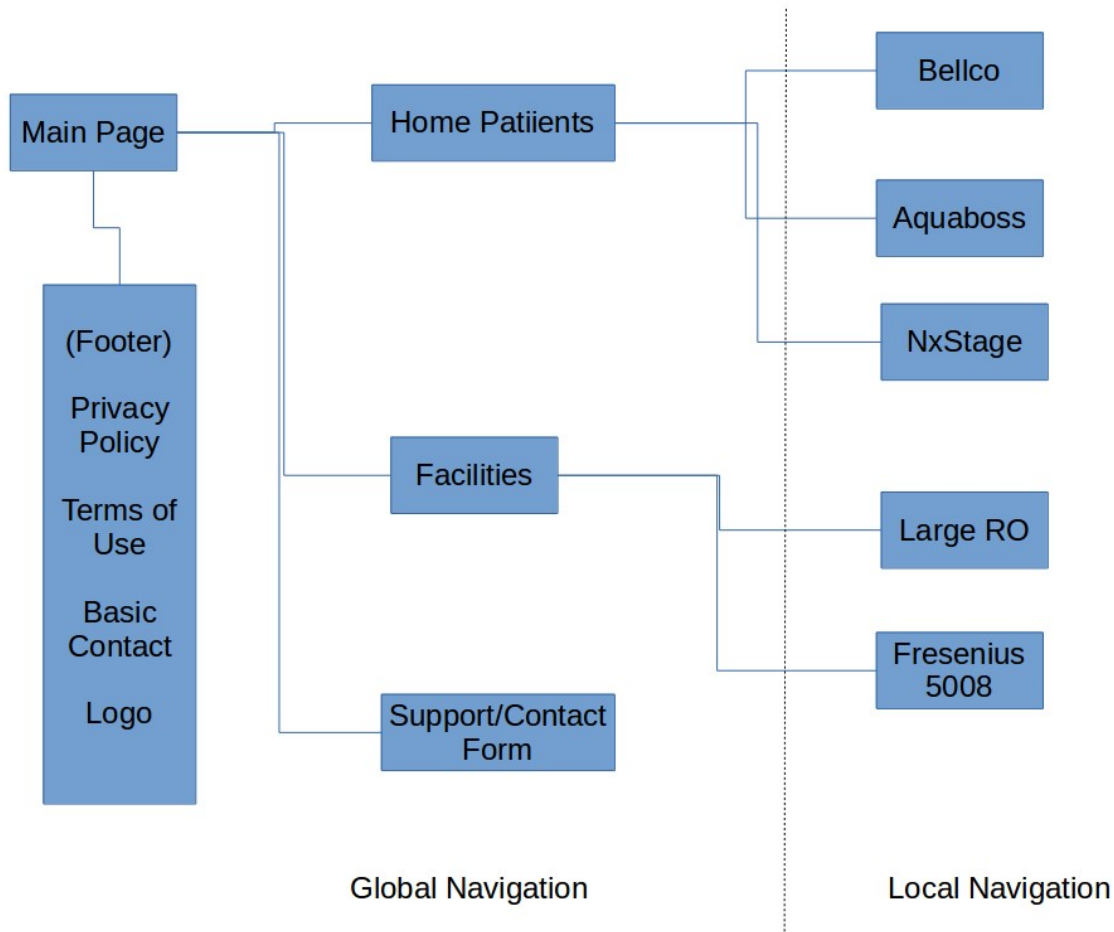
Time to develop, test and implement this feature: .5 days.

### Social Network Links

The site user will be able to add Manitoba Renal Technology to their Twitter and Facebook feeds

# Manitoba Renal Technology Site Structure - section 4

## Architectual Blueprint – section 4.1



## Global and Local Navigation Systems – section 4.2

Global navigation will consist of links to Home Patients, Facilities and the Support/Contact Form within the header. The header will be pinned to the top. Within the footer of the global navigation will be links as listed in the architectural blueprint. The footer will scroll from the bottom of the content.

Local navigation will consist of a pinned left side navigation bar that will change depending on the global navigation setting:

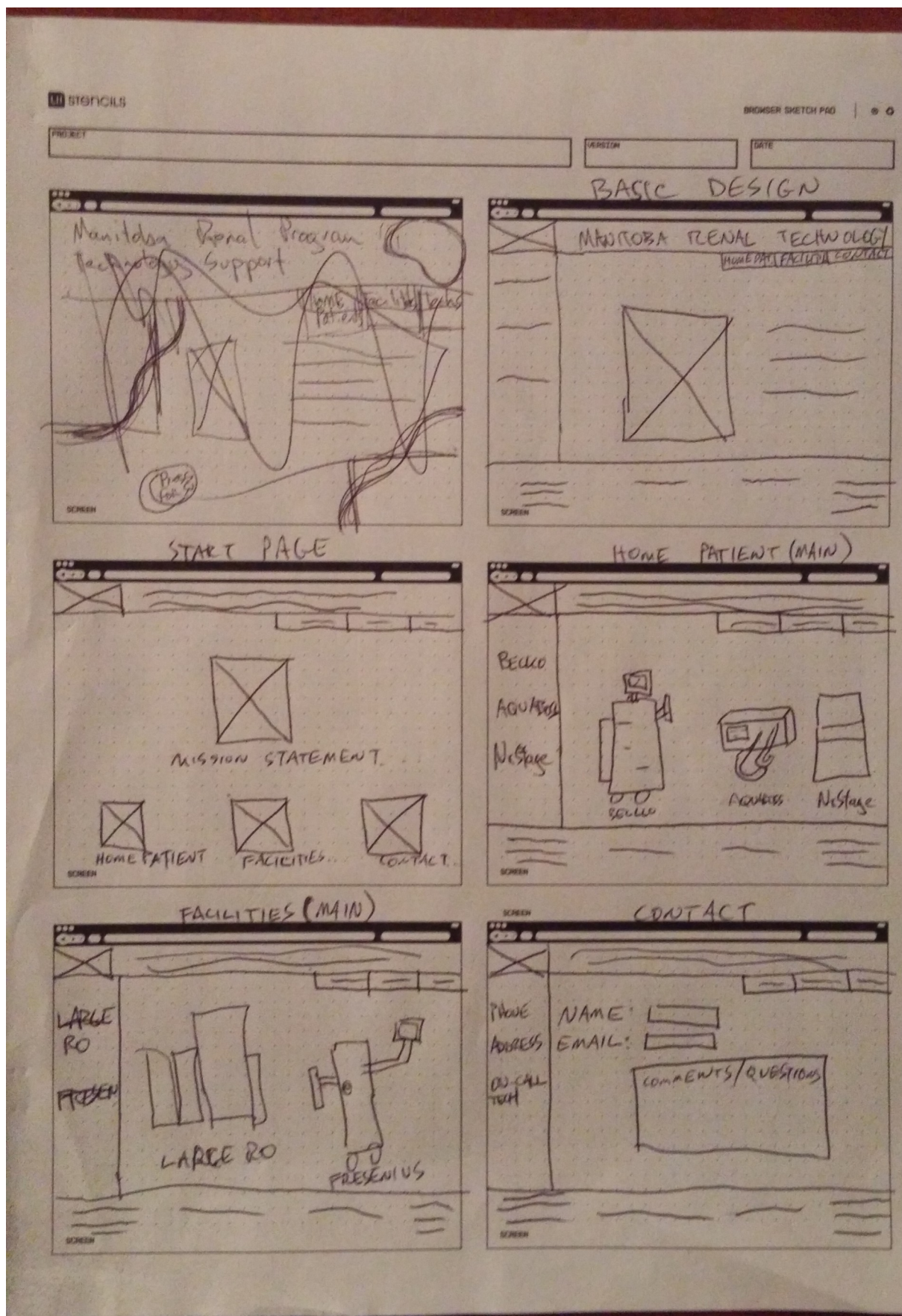
**Home Patients** – when this is selected the left menu will display equipment that home patient users may have installed at their location – Bellco, Aquaboss, NxStage. A standard equipment page consisting of a picture, an FAQ, and manual download link will be displayed upon clicking the items in the left menu.

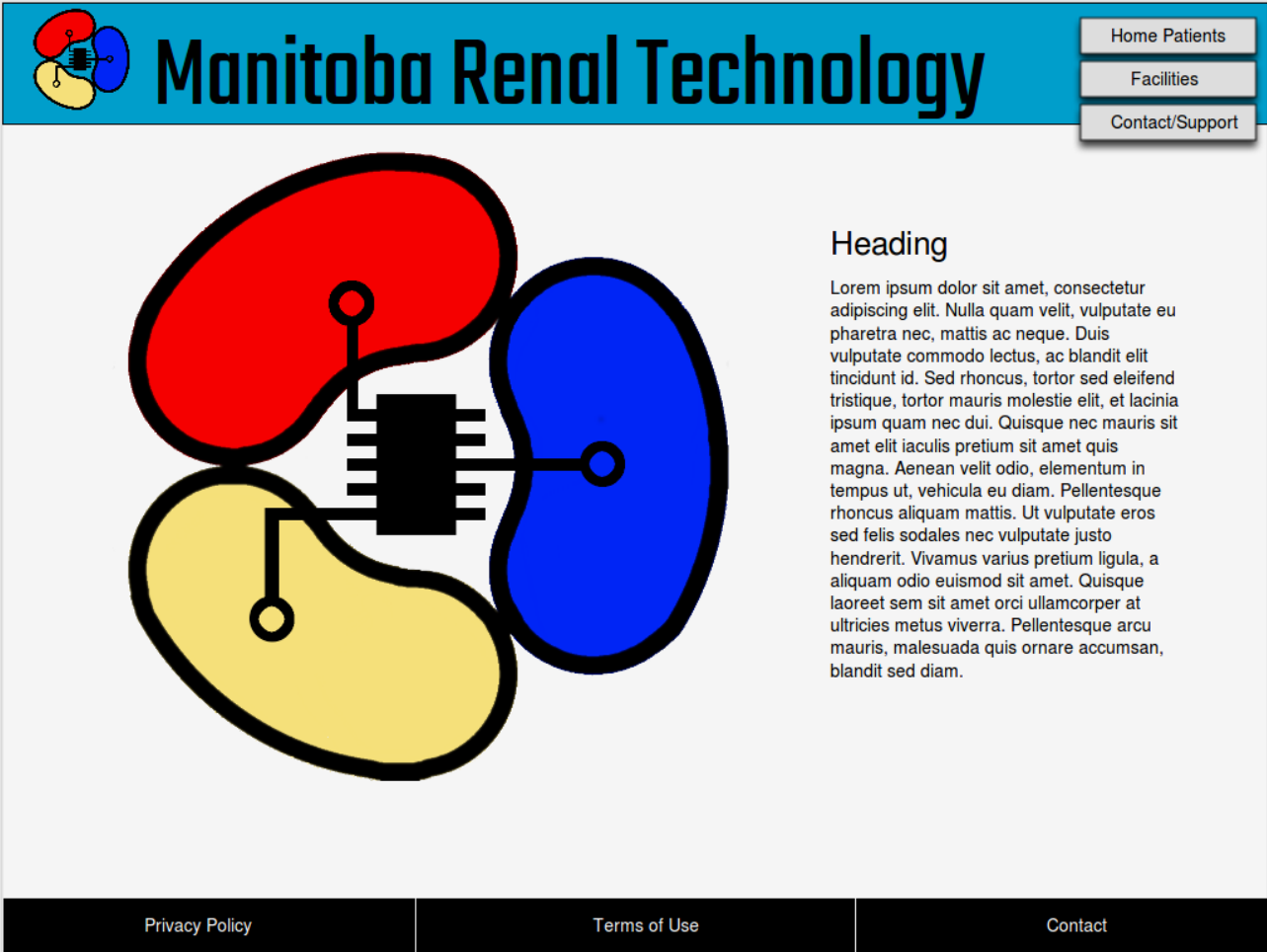
**Facilities** – when this is selected the left menu will display equipment that facilities mya have installed – Large RO, Fresenius 5008. A standard equipment page consisting of a picture, an FAQ, and the manual download link will be displayed upon clicking the items in the left menu.

**Support/Contact** – when this is selected detailed contact information will be displayed in the content area along with an online form that can be filled out for comments or questions.

# Manitoba Renal Technology Visual Design – section 5

## Layout Grids – section 5.1







[Bellco Formula](#)[Aquaboss](#)

## Home Hemodialysis



Lorem ipsum dolor sit amet, consectetur adipiscing elit. Nulla quam velit, vulputate eu pharetra nec, mattis ac neque. Duis vulputate commodo lectus, ac blandit elit tincidunt id. Sed rhoncus, tortor sed eleifend tristique, tortor mauris molestie elit, et lacinia ipsum quam nec dui. Quisque nec mauris sit amet elit iaculis pretium sit amet quis magna. Aenean velit odio, elementum in tempus ut, vehicula eu diam. Pellentesque rhoncus aliquam mattis. Ut vulputate eros sed felis sodales nec vulputate justo hendrerit. Vivamus varius pretium ligula, a aliquam odio euismod sit amet. Quisque laoreet sem sit amet orci ullamcorper at ultricies metus viverra. Pellentesque arcu mauris, malesuada quis ornare accumsan, blandit sed diam.

### Heading

Lorem ipsum dolor sit amet, consectetur adipiscing elit. Nulla quam velit, vulputate eu pharetra nec, mattis ac neque. Duis vulputate commodo lectus, ac blandit elit tincidunt id. Sed rhoncus, tortor sed eleifend tristique, tortor mauris molestie elit, et lacinia ipsum quam nec dui. Quisque nec mauris sit amet elit iaculis pretium sit amet quis magna. Aenean velit odio, elementum in tempus ut, vehicula eu diam.

### Heading

Lorem ipsum dolor sit amet, consectetur adipiscing elit. Nulla quam velit, vulputate eu pharetra nec, mattis

[Bellco Formula](#)[Aquaboss](#)

## Home Hemodialysis



### Bellco Formula

Lorem ipsum dolor sit amet, consectetur adipiscing elit. Nulla quam velit, vulputate eu pharetra nec, mattis ac neque. Duis vulputate commodo lectus, ac blandit elit tincidunt id. Sed rhoncus, tortor sed eleifend tristique, tortor mauris molestie elit, et lacinia ipsum quam nec dui. Quisque nec mauris sit amet elit iaculis pretium sit amet quis magna. Aenean velit odio, elementum in tempus ut, vehicula eu diam. Pellentesque

[Frequently Asked Questions](#)[Download User Manual](#)