

# ENTERTAINER DATA ANALYSIS

Prepared by – Manjeet Bilthare



# AGENDA

Introduction  
Given Tasks  
Data Preparation  
Dashboards  
Analysis





# INTRODUCTION

Normal life can be stressful, and people need to relax. Being entertained by others is a wonderful way to take some time out of life. It Can reduce stress and make life's issues easier to face. The media and entertainment industry consists of film, television, radio and print. These segments include movies, TC shows, radio shows, news, music, newspaper, magazines, and books. Entertainment industry is a group of sub-industries devoted to entertainment. Entertainment industry is used to describe the mass media companies that control the distribution and manufacture of mass media entertainment.



# GIVEN TASKS

- Write the process and data added to the current dataset. In addition, mention the theme on which you will be creating the dashboard.
- You can add your data as per your convenience.
- Do the data preparation part.
- Build the dashboards.
- Build a Storyline.



# DATA PREPARATION

- Data was provided into three parts in excel format which were Entertainer - Basic Info, Entertainer - Breakthrough Info and Entertainer - Last work Info.
- Basic Info includes name, gender and birth year of entertainer.
- Breakthrough Info includes year of breakthrough/#1 hit/award nomination, breakthrough name, year of first Oscar/Grammy/Emmy along with name of entertainers.
- Last work Info includes last major work (arguable), year of death (if they are) along with name of entertainers.
- As the data was in three different excel sheet, I combined them into one single sheet namely Entertainer Final sheet. As the data was not enough sufficient to do analysis, I added some external information like awards they won, nominees etc. through different online sources like IMDb.

Final data sheet after combining

Entertainer	Gender (traditional)	Birth Year	Year of Breakthrough/#1 Hit/Award Nomination	Breakthrough Name	Year of First Oscar/Grammy/Emmy	Year of Last Major Work (arguable)	Year of Death	Award Won from Breakthrough	Total
1	Adele	F	1988	2008	19	2009	2016	Grammy	
2	Angelina Jolie	F	1975	1999	Girl, Interrupted	1999	2016	Oscar	
3	Aretha Franklin	F	1942	1967	I Never Loved a Man (The Way I Love You)	1968	2014	No Award	
4	Bette Davis	F	1908	1934	Of Human Bondage	1935	1989	1989 No Award	
5	Betty White	F	1922	1952	Life with Elizabeth	1976	2016	Emmy	
6	Bing Crosby	M	1903	1931	Several Songs	1962	1974	1977 Grammy	
7	Bob Hope	M	1903	1938	The Big Broadcast of 1938	1940	1972	2003 No Award	
8	Carol Burnett	F	1933	1959	The Garry Moore Show	1962	2016	Emmy	
9	Carole Lombard	F	1908	1934	Twentieth Century		1942	1942 No Award	
10	Carrie Fisher	F	1956	1977	Star Wars		2016	2016 Other	
11	Cary Grant	M	1904	1933	She Done Him Wrong, I'm No Angel	1970	1966	1986 No Award	
12	Charlie Chaplin	M	1889	1915	The Tramp	1929	1967	1977 No Award	
13	Clara Bow	F	1905	1926	Mantrap		1933	1965 No Award	
14	Clark Gable	M	1901	1934	It Happened One Night	1934	1960	1960 Oscar	
15	David Letterman	M	1947	1982	Late Night with David Letterman	1981	2015	Emmy	
16	Debbie Reynolds	F	1932	1952	Singin' in the Rain		2006	2016 Other	
17	Denzel Washington	M	1954	1989	Glory	1989	2016	Oscar	
18	Dick Van Dyke	M	1925	1961	Bye Bye Birdie, The Dick Van Dyke Show	1964	2015	Emmy	
19	Donald Sutherland	M	1935	1967	The Dirty Dozen	1995	2016	No Award	
20	Dustin Hoffman	M	1937	1967	The Graduate	1980	2016	Other	
21	Ed Sullivan	M	1901	1948	Toast of the Town	1956	1973	1974 Other	
22	Eddie Murphy	M	1961	1980	Saturday Night Live	2001	2016	Emmy	
23	Elton John	M	1947	1972	Honky Chateau	1987	2016	No Award	
24	Elvis Presley	M	1935	1956	Heartbreak Hotel	1959	1977	1977 No Award	
25	Frank Sinatra	M	1915	1940	I'll Never Smile Again	1946	1980	1998 No Award	
26	Gene Hackman	M	1930	1967	Bonnie and Clyde	1971	2004	Other	
27	George Michael	M	1963	1984	Wake Me Up Before You Go-Go	1988	2004	2016 No Award	
28	Gregory Peck	M	1916	1944	The Keys of the Kingdom	1962	1991	2003 No Award	
29	Greta Garbo	F	1905	1930	Anna Christie	1954	1941	1990 Other	
30	Humphrey Bogart	M	1899	1936	The Petrified Forest	1951	1956	1957 No Award	
31	James Dean	M	1931	1953	East of Eden	1955	1955	1955 Other	
32	Jay Leno	M	1950	1992	The Tonight Show	1995	2014	Emmy	
33	Jennifer Aniston	F	1969	1994	Friends	2002	2016	Emmy	
34	Jerry Seinfeld	M	1954	1988	Seinfeld	1992	2016	Emmy	
35	Jimmy Page	M	1944	1969	Led Zeppelin 2	1999	2016	No Award	
36	Jimmy Stewart	M	1908	1938	You Can't Take It With You	1941	1980	1997 No Award	
37	Joan Crawford	F	1904	1928	Our Dancing Daughters	1946	1970	1977 No Award	


# DATA DESCRIPTION

- Entertainer - Name of the Entertainer
- Gender - Gender of the Entertainer
- Birth year - Birth Year of the Entertainer
- Year of Breakthrough/#1 hit/ Award Nomination
- Breakthrough Name - Name of the breakthrough (Movie/Tv show/ album).
- Year of first Oscar/Grammy/Emmy
- Year of last major work
- Year of death
- Award won from breakthrough
- Total Awards won
- Total Nominees
- Profession - Singer/Actor
- Oscar won - Total number of Oscars won
- Grammy Won - Total number of Grammy won
- Emmy Won - Total number of Emmy won
- Other awards = Total number of other awards apart from Oscar, Grammy, Emmy.

# TOOLS USED



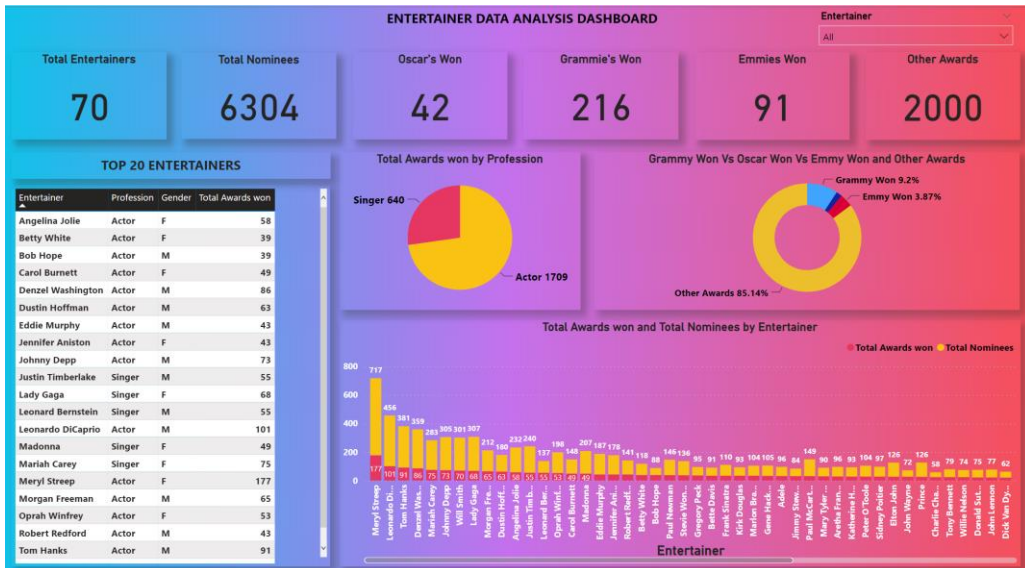
Used for Data Preparation, Data Pre - Processing.



Used for building visuals and dashboards.

# DASHBOARD 1

THEME - TOP 20 ENTERTAINERS WITH MOST AWARDS

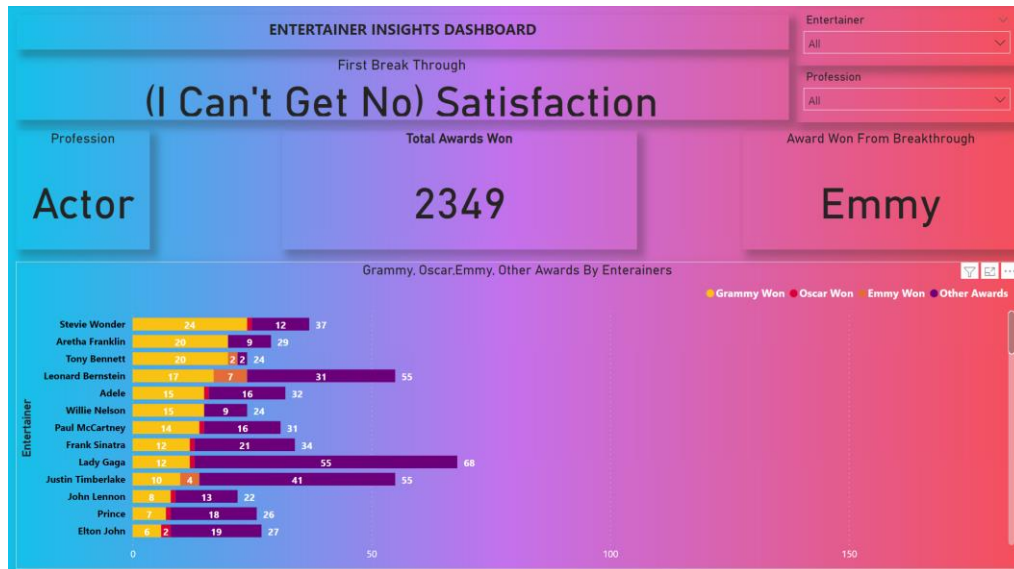


- Top 20 Entertainers and overall insights are shown in this Dashboard.
- This dashboard also comprises of other visual as well which will help us to understand the data better.
- The Table shows top 20 entertainers of all time. It shows the total number of awards they have won.
- The stacked Column chart shows the total number nominees for an artists and awards won by the artists. Yellow bar are total nominees and red bar are awards won.
- The pie chart shows the number of awards won by profession (Singers and Actors).
- The donut shows the distribution of the awards won in the form of percentages. Awards include are Grammy, Emmy, Oscars and other awards.



# DASHBOARD 2

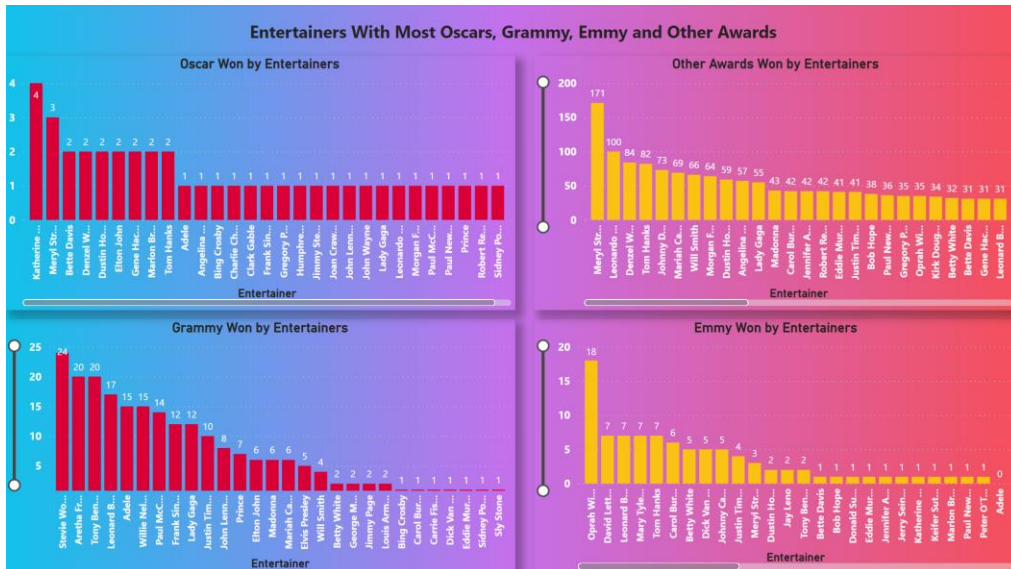
## THEME - INDIVIDUAL ENTERTAINER ANALYSIS



- This dashboard gives in-depth insights of an individual entertainers. You can select the Artist form the slicer and the all the information of that artist such his/her first breakthrough, Profession, Total Awards Won will be displayed and one can get in-depth insights of the entertainers.

# DASHBOARD 3

THEME - ENTERTAINERS WITH MOST OSCARS, GRAMMY, EMMY AND OTHER AWARDS.



- This final dashboard shows the Entertainers with the most Oscars, Grammy, Emmy and Other Awards.

# KEY ANALYSIS



**THANK YOU**