

Dashboard:-1

Summary of bank data

Total Loan Applications
38576

Total Funded Amount (Millions)
436

Total Payment Rcvd (Millions)
473

Average DTI
0.13

Average_intrest_Rate

Purpose	Average Intrest Rate
Car	0.11
Credit Card	0.12
Debt Consolidation	0.13
Educational	0.12
Home Improvement	0.11
House	0.12
Major Purchase	0.11
Medical	0.12
Moving	0.12
Other	0.12
Renewable_Energy	0.11
Small Business	0.13
Vacation	0.11
Wedding	0.12

Average_DTI_per_month

Month Name	Average of dti
April	0.13
August	0.13
December	0.14
February	0.13
January	0.13
July	0.13
June	0.13
March	0.13
May	0.13
November	0.13
October	0.13
September	0.13

GOOD LOAN VS BAD LOAN

Good Loan Application
33,243

Bad Loan Application
5,333

Good Loan Application %
86

Bad Loan Application %
14

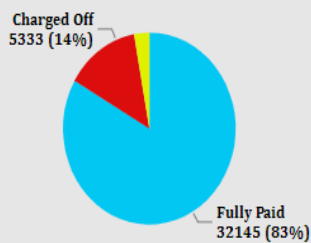
Total Payment Rcvd for Good Loan (Millions)
436

Total Payment Rcvd for Bad Loan (Millions)
37

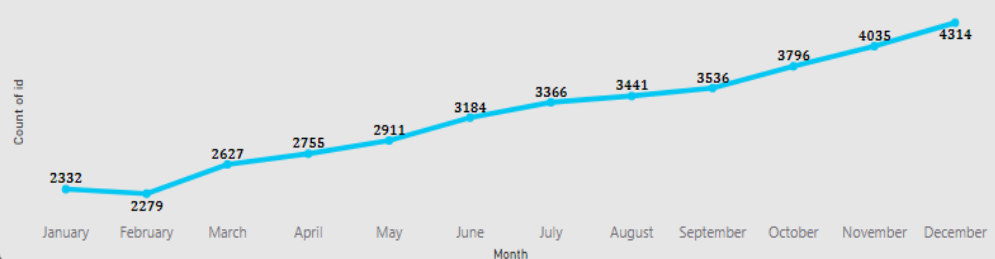
Dashboard:-2

Bank Data Analysis

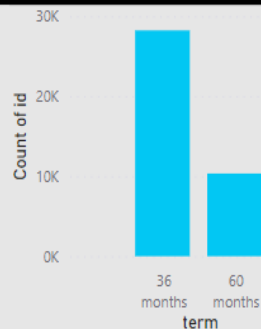
Loan Status Breakdown



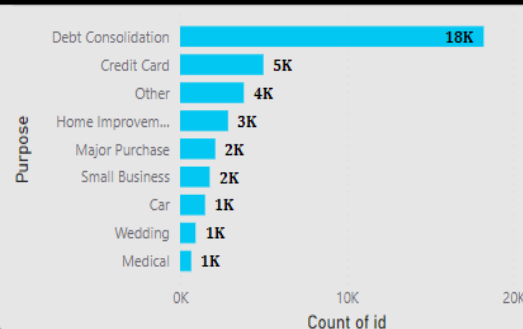
Monthly Analysis of Loan Issue date



Loan Term Analysis



Loan Pupose Breakdown



Count of id by home_ownership

