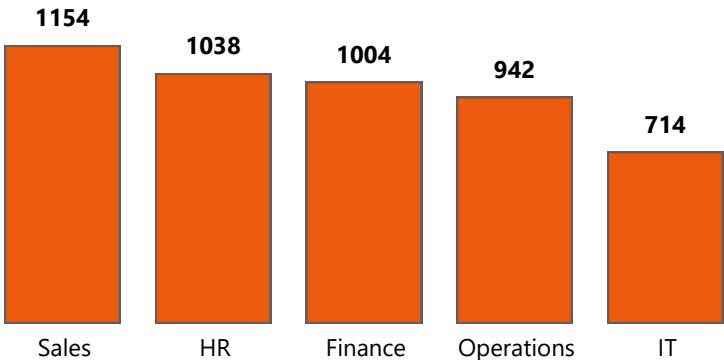




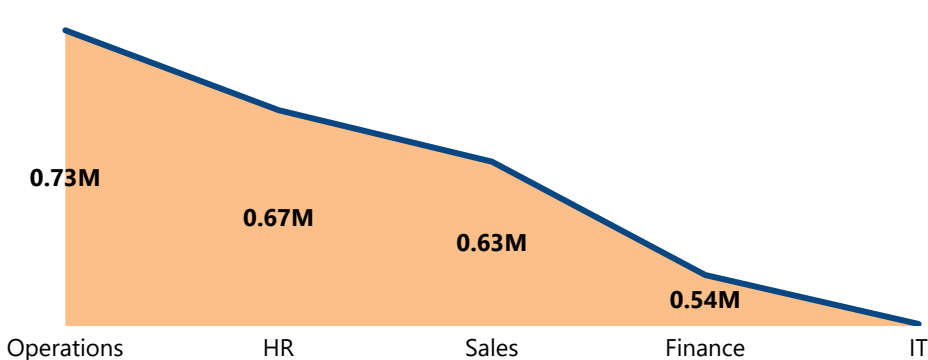
AI-POWERED PAYROLL

Total Employees	Active Employees	Total Payroll Cost	Invalid Overtime Pay	Missing Attendance %
200	178	61M	3M	14.40%

Total Hours by department



Invalid Overtime pay by department

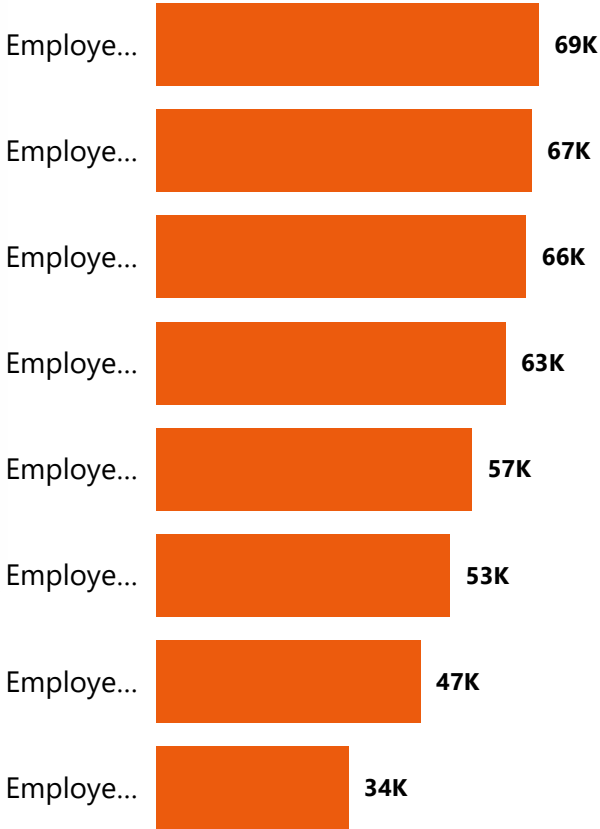


status

☐ Active

☐ Inactive

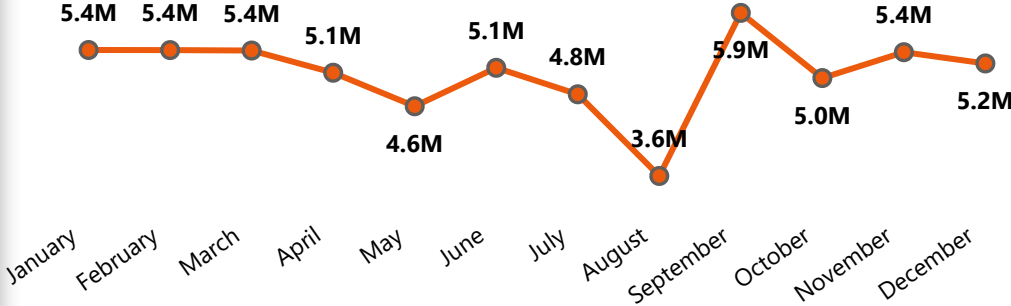
Sum of net_salary by employee_name



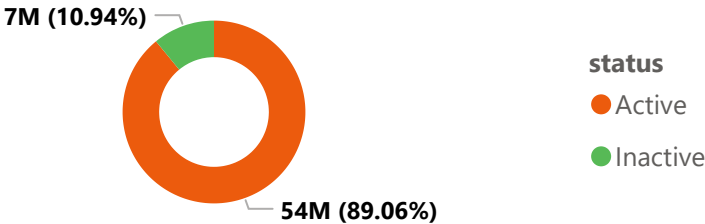
Avg Hours per Employee by department



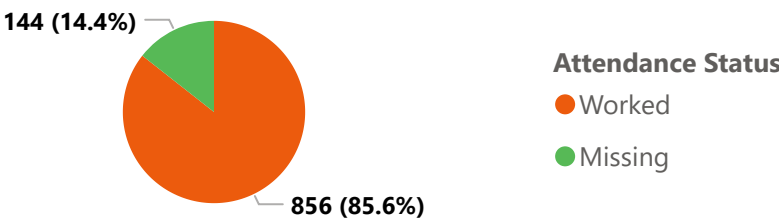
Total Payroll Cost by Month



Total Payroll Cost by status



Total Attendance Records by Attendance Status





Employee_id

Total Hours

Attendance Status

1	20	Worked
2	16	Worked
3	20	Worked
4	28	Worked
5	46	Worked
6	32	Worked
7	12	Worked
8	18	Worked
9	0	Worked
10	14	Worked
11	8	Worked
12	24	Worked
13	34	Worked
14	8	Worked
15	34	Worked
16	20	Worked
17	52	Worked
18	32	Worked
19	8	Worked
20	20	Worked
21	10	Worked
22	34	Worked
23	24	Worked
24	28	Worked
25	26	Worked
Total		4852

employee_id

Sum of net_salary

Total Hours

Sum of overtime_pay

Overtime Flag

51	354064	70	2000	Valid
94	337012	62	16000	Valid
199	98711	56	10000	Valid
175	245888	54	30000	Valid
17	457110	52	30000	Valid
32	430294	52	28000	Valid
43	299032	52	20000	Valid
68	349246	50	30000	Valid
5	292897	46	8000	Valid
97	240037	46	22000	Valid
117	98716	46	8000	Valid
158	323370	46	30000	Valid
182	317818	46	20000	Valid
82	365544	44	20000	Valid
119	269712	44	20000	Valid
139	260631	44	18000	Valid
168	222596	44	4000	Valid
35	134046	42	8000	Valid
56	316830	42	26000	Valid
62	597313	42	32000	Valid
81	440959	42	28000	Valid
167	301337	42	24000	Valid
33	337065	40	10000	Valid
63	596564	40	14000	Valid
89	611819	40	36000	Valid
Total	60752088	4852	3864000	Valid