

# Cucumber Report

17-Nov-2023, 5:05:00 pm

Start : Nov 17, 5:03:50.488 pm

End : Nov 17, 5:04:59.523 pm

Duration : 1 m 9.035 s

Features

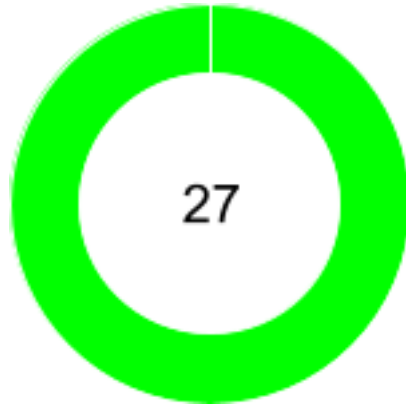
Scenarios

Steps

PASSED - 1  
FAILED - 0  
SKIPPED - 0

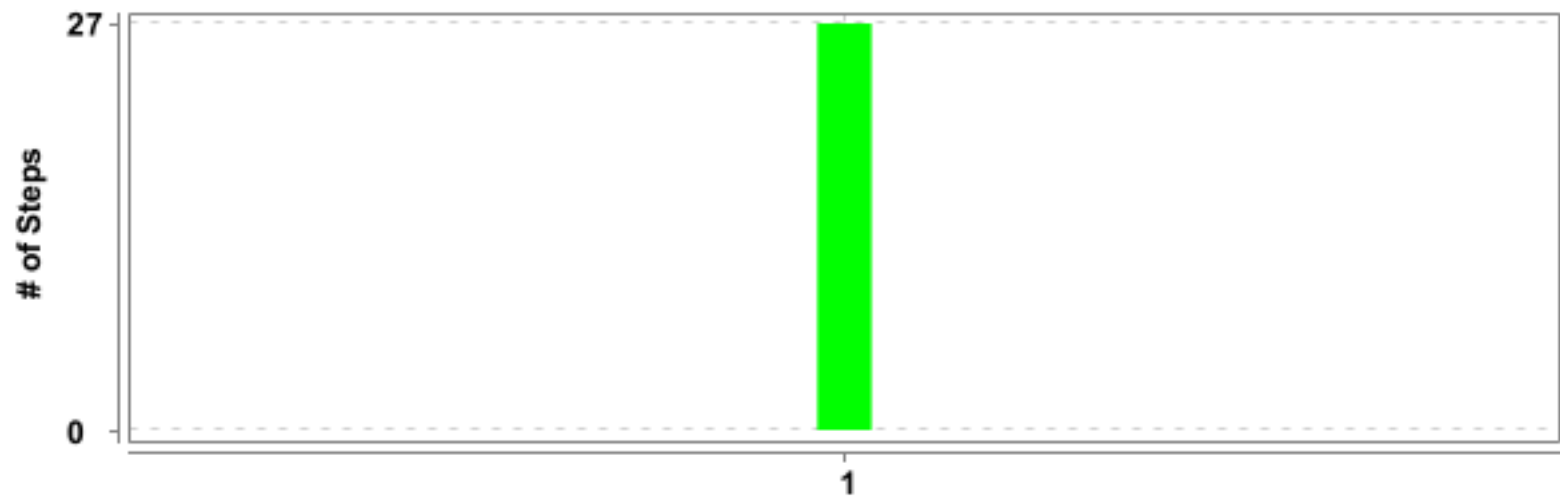
PASSED - 1  
FAILED - 0  
SKIPPED - 0

PASSED - 27  
FAILED - 0  
SKIPPED - 0







#	Feature Name	T	P	F	S	Duration
1	Daily Production validaton	1	1	0	0	1 m 9.035 s

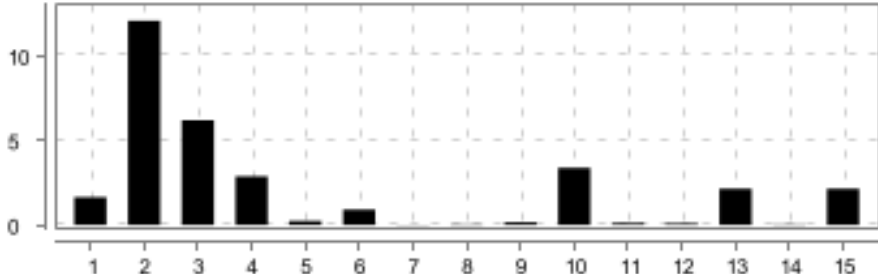



#	Feature Name	Scenario Name	T	P	F	S	Duration
1	Daily Production validaton	US Mutual Fund Details Page Validation	27	27	0	0	1 m 9.027 s

**(F)- Daily Production validation**

<b>PASSED</b>	<b>DURATION - 1 m 9.035 s</b>	Scenarios		Steps	
/ 5:03:50.488 pm // 5:04:59.523 pm /		Total - 1		Total - 27	
		Pass - 1		Pass - 27	
		Fail - 0		Fail - 0	
		Skip - 0		Skip - 0	

**(S)- US Mutual Fund Details Page Validation**

<div>PASSED</div> <div>DURATION - 1 m 9.027 s</div>			Steps	
/ 5:03:50.496 pm // 5:04:59.523 pm /			Total - 27	
Daily Production validaton			Pass - 27	
@Regression @FDpage			Fail - 0	
			Skip - 0	



#	Step / Hook Details	Status	Duration
1	Given Navigate to 'United States' site	PASSED	1.636 s
2	When I Click on Individual Investor	PASSED	12.067 s
3	And I click on Investment	PASSED	6.196 s
4	And I click on Products	PASSED	2.876 s
5	When I click on Mutual Funds	PASSED	0.236 s
6	And I get as of Date From FF page	PASSED	0.911 s
7	And I get NAV value of 'AB All Market Real Return Portfolio' FF page	PASSED	0.023 s
8	When I Validate As Of Date	PASSED	0.047 s
9	And I Click On given 'AB All Market Real Return Portfolio'	PASSED	0.157 s
10	And I Switch Window to 'AB All Market Real Return Portfolio'	PASSED	3.373 s
11	And I Validate As Of Date in FD Page	PASSED	0.127 s
12	And I Validate NAV Value	PASSED	0.107 s
13	And I Click On Overview	PASSED	2.147 s
14	Then I Verify Key Facts	PASSED	0.045 s
15	And I click on Pricing and Performance	PASSED	2.145 s

#	Step / Hook Details	Status	Duration
16	Then I Validate Daily Nav As Of Value	PASSED	0.063 s
17	And I Validate Hypothetical Growth	PASSED	1.509 s
18	And I validate NAV History Chart	PASSED	9.108 s
19	And I click On Yields and Distribution	PASSED	2.090 s
20	Then I Validate Distribution Table	PASSED	0.079 s
21	And I click on Holdings and Characteristics	PASSED	2.087 s
22	Then I Verify Holdings Table	PASSED	0.054 s
23	And I click on Literature Vehicle	PASSED	2.078 s
24	And I click on select all Literature checkbox	PASSED	0.093 s
25	Then I verify Document Selected PopUp	PASSED	0.623 s
26	And I click on select all Literature checkbox	PASSED	0.082 s
27	And I close current Browser	PASSED	0.077 s