

# Credit Card Customer Report

Revenue

55.3M

Transaction  
Amount

44.5M

Total Interest

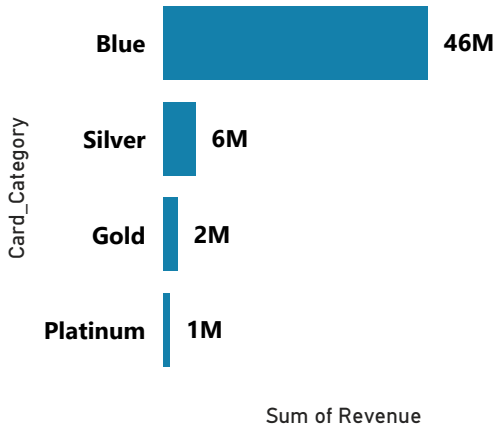
7.8M

Transactions  
Count

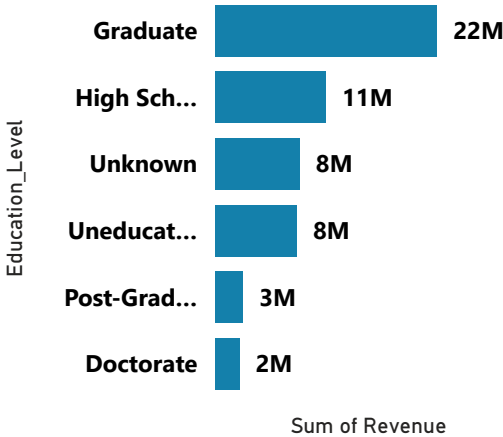
655.7K

Card_Category	Sum of Revenue	Sum of Total_Trans_Amt	Sum of Interest_Earned
Blue	4,61,39,397.74	36957875	64,95,887.74
Gold	24,54,072.16	2024078	3,73,784.16
Platinum	11,35,608.05	953314	1,61,629.05
Silver	55,86,332.28	4586746	8,12,081.28
Total	5,53,15,410.23	44522013	78,43,382.23

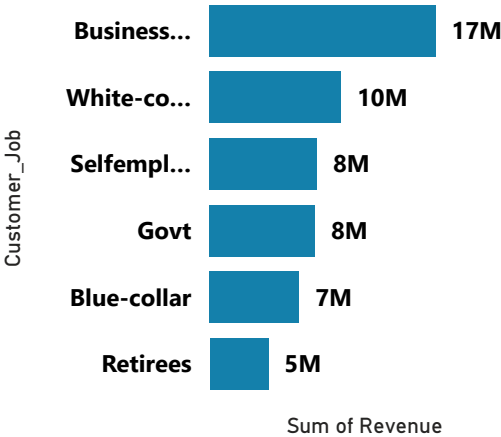
Revenue By Card Type



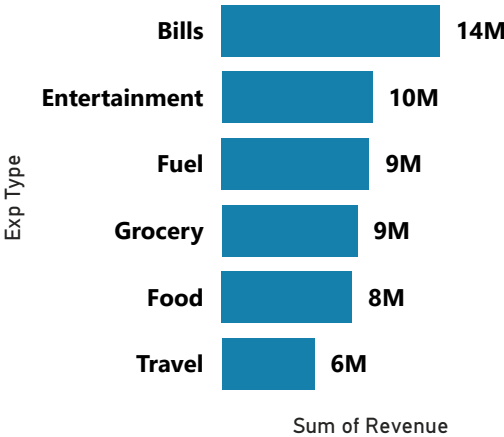
Revenue By Education



Revenue By Job

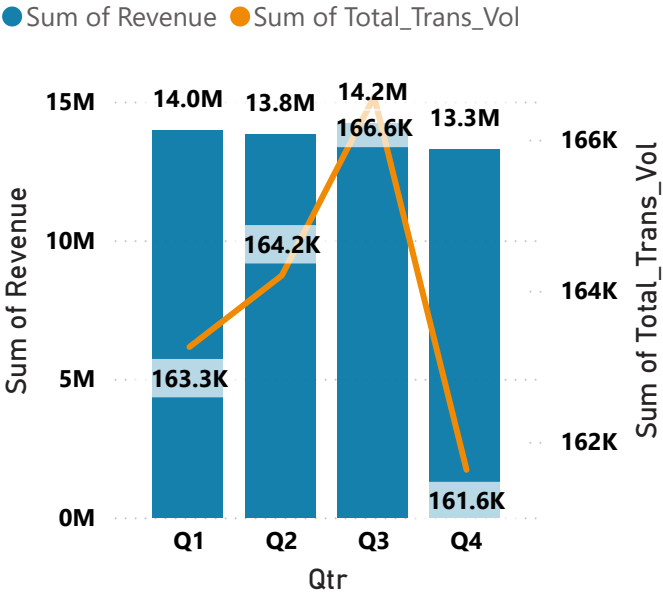


Revenue By Expenditure Type



Q4 Q3 Q2 Q1

QTR Revenue and Total Trans Count



Week\_Start\_Date

All

F

M

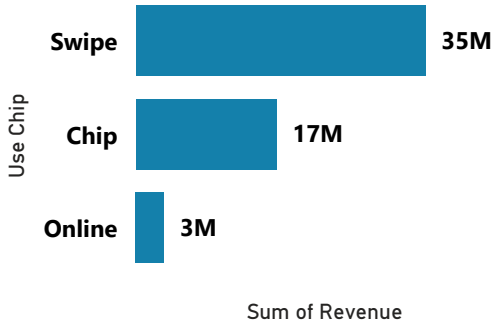
Silver

Blue

Gold

Platinum

Revenue By Use Chip



# Credit Card Transaction Report

Q4

Q3

Q2

Q1

Week\_Start\_Date

All

Revenue

55M

Total Interest

7.8M

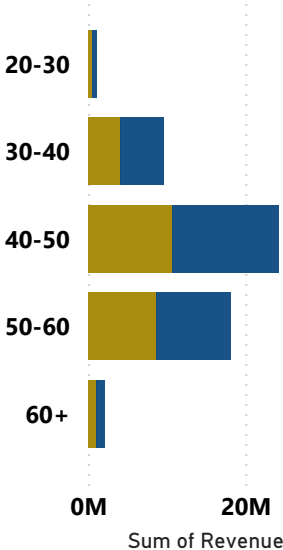
Total Income

575.9M

CSS

3.19

Revenue By Age Group



M

30.22M

F

25.0...

Swipe

Online

Chip

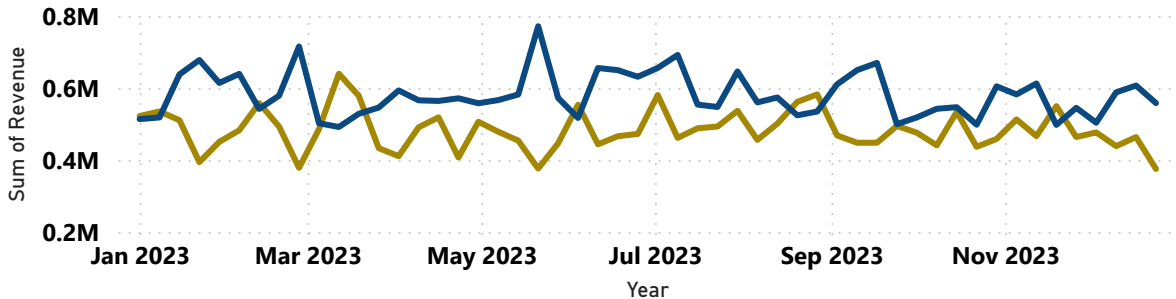
Silver

Blue

Gold

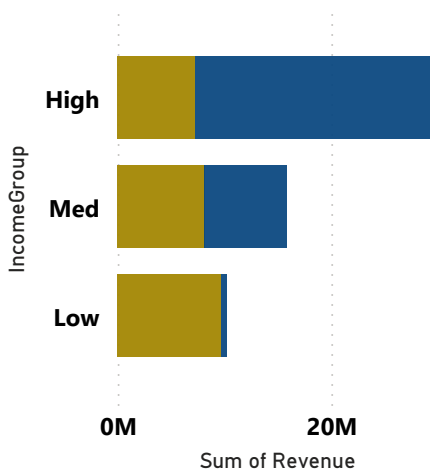
Platinum

Revenue By Week

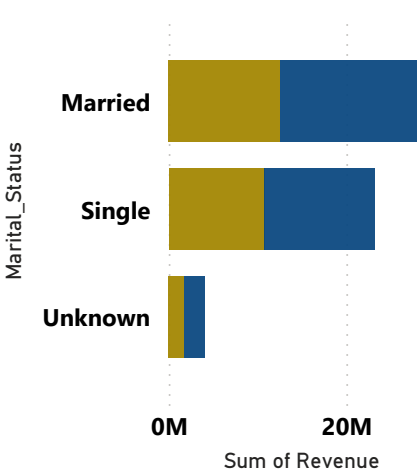


Customer_Job	Sum of Revenue	Sum of Income	Sum of Inter
Businessman	1,73,87,832.31	186959919	25,
White-collar	1,01,14,655.93	103930055	14,
Govt	81,11,701.37	88773989	11,
Selfemployed	82,61,757.81	75212288	11,
Total	5,53,15,410.23	575914439	78,4

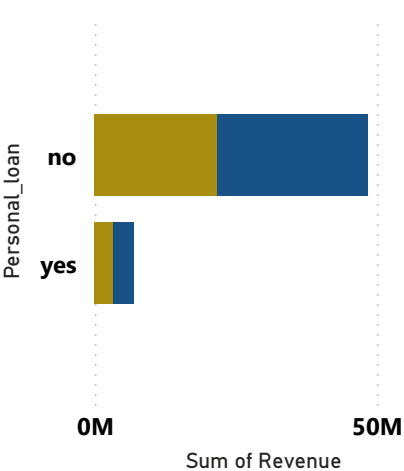
Revenue By Income Group



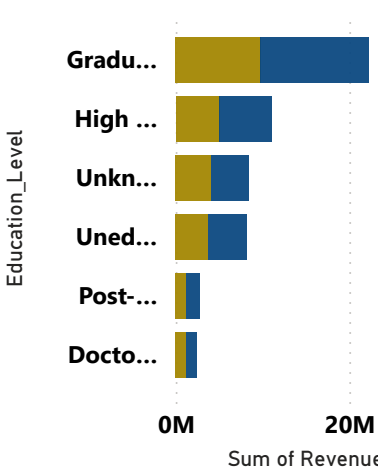
Revenue By Marital Status



Revenue By Loan



Revenue By Education



Top 5 States By Revenue

