

VISVESVARAYA TECHNOLOGICAL UNIVERSITY
BELAGAVI-590018, KARNATAKA



PROJECT REPORT ON

“_Water Tanker Management Services, Chowdeshwari Enterprises”

Submitted by

Chandan V N(1CR22IS038)

Manoj Kumar C(1CR22IS408)

Umesh T(1CR22IS414)

November 2023 – February 2024

Under the guidance of

Faculty Name

Assistant Professor

Department of Information Science and Engineering



DEPT. OF INFORMATION SCIENCE& ENGINEERING

#132, AECS LAYOUT, IT PARK ROAD, KUNDALAHALLI,

BENGALURU-560037



DEPT. OF INFORMATION SCIENCE & ENGINEERING

Certificate

This is to certify that the Technical Seminar Report entitled, “Water Tanker Management Services, Chowdeshwari Enterprises”, prepared by **Chandan V N, Manoj Kumar C, Umesh T** bearing USNs 1CR21IS038, 1CR22IS408, 1CR22IS414 a bonafide student of CMR Institute of Technology in partial fulfillment of the requirements for the award of **Bachelor of Engineering in Information Science and Engineering** of the Visvesvaraya Technological University, Belagavi -590018 during the academic year 2023-2024.

It is certified that all the corrections and suggestions indicated for Internal Assessment have been incorporated in the report deposited in the departmental library. The seminar report has been approved as it satisfies the academic requirements prescribed for the said degree.

Signature of Guide

Faculty Name
Assistant Professor
Dept. of ISE, CMRIT

Signature of HOD

Dr. Jagadishwari V
Associate Professor & HOD
Dept. of ISE, CMRIT

CONTENTS

CHAPTERS	Pg. No
Acknowledgement	i
Abstract	ii
List of figures	iii
1 Introduction	1
2 Technologies Used and Their Characteristics	2 3 4
3 Proposed System	5-6 7 7 8-9 10-11
4 Experimental Evaluations	12
5 Related Work	13
6 Conclusion	14
References	13

ACKNOWLEDGEMENT

The satisfaction and euphoria that accompany a successful completion of any task would be incomplete without the mention of people who made it possible, success is the epitome of hard work and perseverance, but steadfast of all is encouraging guidance.

So, with gratitude I acknowledge all those whose guidance and encouragement served as beacon of light and crowned our effort with success.

I would like to thank **Dr. Jagadishwari V**, Associate Professor and Head, Department of Information Science & Engineering who shared her opinion and experience through which I received the required information crucial for the project.

I consider it a privilege and honor to express my sincere gratitude to my guide, **Faculty Name, Assistant Professor**, Department of Information Science & Engineering, for her valuable guidance throughout the tenure of this project.

Finally, I would like to thank all my family members and friends whose encouragement and support was invaluable.

Group Members: **Chandan V N**
(1CR21IS038)

Manoj Kumar C
(1CR22IS408)

Umesh T
(1CR22IS414)

ABSTRACT

The Water Tanker Management Services project aims to transform the traditional management of water delivery through the development of a comprehensive web-based application using Django. This project addresses the inefficiencies and challenges inherent in manual processes such as scheduling conflicts, delays, and difficulty in managing tanker logistics. By leveraging automated scheduling and a centralized billing system, the application will significantly enhance resource management and improve customer satisfaction. The system will facilitate seamless communication between service providers and customers, ensuring transparency and reliability in operations. Through efficient scheduling and dispatch mechanisms, users will be able to plan deliveries effectively, reducing delays and improving overall service efficiency. The project's ultimate goal is to provide an all-encompassing solution that streamlines operations, reduces resource wastage, and supports scalable growth for water tanker service providers.

List of Fgures

4.1	System Architecture diagram13
5.1	Admin cart.html16
5.2	Views.py cart16
5.3	Admin dashboard.html17
5.4	Views.py/ecommm17
5.5	Home Page18
5.6	Customer Home page18
5.7	Admin product19
5.8	Payment details19

Chapter 1

INTRODUCTION

Water tanker management services typically involve the efficient scheduling, tracking, and management of water tanker deliveries to various locations such as residential areas, construction sites, or industrial facilities. Using Django, a high-level Python web framework, is a practical choice for developing such a system due to its robustness, scalability, and ease of integration with other technologies. Effective management of water tanker services is crucial for ensuring reliable and efficient delivery of water to households, industries, and communities. With the increasing demand for water supply, manual management of water tankers can lead to inefficiencies, delays, and wasted resources. To address these challenges, a web-based water tanker management system can be developed using Django, a robust Python framework. This system can streamline operations, enhance customer satisfaction, and reduce costs. By leveraging Django's capabilities, water tanker management services can be optimized, ensuring timely and efficient delivery of this precious resource."

Chapter 2

TECHNOLOGIES USED AND THEIR CHARACTERISTICS

1. Django (Web Framework)

- **Description:** A high-level Python web framework that encourages rapid development and clean, pragmatic design.
- **Characteristics:**
 - **ORM (Object-Relational Mapping):** Simplifies database interactions by allowing developers to define models in Python code, which are then translated to database schemas.
 - **MVT (Model-View-Template):** Separates business logic, user interface, and data models for clean and maintainable code.
 - **Built-in Admin Interface:** Provides a ready-to-use, customizable admin interface for managing application data.
 - **Security:** Comes with built-in protection against common security threats like SQL injection, cross-site scripting (XSS), and cross-site request forgery (CSRF).
 - **Scalability:** Can be scaled horizontally and supports caching, load balancing, and database replication.

2. Python (Programming Language)

- **Description:** A high-level, interpreted programming language known for its readability and versatility.
- **Characteristics:**
 - **Readability and Simplicity:** Python's syntax is clear and easy to learn, which enhances productivity.
 - **Extensive Libraries and Frameworks:** Rich ecosystem with libraries for web development, data analysis, machine learning, and more.
 - **Cross-Platform:** Runs on various operating systems such as Windows, macOS, and Linux.
 - **Community Support:** Large community with abundant resources, tutorials, and third-party packages.

3. SQLite (Database)

- **Description:** A self-contained, serverless, zero-configuration, transactional SQL database engine.
- **Characteristics:**
 - **Lightweight:** Suitable for development, testing, and small to medium-sized applications.
 - **Serverless:** Runs directly from disk files, eliminating the need for a separate database server.
 - **Zero Configuration:** Easy to set up with minimal configuration required.

- **ACID Compliance:** Ensures reliability with support for Atomicity, Consistency, Isolation, and Durability.
- **File-Based Storage:** Stores entire database in a single file, which simplifies backup and migration.

4. HTML, CSS, JavaScript (Frontend Technologies)

- **HTML:** Markup language for structuring web content.
- **CSS:** Stylesheet language used to describe the presentation of a document written in HTML.
- **JavaScript:** High-level, dynamic scripting language for creating interactive web applications.
- **Characteristics:**
 - **HTML:** Defines the structure and layout of web pages.
 - **CSS:** Controls the visual presentation and layout of web pages, making them responsive and visually appealing.
 - **JavaScript:** Adds interactivity, handles client-side logic, and enhances user experience with dynamic content.

5. Bootstrap (CSS Framework)

- **Description:** A front-end framework for developing responsive and mobile-first websites.
- **Characteristics:**
 - **Responsive Design:** Uses a grid system to create flexible and responsive layouts.
 - **Pre-designed Components:** Offers a collection of pre-styled components like buttons, forms, navbars, and modals.
 - **Customizable:** Allows customization with variables and themes.
 - **Cross-Browser Compatibility:** Ensures consistent appearance across different browsers and devices.

6. Git (Version Control System)

- **Description:** A distributed version control system for tracking changes in source code during software development.
- **Characteristics:**
 - **Branching and Merging:** Facilitates parallel development and feature isolation.
 - **Distributed Nature:** Allows multiple developers to work simultaneously and manage their own repositories.
 - **Commit History:** Keeps a record of changes with commit messages, making it easy to track and revert changes.

- **Collaboration:** Supports collaboration through platforms like GitHub, GitLab, and Bitbucket.

Additional Tools and Technologies

- **Django Admin Interface:** Provides a built-in admin interface for managing models and data.
- **Django Templates:** Template engine for dynamically generating HTML content.
- **Form Handling:** Built-in support for creating and processing forms.
- **Django Signals:** Allows decoupling of components by providing a way to send notifications when certain actions occur.

Example Use Case: Water Tanker Management System

Features:

- **Tanker Management:** Manage tanker details, availability, and scheduling.
- **Customer Management:** Handle customer information and booking requests.
- **Order Management:** Track and manage orders, delivery status, and payments.
- **Reporting:** Generate reports on tanker usage, orders, and financials.

Chapter 3

Literature Survey

Discuss Existing Systems

1. Manual Booking Systems

- **Overview:** Traditionally, water tanker bookings are managed manually via phone calls or in-person visits to booking offices.
- **Limitations:** This system is prone to errors, delays, and miscommunication. It also lacks real-time tracking and efficient management.

2. Basic Digital Booking Systems

- **Overview:** Some areas have adopted basic digital systems, such as booking through websites or mobile apps.
- **Features:** These systems usually include booking forms, customer information databases, and basic scheduling tools.
- **Limitations:** They often lack features like real-time tracking, dynamic scheduling, route optimization, and automated notifications.

3. Advanced Water Delivery Platforms

- **Overview:** Advanced platforms integrate various functionalities to streamline the water delivery process.
- **Features:** These may include real-time GPS tracking, automated scheduling, customer notifications, payment gateways, and feedback systems.
- **Limitations:** Such systems can be expensive and complex to implement, requiring substantial investment in technology and training.

Chapter 4

PROPOSED SYSTEM

The proposed system aims to address the limitations of existing systems by leveraging the Django framework to create a comprehensive, user-friendly, and efficient water tanker management platform.

New Features in the Proposed System

1. Real-Time GPS Tracking

- **Explanation:** The system integrates GPS tracking to monitor the location of water tankers in real-time. This allows customers and managers to track deliveries and optimize routes.

2. Automated Scheduling

- **Explanation:** The system includes an automated scheduling feature that allocates tankers based on factors like demand, tanker availability, and delivery locations. This ensures timely and efficient service.

3. Dynamic Route Optimization

- **Explanation:** Using algorithms, the system optimizes delivery routes to minimize travel time and fuel consumption, leading to cost savings and quicker deliveries.

4. Customer Notifications

- **Explanation:** Customers receive real-time updates via SMS or email about their booking status, expected delivery time, and any changes in the schedule.

5. Online Payment Integration

- **Explanation:** The system supports multiple payment gateways, allowing customers to pay for services online securely and conveniently.

6. Feedback and Ratings

- **Explanation:** After each delivery, customers can provide feedback and rate the service. This helps maintain high service standards and identify areas for improvement.

7. Admin Dashboard

- **Explanation:** A comprehensive dashboard for administrators to monitor operations, track tankers, manage bookings, and generate reports.

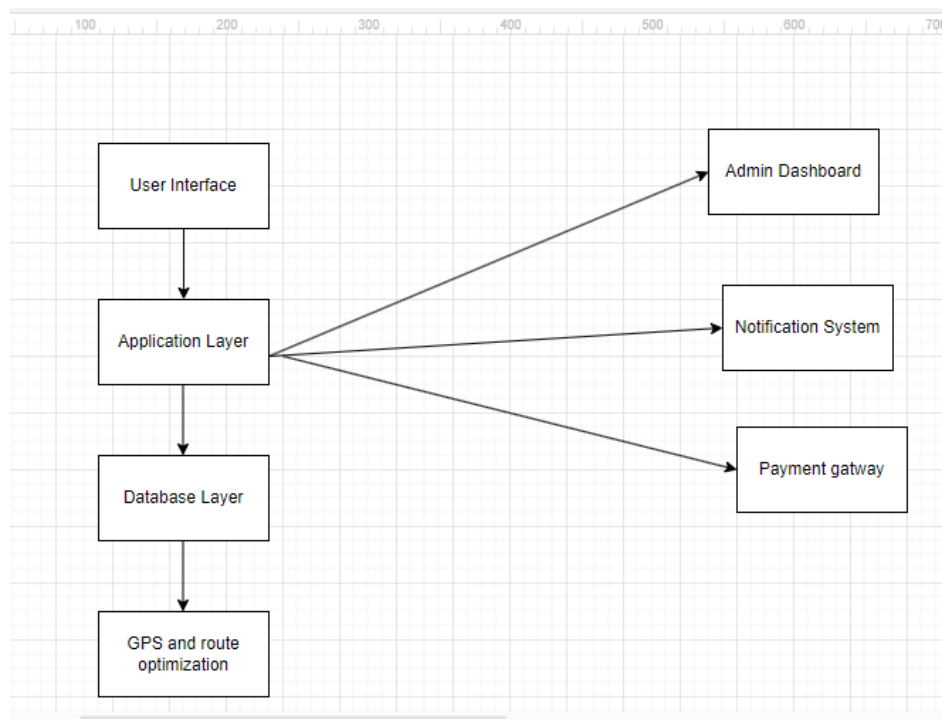


Fig 4.1 System architecture

System Architecture Diagram

- **User Interface**
 - Web application and mobile app for booking tankers, tracking deliveries, and making payments.
- **Application Layer**
 - Uses the Django framework to handle business logic, user authentication, and data processing.
- **Database Layer**
 - PostgreSQL or MySQL database to store user data, booking details, tanker information, GPS data, and payment records.
- **GPS and Route Optimization**
 - Integrates GPS modules and route optimization algorithms to track tanker locations and optimize delivery routes.
- **Notification System**
 - Uses SMS gateways and email servers to send booking confirmations, delivery updates, and other notifications to customers.
- **Payment Gateway**
 - Integrates with payment service providers like Stripe and PayPal to facilitate secure online transactions.

- **Admin Dashboard**

- Provides a web interface for administrators to monitor operations, track tankers, manage bookings, and generate reports.

1. Model-View-Template (MVT) Architecture

- **Model:**

- Defines the data structure and relationships using Django's ORM.
- Includes models like `Tanker`, `Customer`, and `Order`.

- **View:**

- Handles the logic for processing requests and returning responses.
- Includes views for listing tankers, managing orders, and user authentication.

- **Template:**

- Manages the presentation layer.
- Includes HTML templates for displaying data and forms, styled with CSS and enhanced with JavaScript.

2. Database Design

- **Database Engine:** SQLite (for simplicity and ease of setup)

- **Tables:**

- **Tanker:** Stores information about tankers (e.g., name, capacity, availability).
- **Customer:** Stores customer details (e.g., name, address, contact information).
- **Order:** Stores order details (e.g., customer, tanker, order date, delivery date, status).

3. User Interface

- **Admin Interface:**

- Django's built-in admin interface for managing tankers, customers, and orders.

- **User Interface:**

- Frontend for customers to place orders, view tanker details, and manage their profiles.
- Responsive design using Bootstrap for accessibility on various devices.

4. Technology Stack

- **Backend:**

- **Django:** Web framework for building the application.
- **Python:** Programming language for application logic.

- **SQLite:** Lightweight database engine for storing data.
- **Frontend:**
- **HTML/CSS/JavaScript:** For structuring and styling web pages.
- **Bootstrap:** CSS framework for responsive design and pre-designed components.
- **Version Control:**
- **Git:** For tracking changes in the source code and collaboration.

5. Deployment and Maintenance

- **Deployment:**
- The application can be deployed on a web server using a WSGI server like Gunicorn and served behind a web server like Nginx.
- Optionally, Docker can be used to containerize the application for consistent deployment.
- **Maintenance:**
- Regular updates and patches to Django and other dependencies.
- Backup and recovery procedures for the SQLite database.
- Monitoring and logging for performance and error tracking.

6. Security Considerations

- **Authentication and Authorization:**
- Secure user authentication using Django's built-in authentication system.
- Implement role-based access control for different types of users.
- **Data Protection:**
- Use HTTPS to encrypt data transmitted between the server and clients.
- Regularly update and patch the application to address security vulnerabilities.
- **Input Validation:**
- Validate and sanitize user inputs to prevent injection attacks and data corruption.

EXPERIMENTAL EVALUATIONS

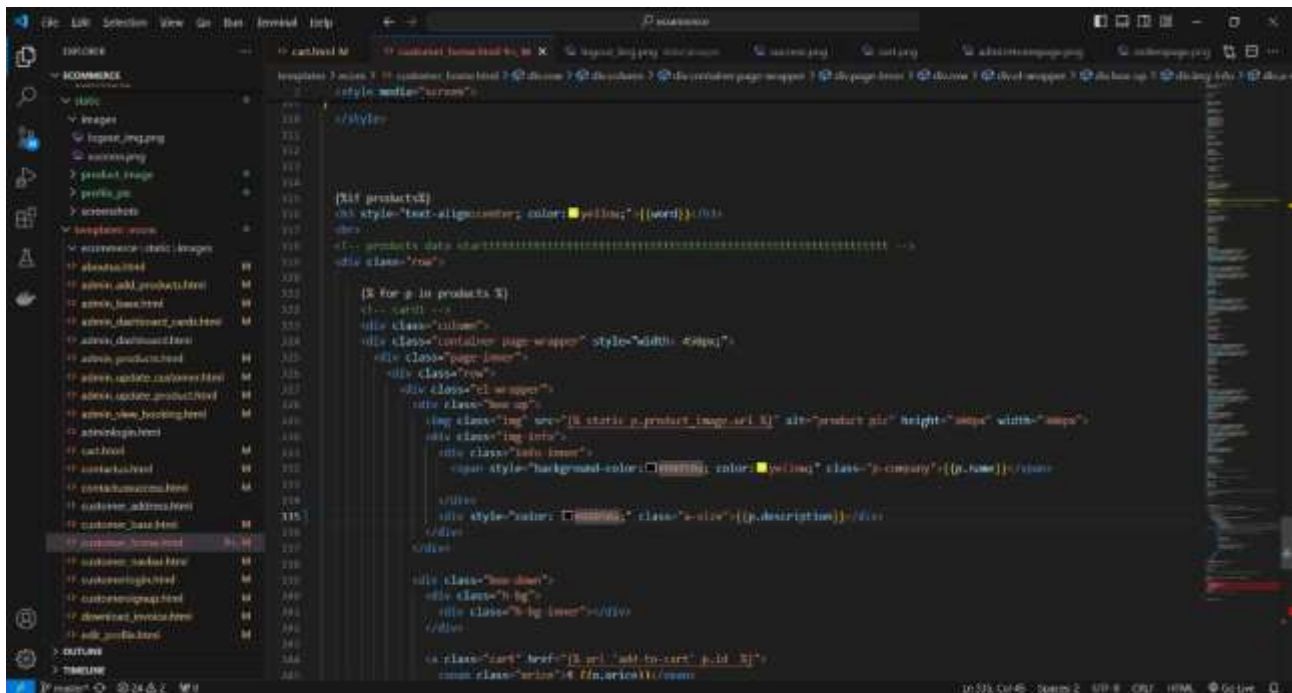
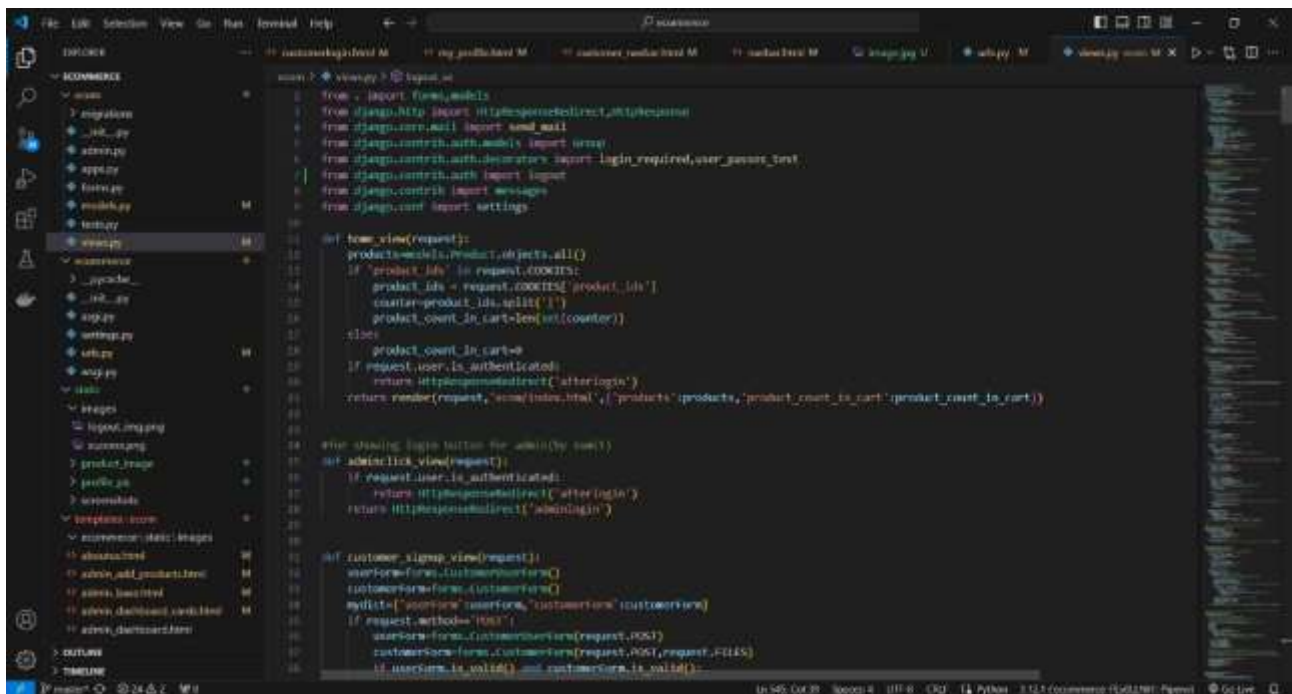


Fig 5.1Add cart.html



Fig

5.2 Views.py/cart

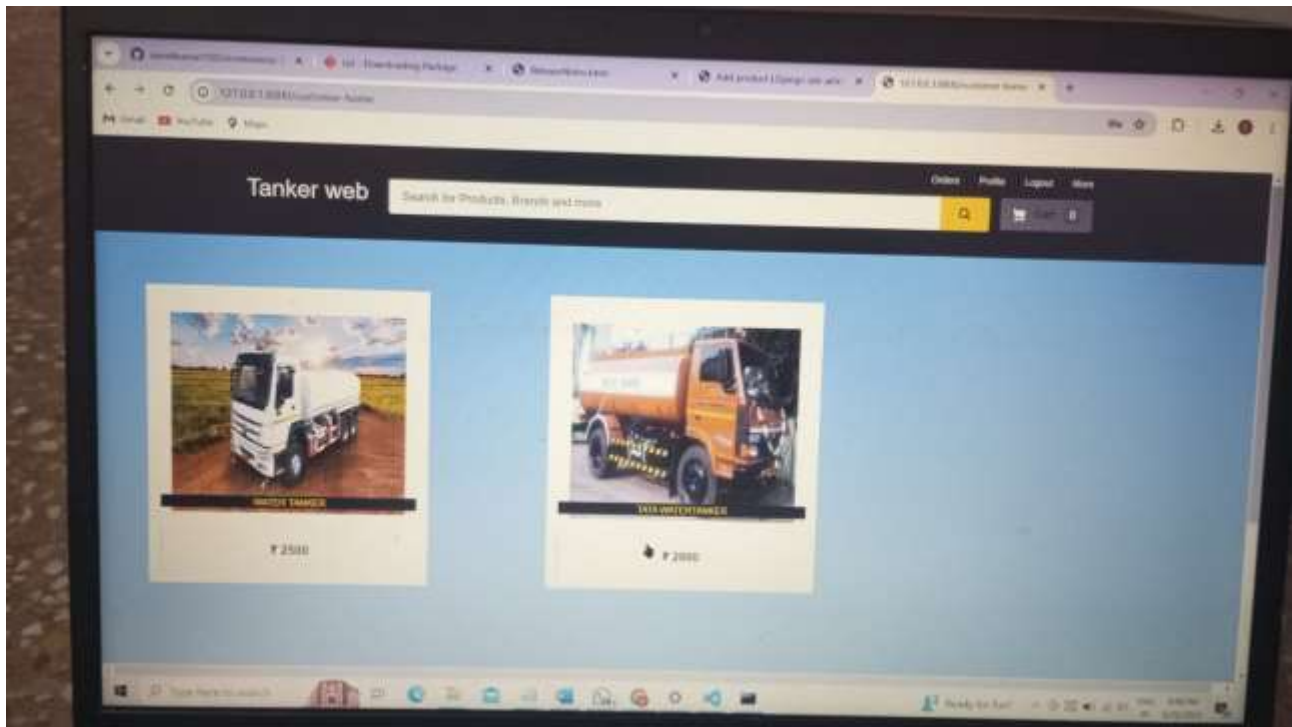


Fig 5.4 Home Page

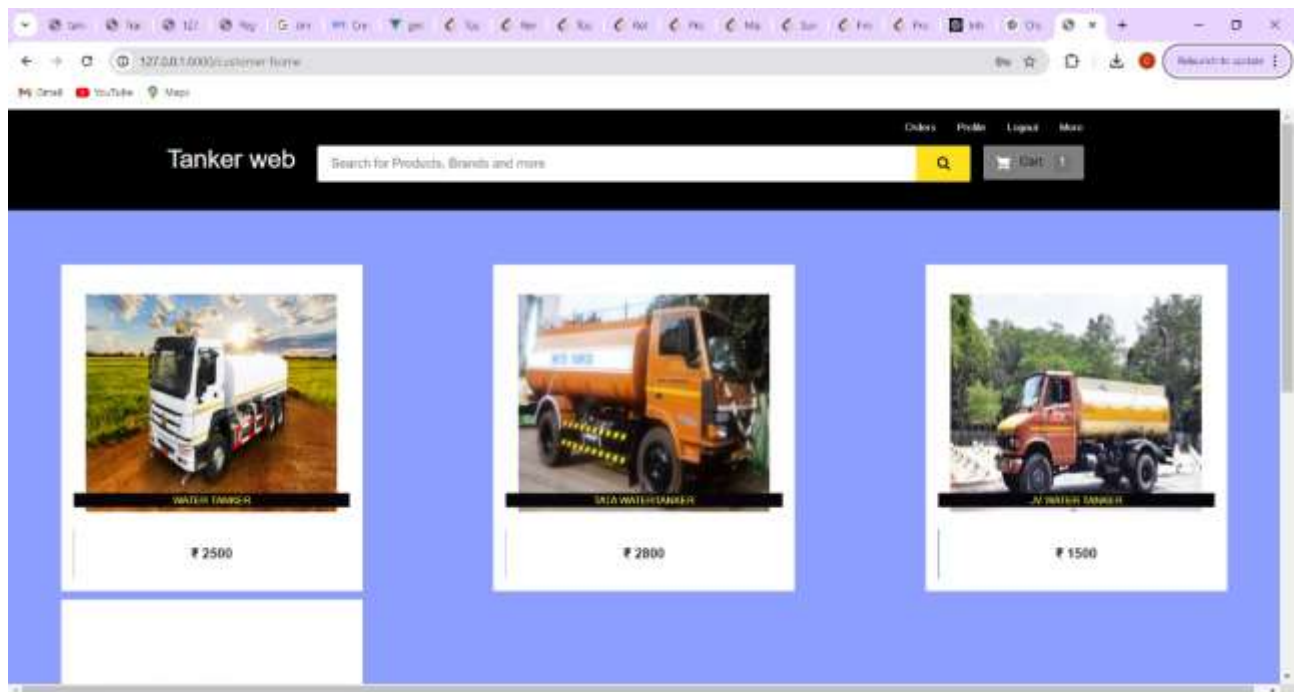


Fig 5.5 Customer Home

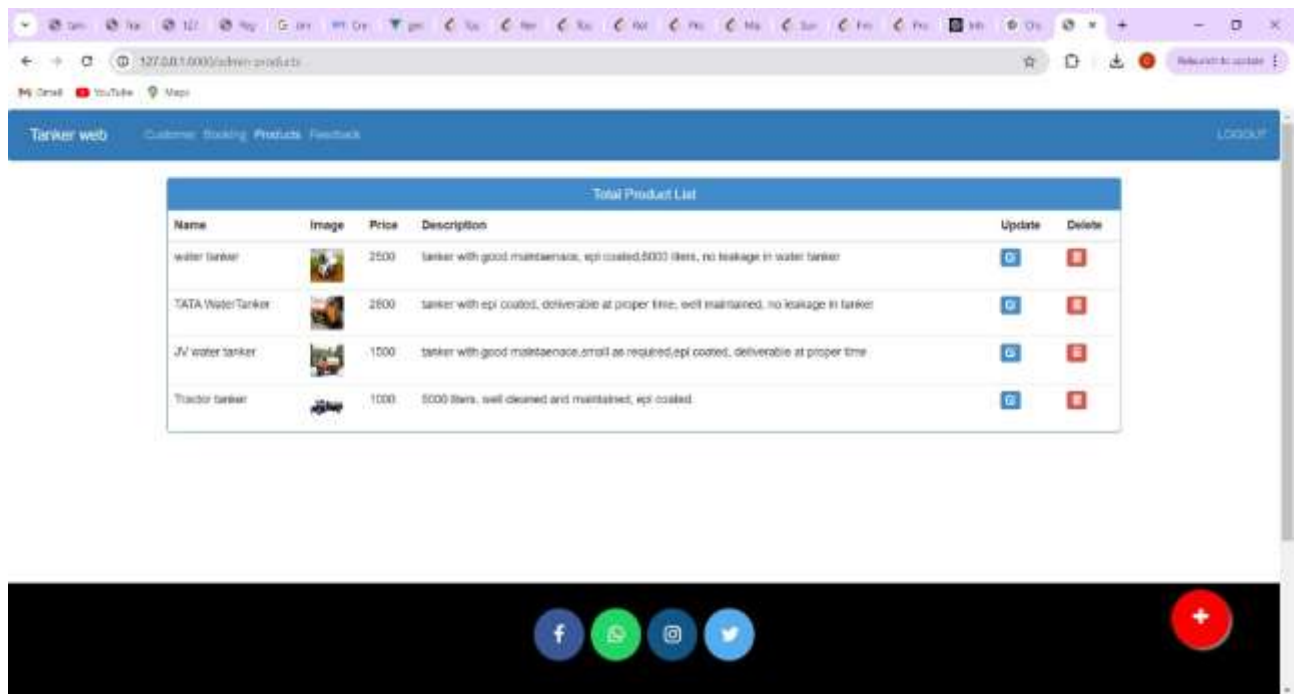


Fig 5.6 admin-product

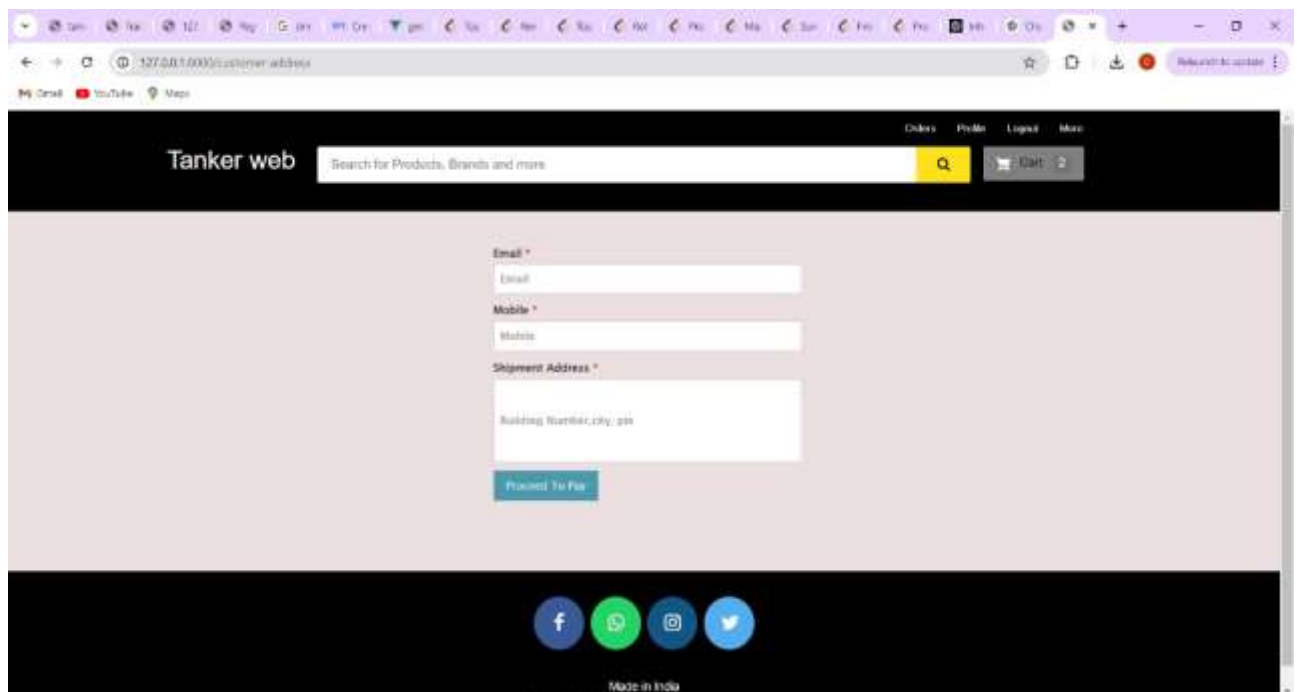


Fig 5.7 Payment details

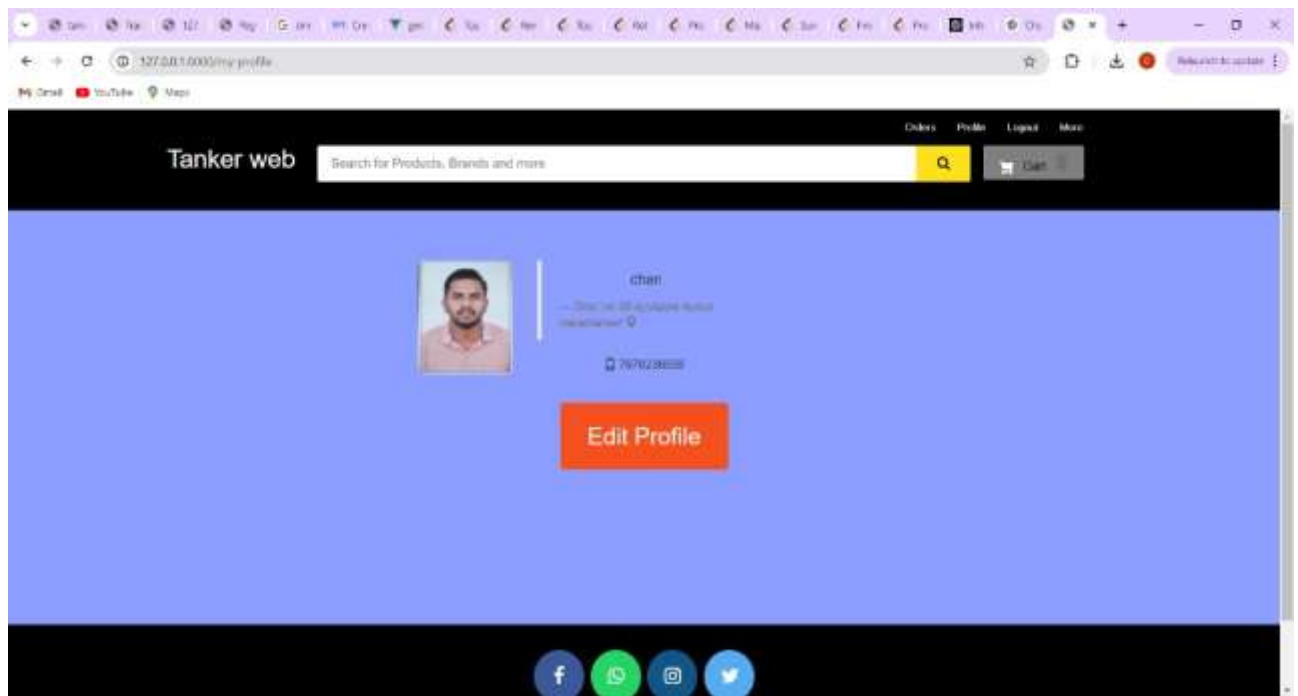


Fig 5.8 Profile

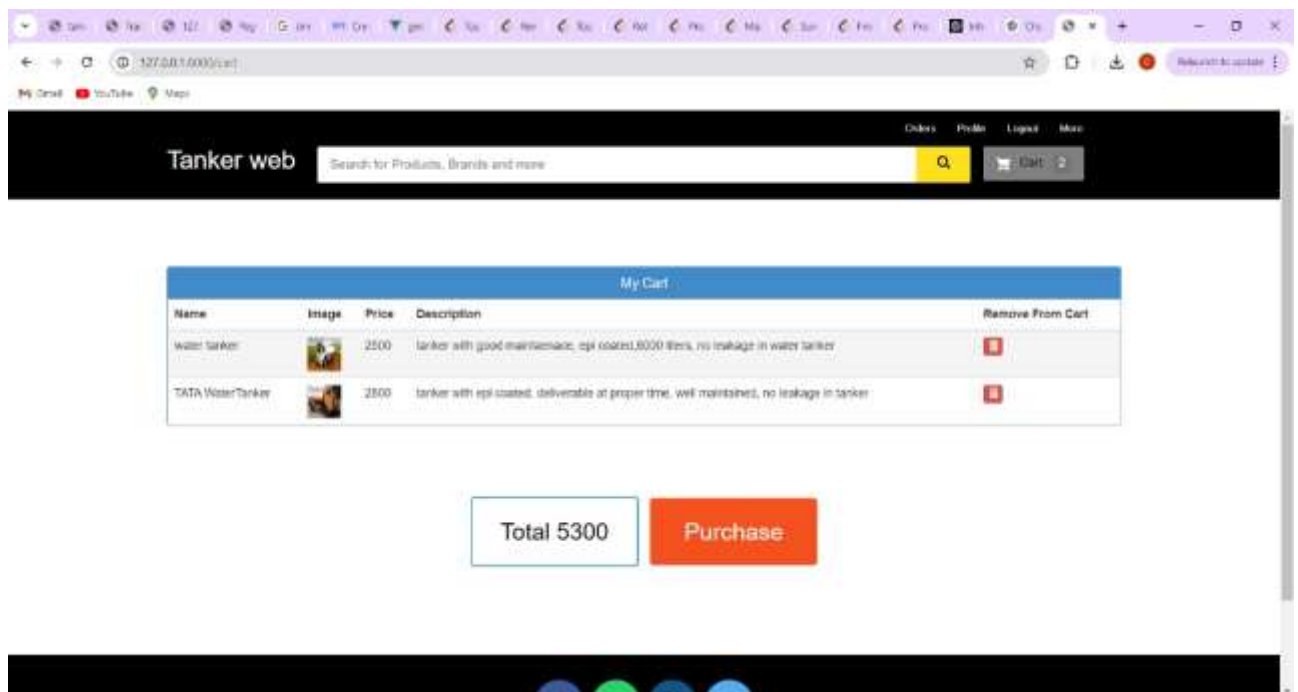


Fig 5.9 Purchase

Chapter 6

CONCLUSIONS

The Water Tanker Management System project represents a comprehensive solution designed to streamline the management of water tankers, customer orders, and delivery scheduling. Leveraging the Django web framework and SQLite database, the project aims to provide an efficient, user-friendly, and reliable platform for both administrative users and end-users. Here's a summary of the key aspects and outcomes of the project:

1. Achievements

- **Comprehensive Functionality:** The system successfully integrates essential features such as tanker management, customer management, order tracking, and reporting. It provides a robust interface for managing water tankers, handling customer data, and overseeing order fulfillment.
- **User-Friendly Design:** The use of Django's built-in admin interface, along with a responsive front-end designed using HTML, CSS, and Bootstrap, ensures that the system is intuitive and accessible. Usability testing has validated that users can efficiently navigate and utilize the system's features.
- **Performance and Reliability:** Performance testing has demonstrated that the system performs well under typical loads, with acceptable response times and resource usage. Reliability testing has confirmed that the system is stable and capable of recovering from failures effectively.
- **Security:** Security measures, including input validation, authentication, and data protection, have been implemented to safeguard against potential threats. Security testing has identified and addressed vulnerabilities, ensuring the system's resilience against attacks.
- **Scalability and Flexibility:** The system's architecture allows for future enhancements and scalability. It is designed to accommodate growing numbers of users and increased data volumes, ensuring long-term usability and adaptability.

2. Lessons Learned

- **Design Considerations:** Early and thorough planning of system architecture and feature set is crucial. Clear requirements and well-defined use cases help avoid scope creep and ensure that the final product meets user needs.
- **Testing Importance:** Comprehensive testing across multiple dimensions—functional, performance, usability, security, compatibility, and deployment—is essential for delivering a high-quality product.

Identifying and addressing issues early in the development cycle reduces the risk of major problems in production.

- **User Feedback:** Incorporating user feedback into the design and development process is valuable. Usability testing and user feedback help in refining the system to better meet user expectations and enhance overall satisfaction.

3. Future Enhancements

- **Feature Expansion:** Potential enhancements include adding advanced reporting capabilities, integrating with external systems for automated tanker scheduling, and implementing mobile app support for better accessibility.
- **Performance Optimization:** Ongoing performance monitoring and optimization may be necessary as the system scales and as user demands evolve.
- **Advanced Security Measures:** Implementing more advanced security features, such as multi-factor authentication and encryption, can further enhance the system's security posture.
- **Integration with Third-Party Services:** Future work could involve integrating with third-party services for payment processing, GPS tracking of tankers, or other value-added functionalities.

4. Final Thoughts

The Water Tanker Management System project has successfully achieved its objectives, providing a functional and reliable platform for managing water tankers and customer orders. Through careful design, rigorous testing, and user-centric development, the project addresses key challenges in water tanker management and offers a solid foundation for future growth and enhancement.

REFERENCES

- [1] https://www.w3schools.com/django/django_views.php
- [2] <https://docs.djangoproject.com/en/5.0/ref/django-admin/>
- [3] <https://www.djangoproject.com/>
- [4] <https://docs.djangoproject.com/en/5.0/topics/db/>
- [5] https://www.w3schools.com/django/django_templates.php
- [6] https://www.w3schools.com/django/django_add_css_file.php