

Tiens Group Dashboard



4304

Count of DISTRIBUTOR_NAME

16

Count of Shop

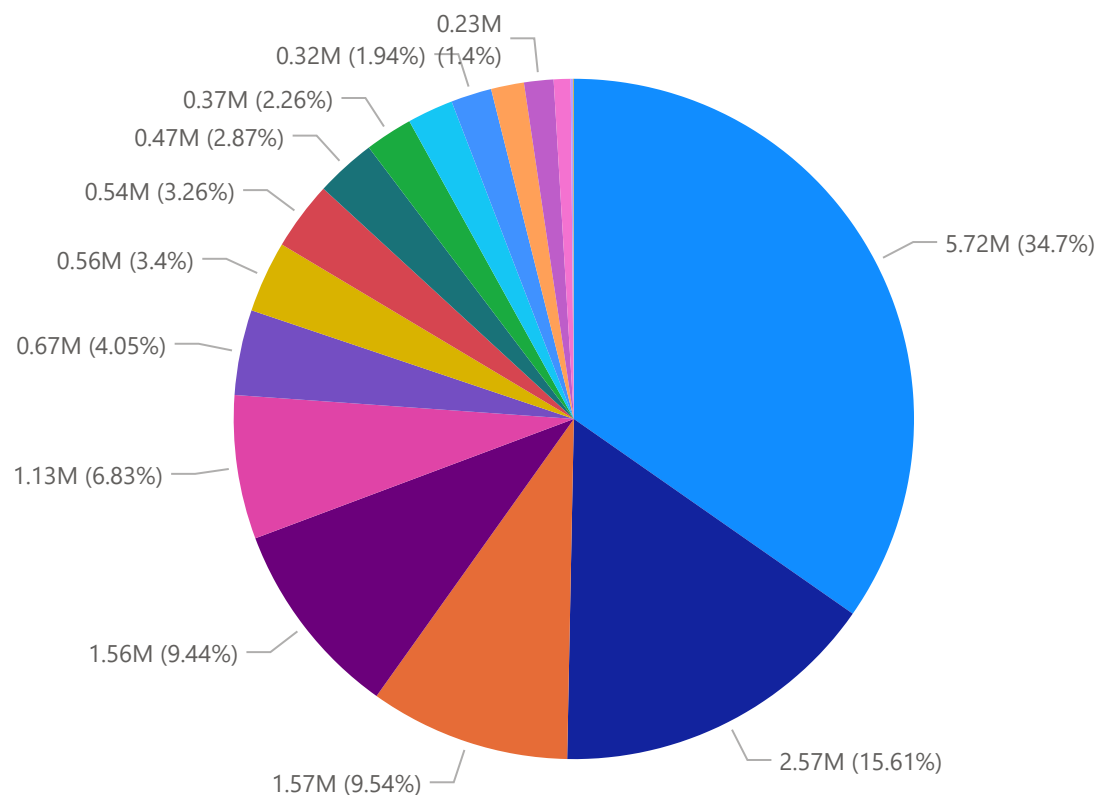
17

Count of Audited by

Number of Shops by Distributor

DISTRIBUTOR_NAME	Count of Shop	Sum of Sales amount
Manpreet Kaur	40	36,064.45
Gulab Singh	39	70,903.10
Piyare Lal	27	51,579.00
Amandeep Joshan	26	48,765.35
Vidhya Devi	24	52,205.00
Bimla Devi	23	43,792.19
Parveen Kumari	23	99,952.32
Kavita Rani	22	1,12,364.95
Reena Devi	22	34,739.06
Anjana Kapoor	21	51,090.00
Jaswinder Kaur	20	57,348.25
Pardeep Kumar	20	28,143.50
Mohammed Qasim Baba	19	1,43,428.00
Sunita Devi	19	26,861.32
Vinod Kumar	19	58,705.11
Kaushlya Rani	18	97,655.45
Rajni	18	40,307.90
Sharmila Devi	18	23,699.70
Simerjeet Singh	18	26,425.00
Tilak Raj	18	28,147.00
Amandeep Kaur	17	29,080.55
Poonam	17	69,645.70
Total	4304	1,64,94,812.40

Sum of Sales amount by Audited by



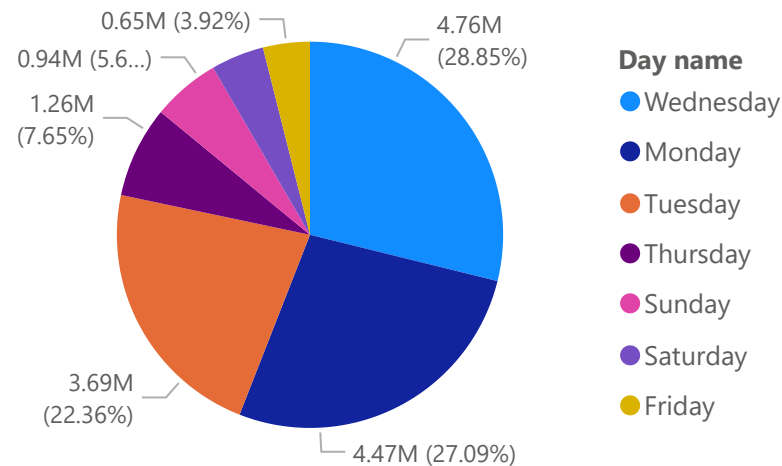
Page 1

Page 2

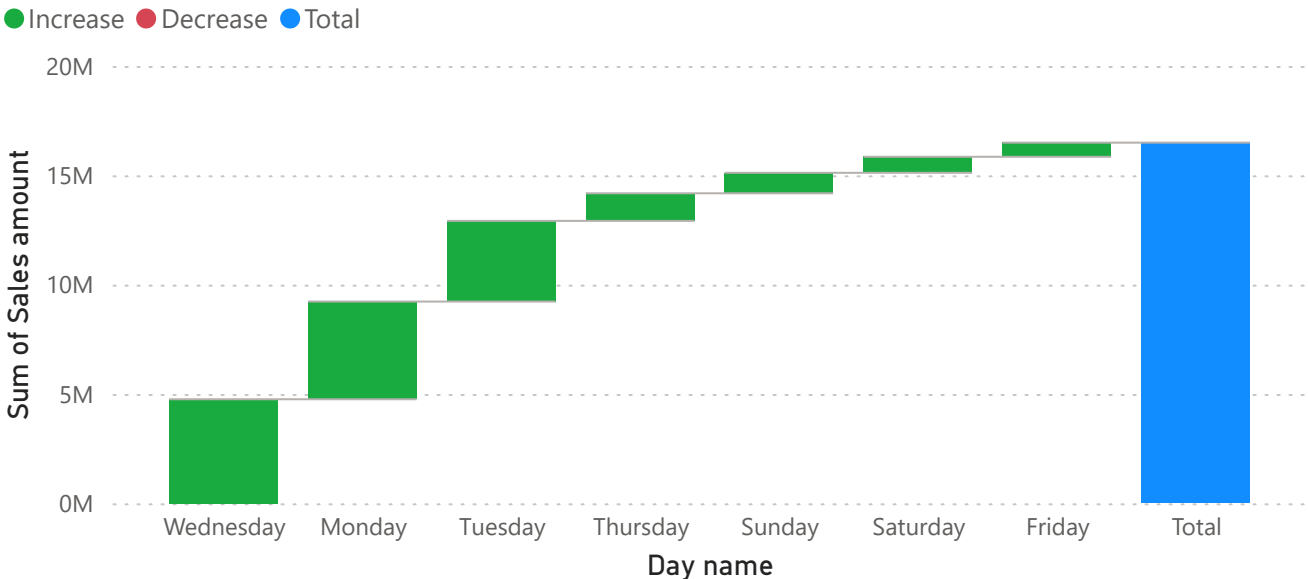
Page 3

Tiens Group Dashboard

Sum of Sales amount by Day name

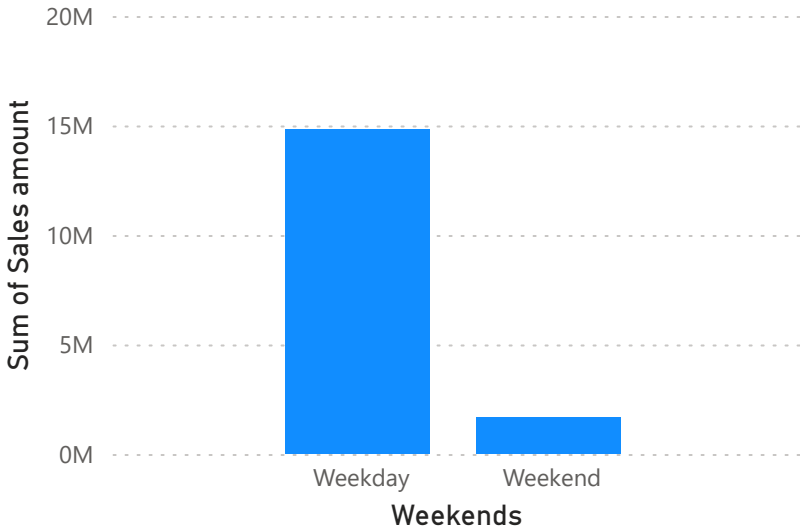


Sum of Sales amount by Day name

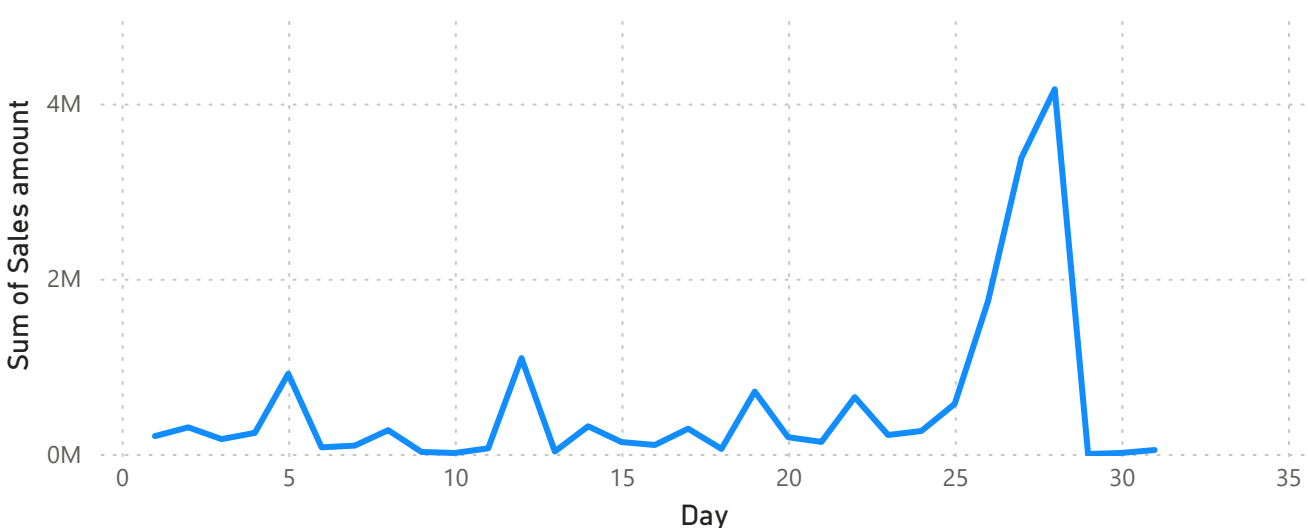


Page 1

Sum of Sales amount by Weekends



Sum of Sales amount by Day



Page 2

Page 3

Tiens Group Dashboard

37

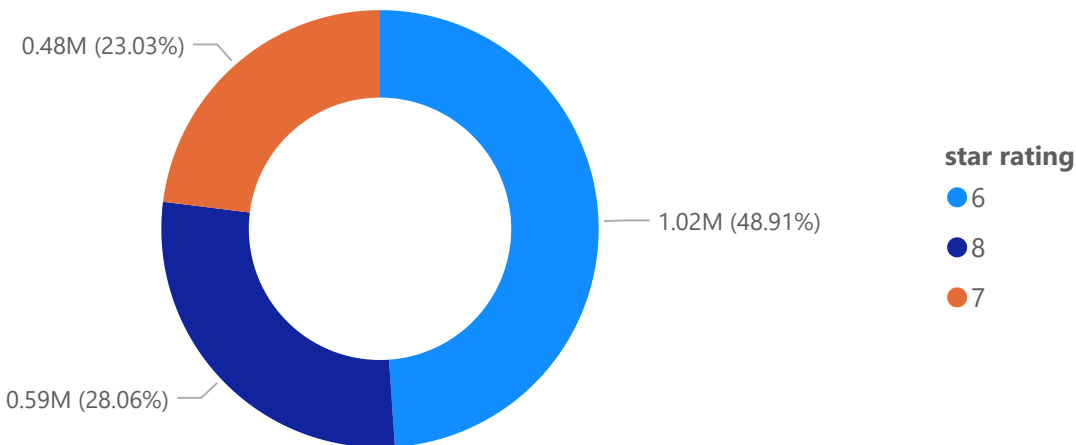
Orders measure

288.36K

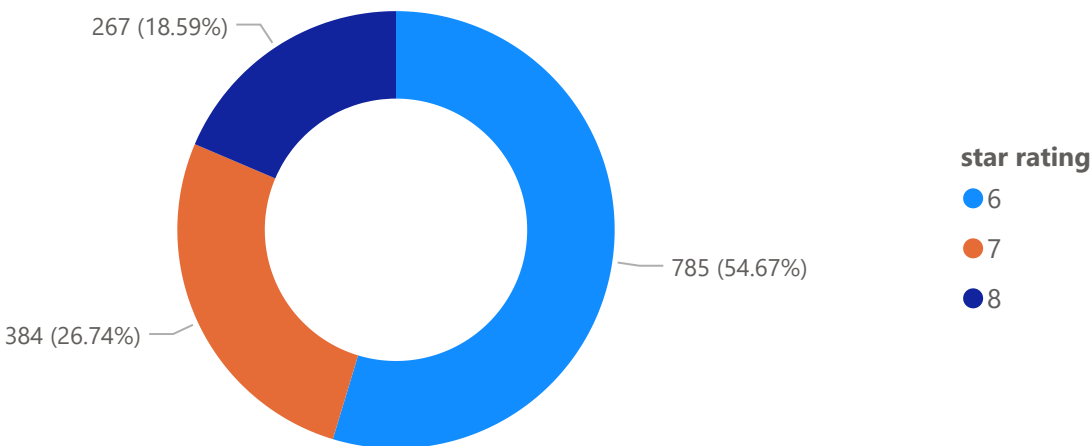
Sales measure

Audited by	Count of Order ID	Sum of Sales amount	star rating
in016011_1	36	1,04,190.45	8
in016023_1	41	81,492.05	8
in016029_1	52	77,577.80	8
in016015_1	11	67,215.45	8
in016003_1	29	60,793.90	8
in016020_1	17	37,732.25	8
in016014_1	26	30,584.70	8
in016002_1	7	30,117.20	8
in016022_1	13	28,741.05	8
in016028_1	3	15,183.55	8
in016019_1	4	15,048.60	8
in016007_1	7	10,842.60	8
in016001_1	9	10,510.25	8
in016017_1	4	7,655.10	8
Total	259	5,77,684.95	

Sum of Sales amount by star rating



Count of Order ID by star rating



Page 1

Page 2

Page 3