

KPI

292,297
Total Profit

2,326,534
Total Sales

804
No. of Customers

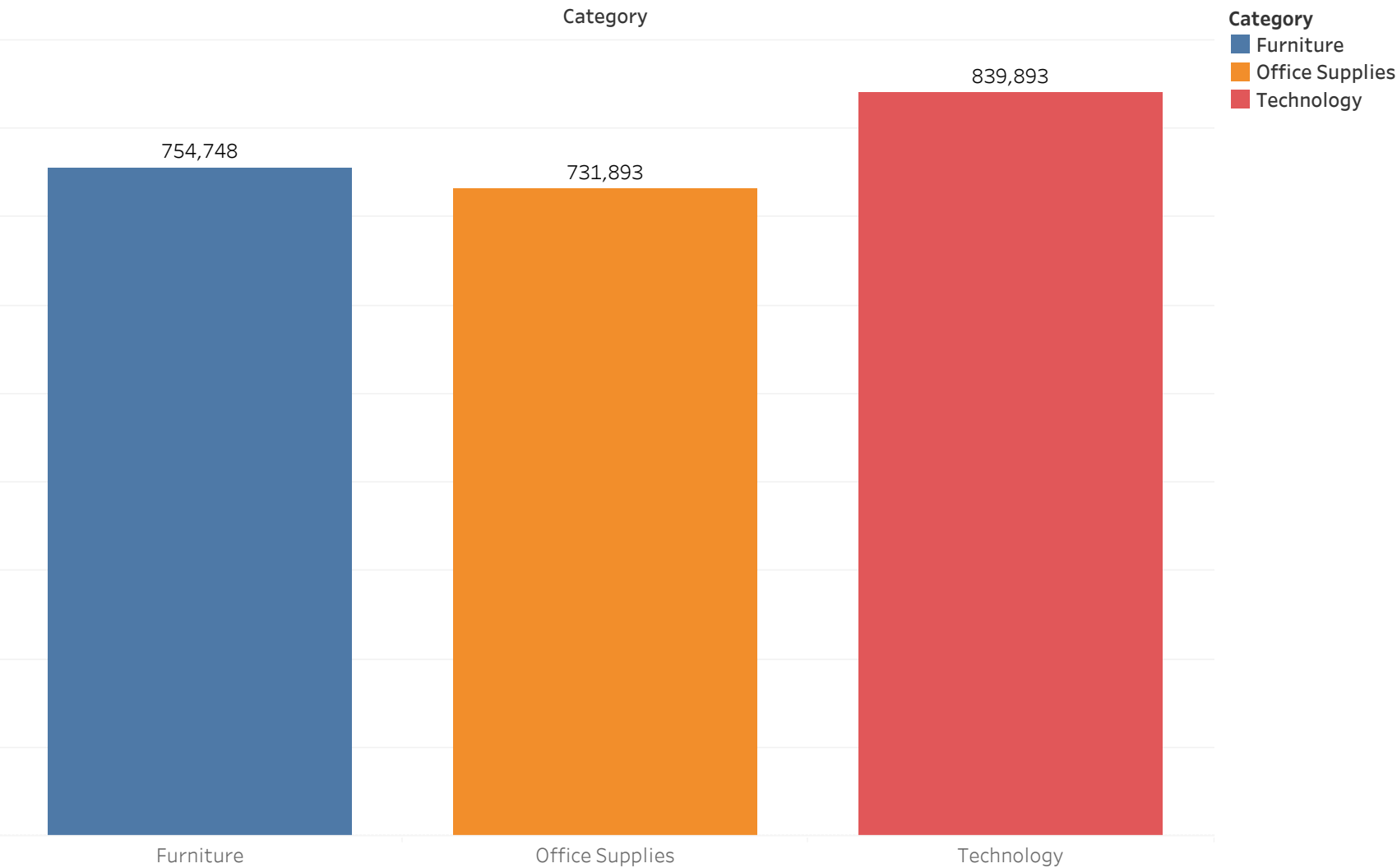
1,862
Total Products

5,111
Total Orders

296
Total Returns

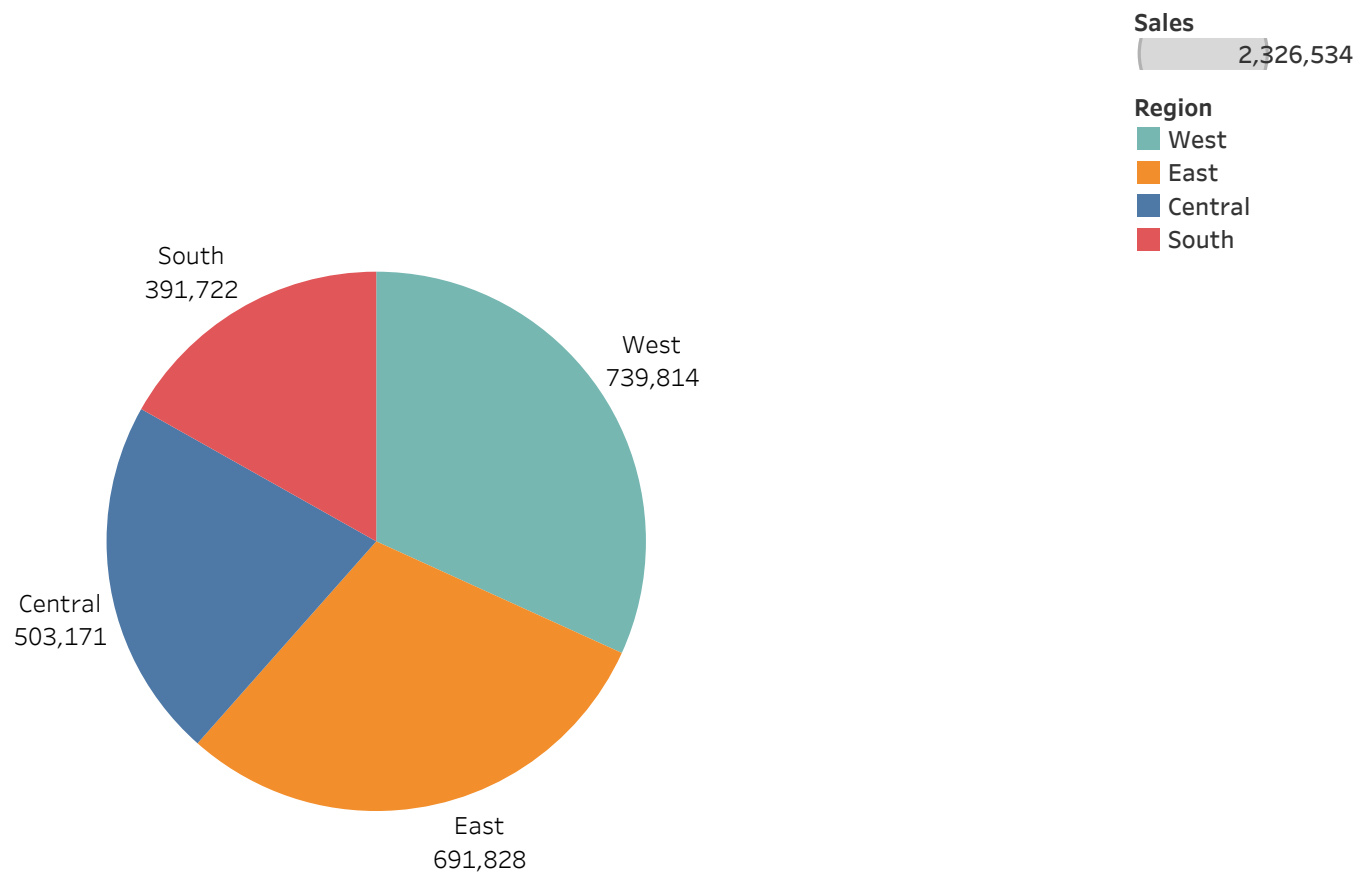
Sum of Sales, sum of Profit, distinct count of Customer ID, distinct count of Product ID, distinct count of Order ID and distinct count of Order ID (Returns). The data is filtered on Action (Region), Action (Category) and Action (Country/Region,State/Province). The Action (Region) filter keeps 4 members. The Action (Category) filter keeps 3 members. The Action (Country/Region,State/Province) filter keeps 59 members.

Sales-Category



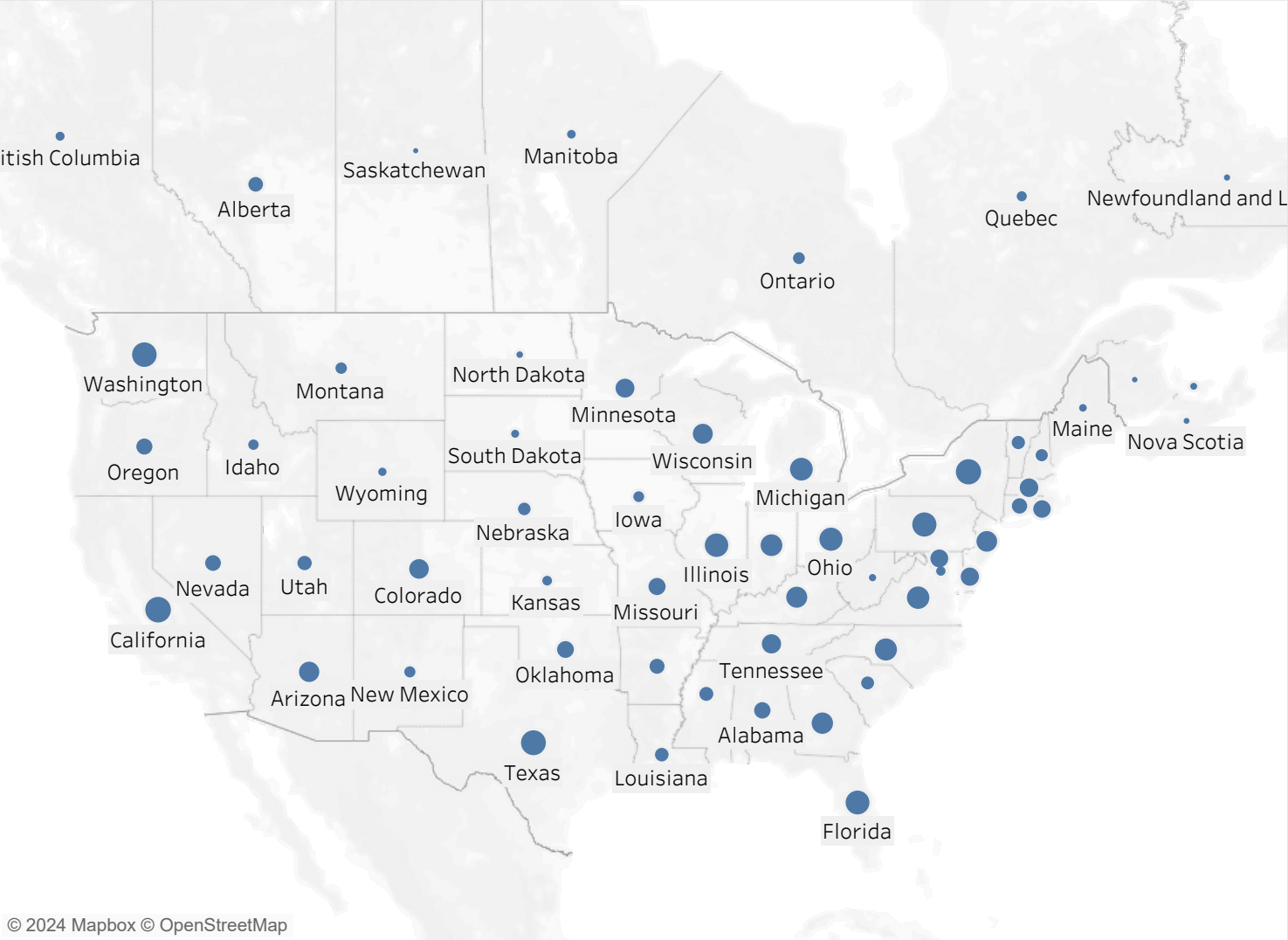
Sum of Sales for each Category. Color shows details about Category. The marks are labeled by sum of Sales. The data is filtered on Action (Region) and Action (Country/Region,State/Province). The Action (Region) filter keeps 4 members. The Action (Country/Region,State/Province) filter keeps 59 members.

Sales-Region



Region and sum of Sales. Color shows details about Region. Size shows sum of Sales. The marks are labeled by Region and sum of Sales. The data is filtered on Action (Category) and Action (Country/Region,State/Province). The Action (Category) filter keeps 3 members. The Action (Country/Region,State/Province) filter keeps 59 members.

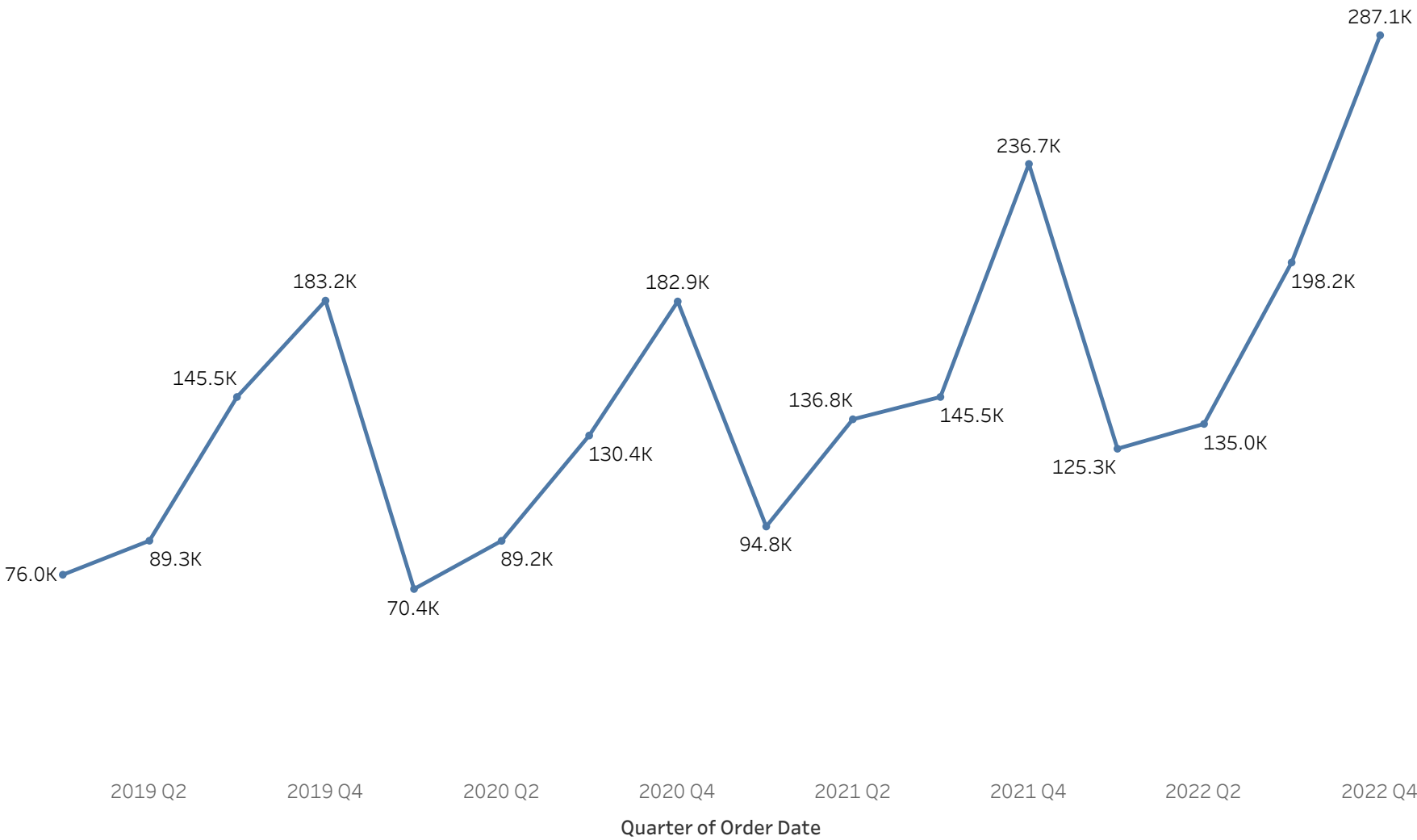
State-Wise Sales



- Sales**
- 132.398
 - 225.696
 - 382.144
 - 515.2
 - 919.91
 - 1,087.916
 - 1,209.824
 - 1,270.53
 - 1,315.56
 - 1,603.136
 - 1,930.782
 - 2,763.2
 - 2,865.02
 - 2,914.31
 - 3,826.96
 - 4,382.486
 - 4,579.76
 - 4,783.522
 - 5,589.352
 - 7,009.012
 - 7,292.524
 - 7,464.93
 - 8,481.71
 - 8,929.37
 - 9,217.03
 - 10,771.34
 - 11,220.056
 - 11,460.186
 - 11,678.13
 - 13,384.357
 - 16,729.102
 - 17,431.15
 - 19,510.64
 - 19,683.39
 - 22,205.15
 - 22,627.956
 - 23,705.523
 - 27,451.069

Map based on Longitude (generated) and Latitude (generated). Size shows details about sum of Sales. The marks are labeled by State/Province. Details are shown for State/Province and Country/Region. The data is filtered on Action (Region) and Action (Category). The Action (Region) filter keeps 4 members. The Action (Category) filter keeps 3 members.

Quarter-Wise Sales



The trend of sum of Sales for Order Date Quarter. The marks are labeled by sum of Sales. The data is filtered on Action (Region), Action (Category) and Action (Country/Region,State/Province). The Action (Region) filter keeps 4 members. The Action (Category) filter keeps 3 members. The Action (Country/Region,State/Province) filter keeps 59 members.



Download PDF

292,297
Total Profit

2,326,534
Total Sales

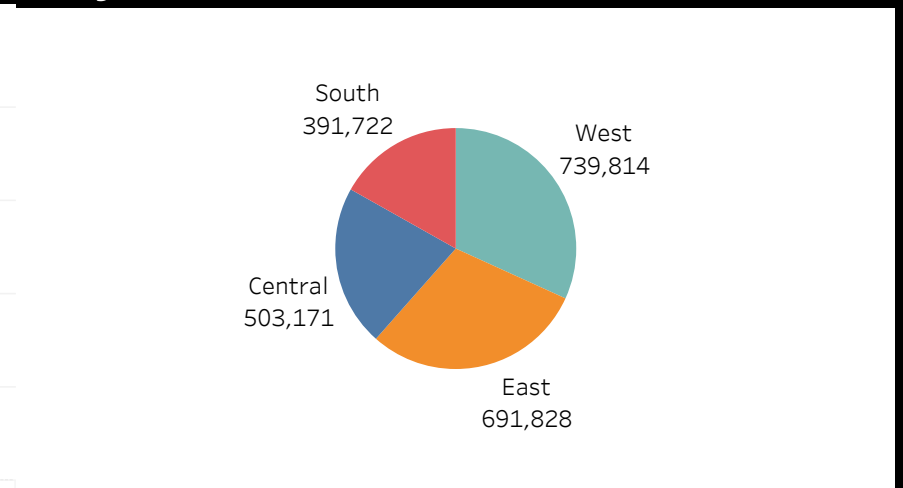
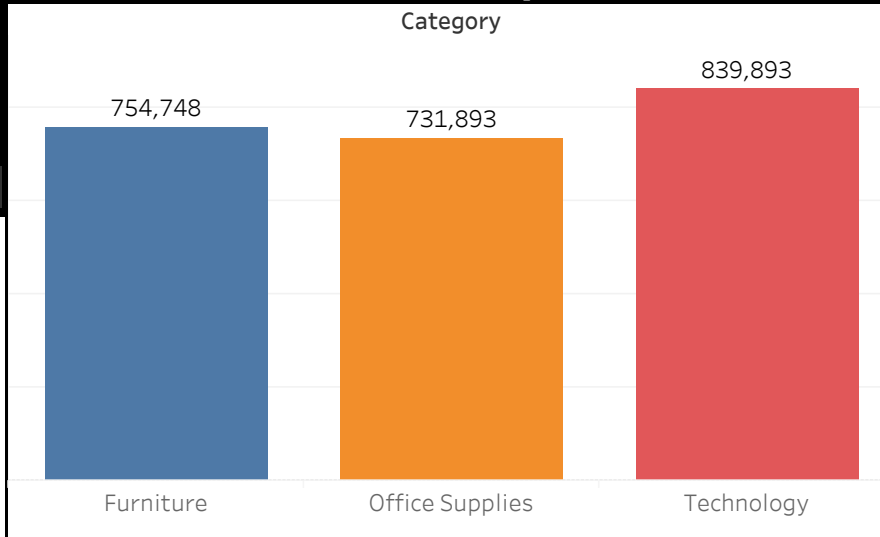
804
No. of
Customers

1,862
Total Products

5,111
Total Orders

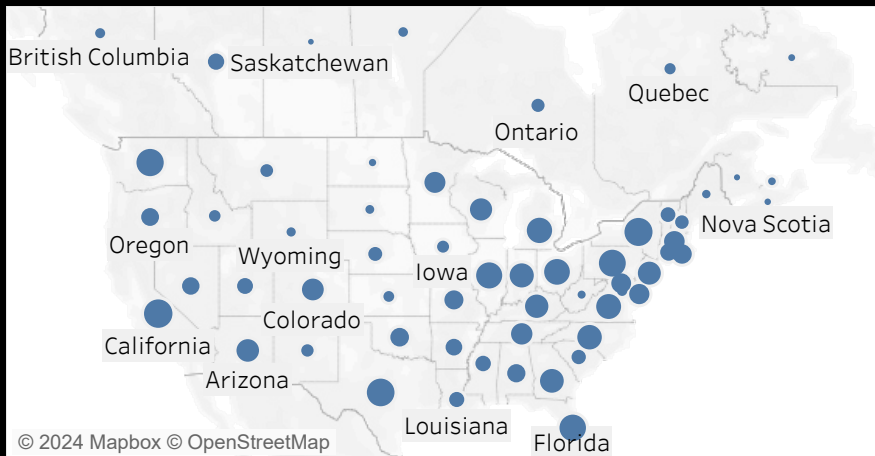
296
Total Returns

Super Store Sales Analysis



Shows sales according to region

State-Wise Sales



Quarter-Wise Sales

