

HR ANALYTICS DASHBOARD

Human
Resources

Research &
Development

Sales

Count of
Employee

1416

Attritions

229

Attrition Rate

16.2%

Avg. Age

37

Avg. Working Year

7.0

Avg. Salary

6.5K

Attrition by Gender

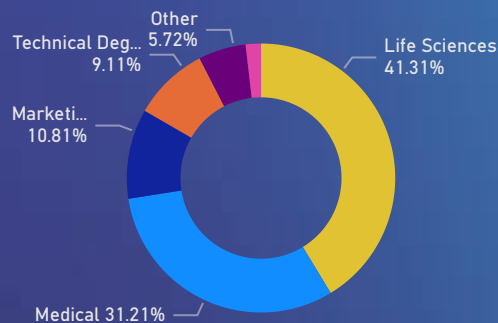
Male

511

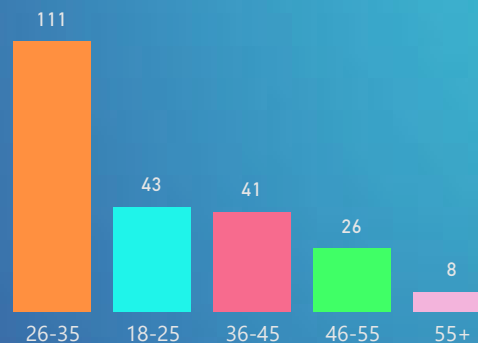
Female

378

Attrition by Education

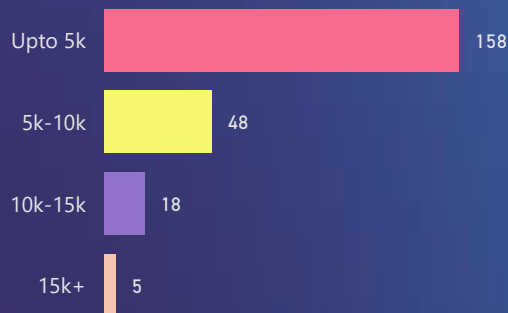


Attrition by Age

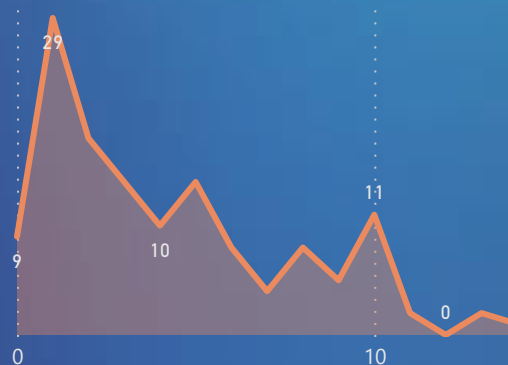


JobRole	1	2	3	4	Total
Healthcare Representative	2	2	1	4	9
Human Resources	5	2	3	2	12
Laboratory Technician	18	8	21	13	60
Manager	1	2	1	1	5
Manufacturing Director	2	2	3	2	9
Research Director	0	1	1	0	2
Research Scientist	11	10	14	9	44
Sales Executive	16	9	18	12	55
Sales Representative	7	10	9	7	33
Total	62	46	71	50	229

Attrition by Salary



Attrition by Years



Attrition by JobRole

