

Revenue

572.91M

RevPar

7,310

DSRN

2,528

Occupancy %

57.45%

ADR

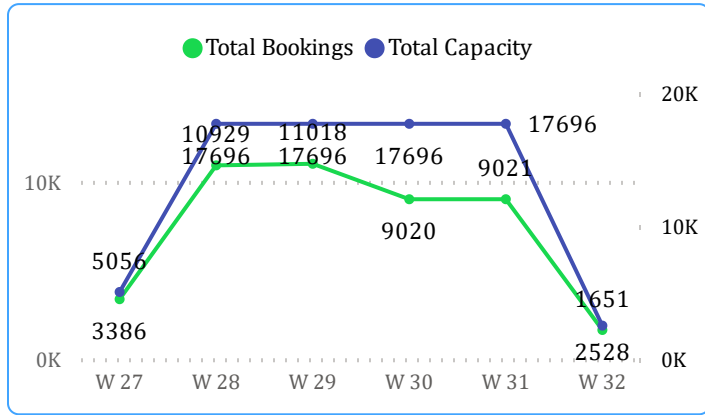
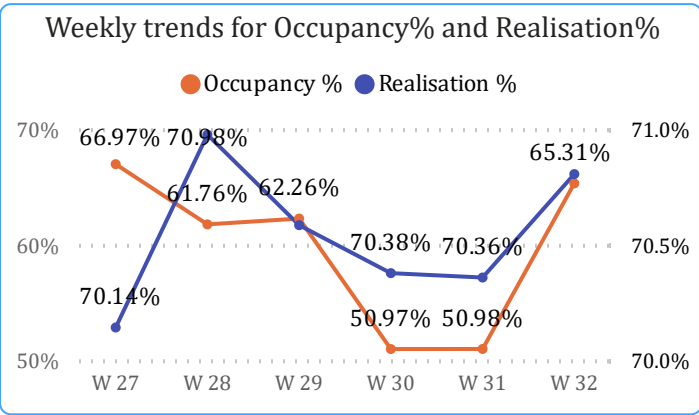
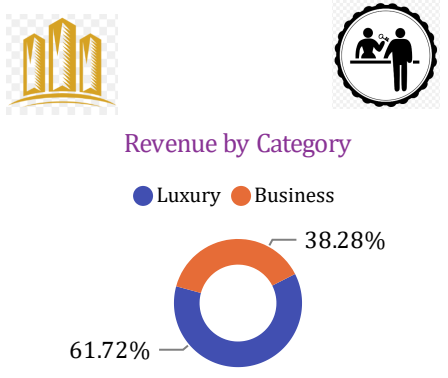
12.72K

Realisation %

70.57%

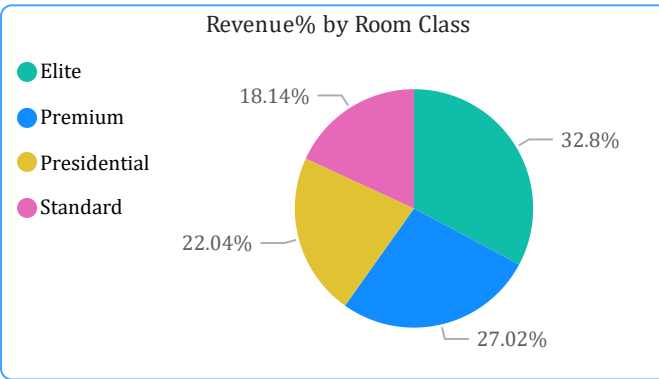
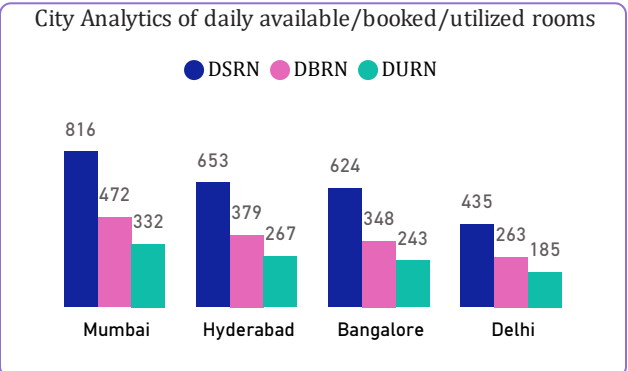
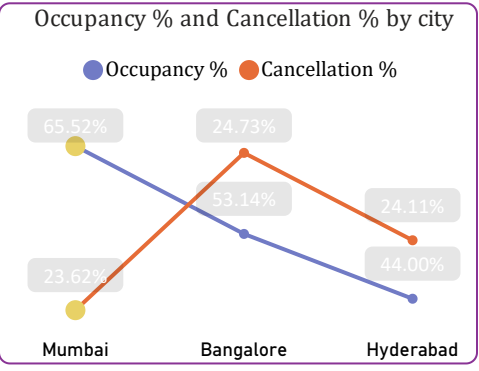
Average Rating

3.62



Day Type	RevPAR	Occupancy %	ADR	Realisation %
Weekday	6,991.34	55.09%	12,691.70	70.20%
Weekend	7,980.70	62.42%	12,784.50	71.25%
Total	7,310.49	57.45%	12,724.22	70.57%

RevPar: Revenue per available room | ADR: Average Daily Rate | DSRN: Daily Sellable Room Nights | DBRN: Daily Booked Room Night | DURN: Daily Utilized Room Night



- Key Metrics By Properties
- ☐ Atliq Bay

☐ Atliq Blu

☐ Atliq City

☒ Atliq Exotica

☐ Atliq Grands

☐ Atliq Palace

☐ Atliq Seasons

