

HR Dashboard
Full Insights

Total Employees

1,470



Male

882
60%



Female

588
40%

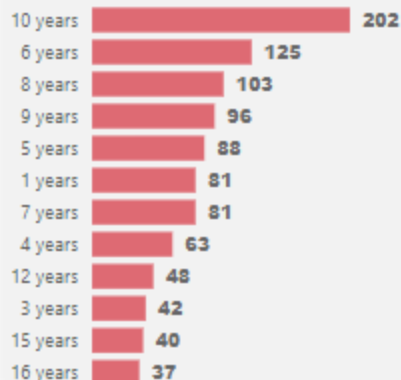
Employees with No Due for Promotion

1,398
95.10%

Employees with Due for Promotion

72
4.90%

Services Years



Next Retrenchment

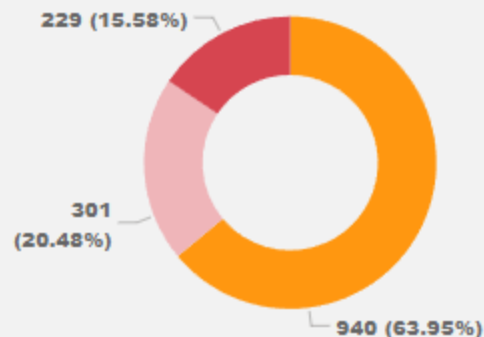
117
8.0%

Active Workers

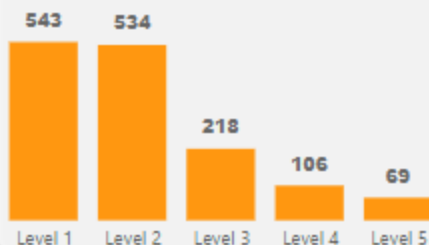
1,353
92.0%


Distance from the Office

● Very Closs ● Closs ● Very Far



Job Levels View





HR Dashboard

Full insights

Total Employees

1,470

Male

882
60%

Female

588
40%

Employee Name	Due for Retrenchment
Wm S Goldschmidt	1
Windy A Dudek	1
Willia Vath	1
Walton S Keim	1
Violet L Ertel	1
Vikki N Lezama	1
Vernell X Amado	1
Vaughn Garica	1
Valene Z Woodmansee	1
Toya B Rawlins	1
Toney W Bollman	1
Toney O Gentle	1
Total	117

Employee Name	Due for Promotion
Walton S Keim	1
Vernell X Amado	1
Vaughn Garica	1
Valene Z Woodmansee	1
Toya B Rawlins	1
Toney W Bollman	1
Tiny Q Llanos	1
Therese Q Belden	1
Taylor Thill	1
Taneka Q Church	1
Susana H Hooks	1
Stewart Mazurek	1
Total	72

These are the set
of Employees
that are either
needed to be
Promoted or
Retired

- Home
- Action
- Details

Created By:-
MANSI P S

HR Dashboard

Full insights

Total Employees

1,470



Male

882
60%

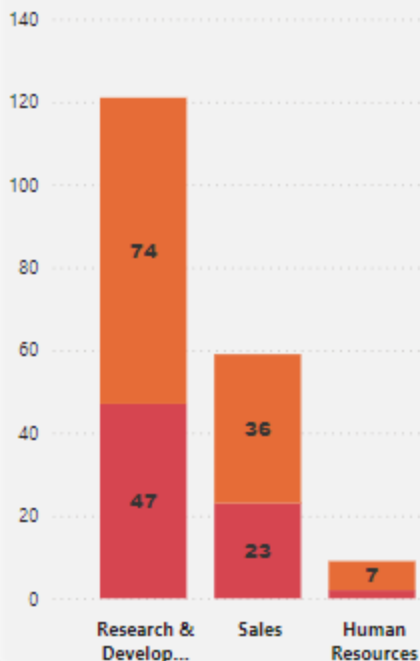


Female

588
40%

Due for Promotion Retrenchment by the Department

● Due for Promotion ● Due for Retrenchment



Total Emp by Job satisfaction



Emp by OverTime

● No ● Yes



High Ratings

84.6%

Low Ratings

15.4%

JobRole	Total Emp	Due for Promotion	Due for Retrenchment
Healthcare Representative	131	16	13
Human Resources	52	0	1
Laboratory Technician	259	3	5
Manager	102	22	44
Manufacturing Director	145	4	9
Total	1,470	72	117