

Credit Card Customer Report

Q4

Q3

Q2

Q1

Week Start Date

All

Total Revenue

55M

Total Interest

7.8M

Total Income

576M

CSS

3.2

Med

Low

High

Silver

Blue

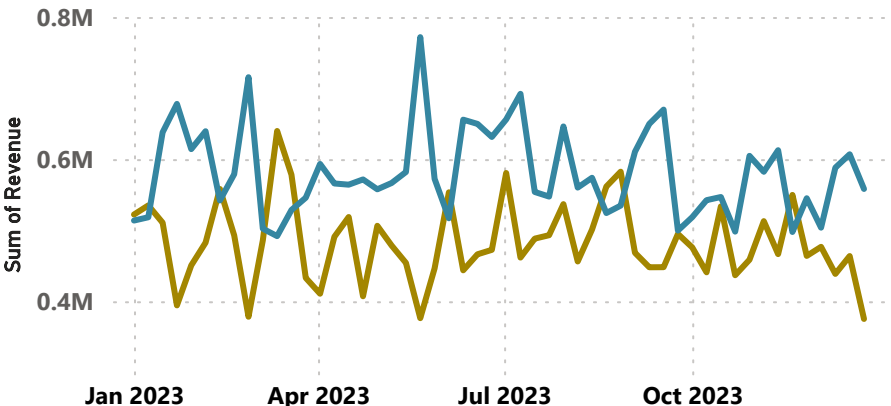
Gold

Platin...

F

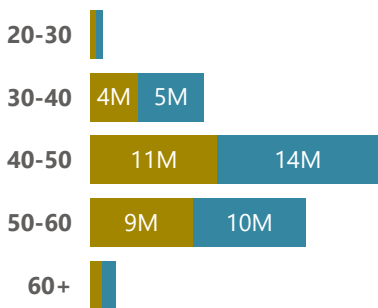
M

Revenue by Week



Revenue by Age Group

Gender ● F ● M

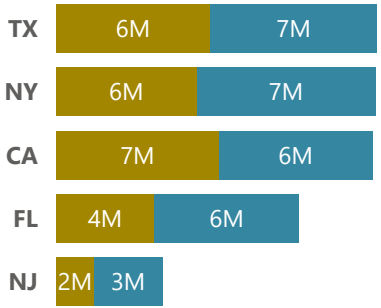


Customer_Job Sum of Revenue Sum of Interest_Earned Sum of Income

Blue-collar	6904279	9,52,800.57	722621
Businessman	17387832	25,39,390.31	1869599
Govt	8111701	11,60,016.37	887739
Retirees	4535184	6,30,359.24	486750
Selfemployed	8261758	11,19,741.81	753132
White-collar	10114656	14,41,073.93	1039300
Total	55315410	78,43,382.23	5759144

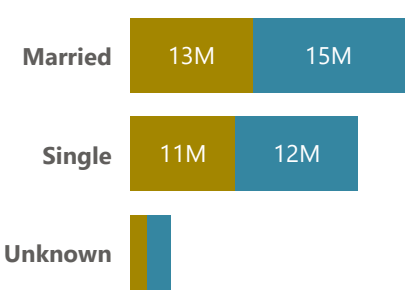
Top 5 State

Gender ● F ● M



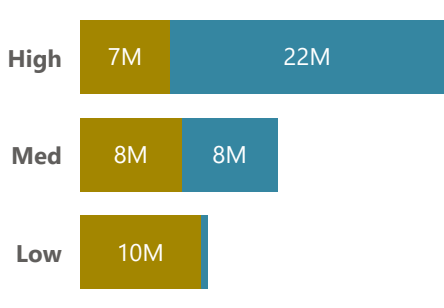
Revenue by Marital Status

Gender ● F ● M



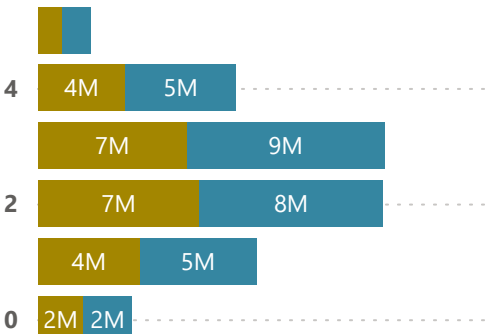
Revenue by Income Group

Gender ● F ● M



Revenue by Dependent Count

Gender ● F ● M



Revenue by Education

Gender ● F ● M

