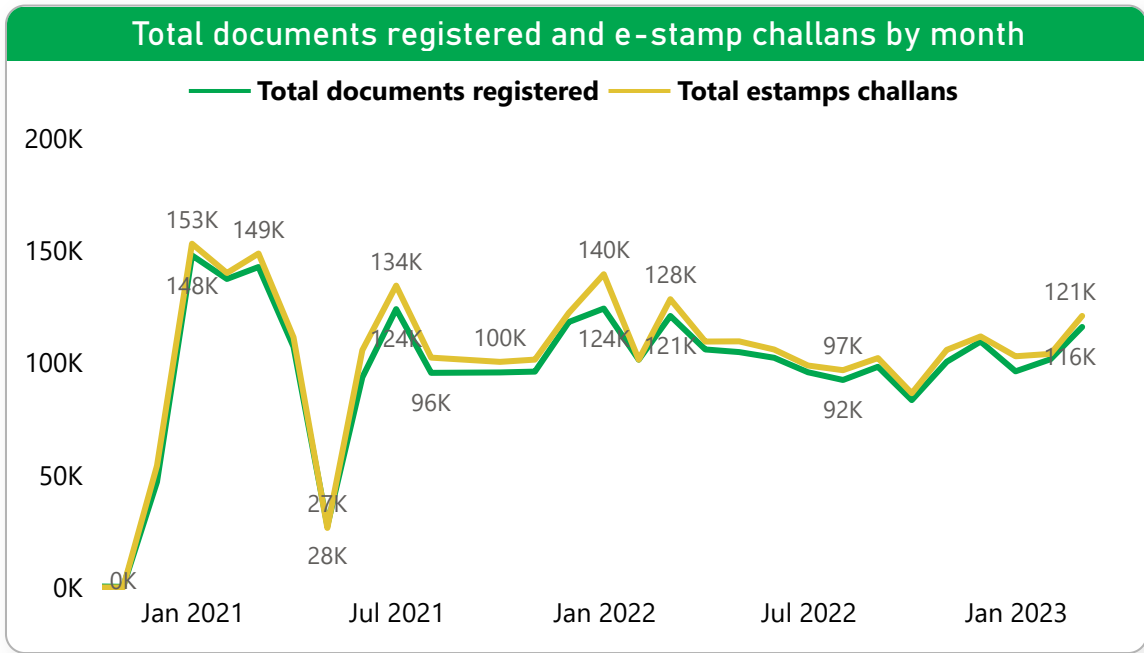
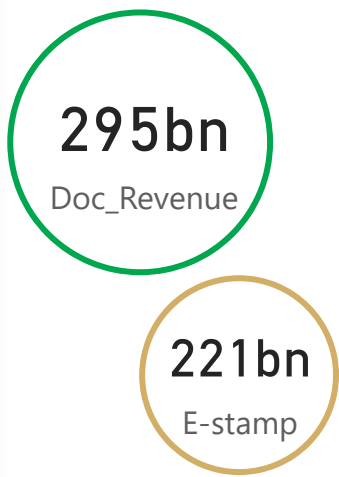
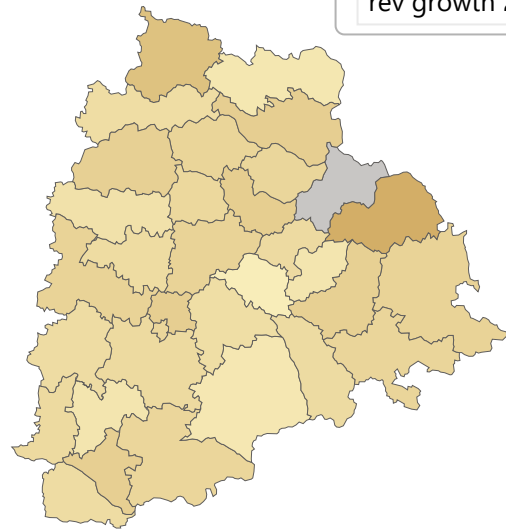


Total Doc\_Revenue by districts

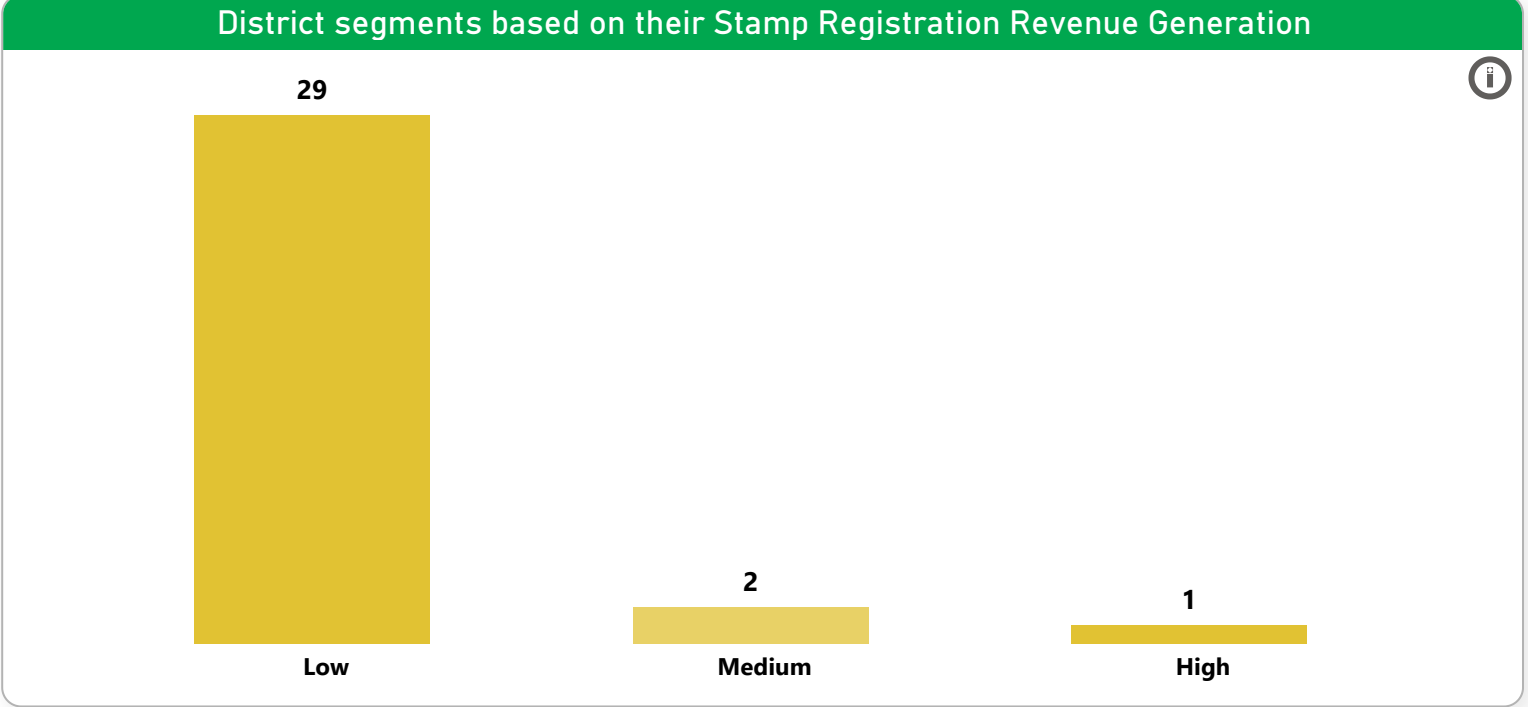
Filter by

rev growth 2022-2019



District	rev_19	rev_22	rev growth 2022-2019
Mulugu	80.3M	217.7M	170.94%
Adilabad	178.1M	396.8M	122.84%
Karimnagar	804.4M	1550.4M	92.75%
Mancherial	338.4M	648.9M	91.75%
Medchal_Malkajgiri	12543.3M	24043.5M	91.68%

District	All e-challan rev	All doc_registered rev22	e-challan - doc register
Rangareddy	38.35bn	37.70bn	0.65bn
Hyderabad	14.37bn	14.27bn	0.11bn
Khammam	2.00bn	1.97bn	0.03bn
Hanumakonda	2.85bn	2.82bn	0.03bn
Yadadri Bhuvanagiri	2.19bn	2.17bn	0.02bn



Total MotorCycle

4.81M



Total MotorCar

1.04M



Total AutoRickshaw

135K

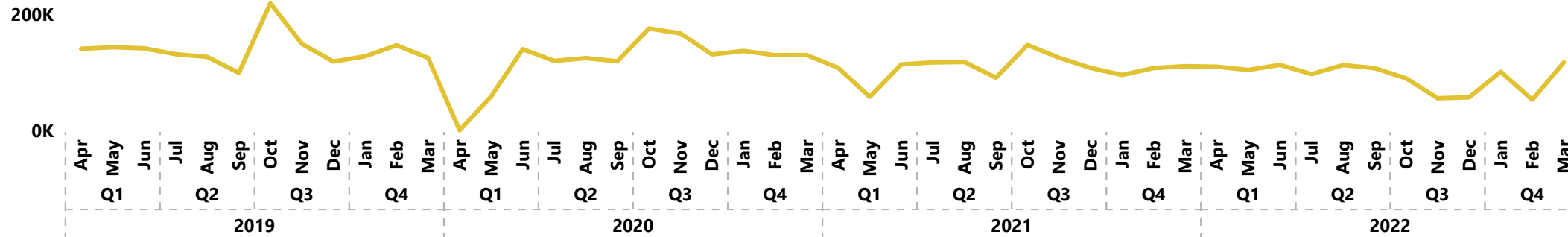


Total Agriculture

196K



## Vehicle Sales by fuel\_type



## Slice by Fuel Type

- ☒ fuel\_type\_petrol
- ☐ fuel\_type\_diesel
- ☐ fuel\_type\_electric
- ☐ fuel\_type\_others

Autorickshaw



Agriculture

Motorcar

Motorcycle

Top 3

Bottom 3



District	Petrol sales growth FY21-FY22
Rangareddy	8.73%
Hyderabad	1.03%
Medchal_Malkajgiri	-0.90%

District	Diesel sales growth FY21-FY22
Karimnagar	111.44%
Sangareddy	13.21%
Rangareddy	12.67%

District	Electric sales growth FY21-FY22
Khammam	409.40%
Bhadradi Kothagudem	281.58%
Suryapet	247.15%

## Overall Growth (FY21-22)

Petrol sales growth

**-13.98% ▼**

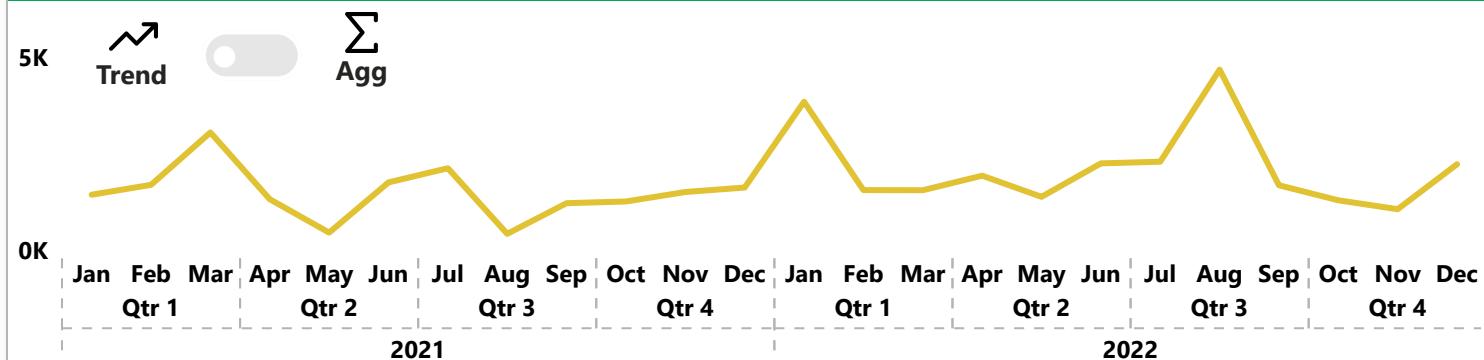
Diesel sales growth

**-1.63% ▼**

Electric sales growth

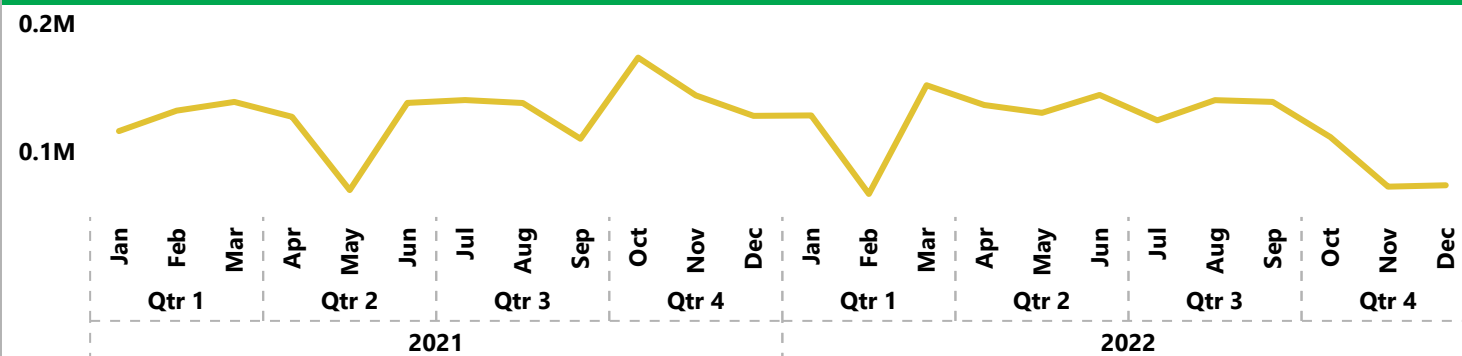
**101.69% ▲**

Trend Total investment (Cr.)



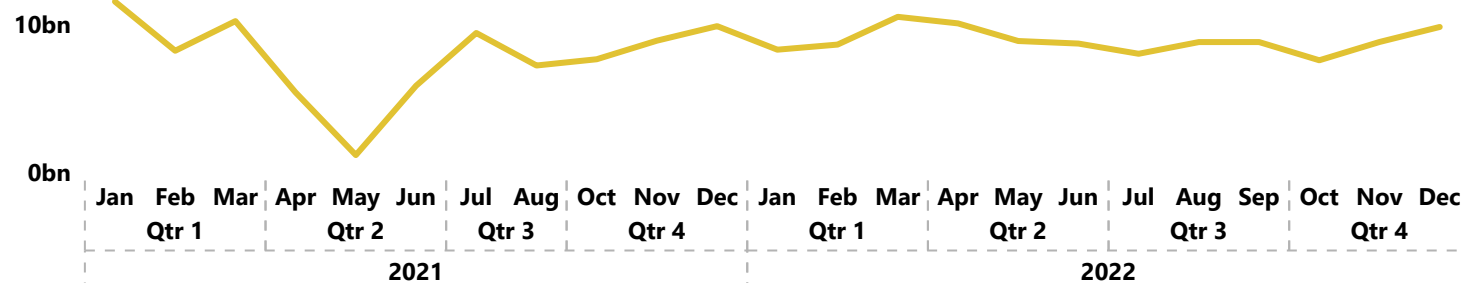
District	Investments (Cr) - 2022
Rangareddy	8663.79
Sangareddy	4602.71
Medchal_Malkajgiri	2768.52
Mahabubnagar	1788.40
Medak	1496.27

Trend Total Vehicles



District	Total Investment (Cr.)
<b>Rangareddy</b>	
Real Estate,Industrial Parks and IT Buildings	28970.27
Plastic and Rubber	4993.39
Engineering	1753.86
Pharmaceuticals and Chemicals	1726.92
Textiles	1265.22
<b>Sangareddy</b>	
Pharmaceuticals and Chemicals	3547.58
Plastic and Rubber	3434.27
Automobile	1289.91
R&D	708.56
Beverages	691.68
<b>Medchal_Malkajgiri</b>	
Pharmaceuticals and Chemicals	4000.97
R&D	1766.84
Engineering	911.06
Real Estate,Industrial Parks and IT Buildings	776.49
Plastic and Rubber	608.63

Trend Total Stamp Rev



Total investments

99,133 Cr



Real Estate

29,778 Cr



Pharmaceuticals

15,858 Cr

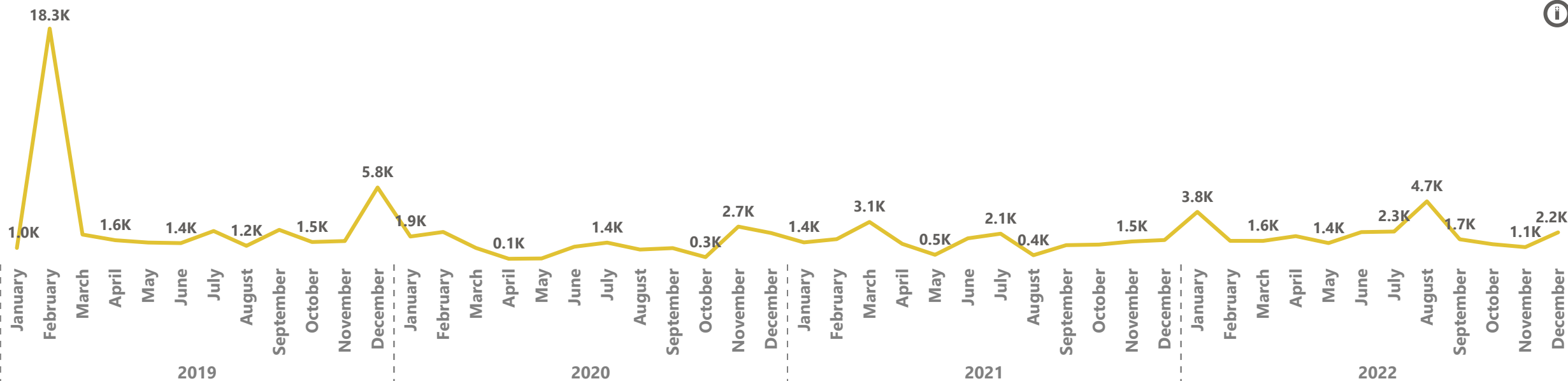


Plastic & Rubber

9,650 Cr



Investment Over Time (Cr) - All



Agro based incl Cold Storages	Cement, Cement & Concrete Products, Fly Ash Bricks	Fertilzers Organic and Inorganic,Pesticides,Insectici... and Other Related	Others	Plastic and Rubber	Solar and Other Renewable Energy
Automobile	Electrical and Electronic Products	Food Processing	Paper and Printing	R&D	Textiles
Beverages	Engineering	Granite and Stone Crushing	Pharmaceuticals and Chemicals	Real Estate,Industrial Parks and IT Buildings	Wood and Leather

## District With Most Sectors Invested

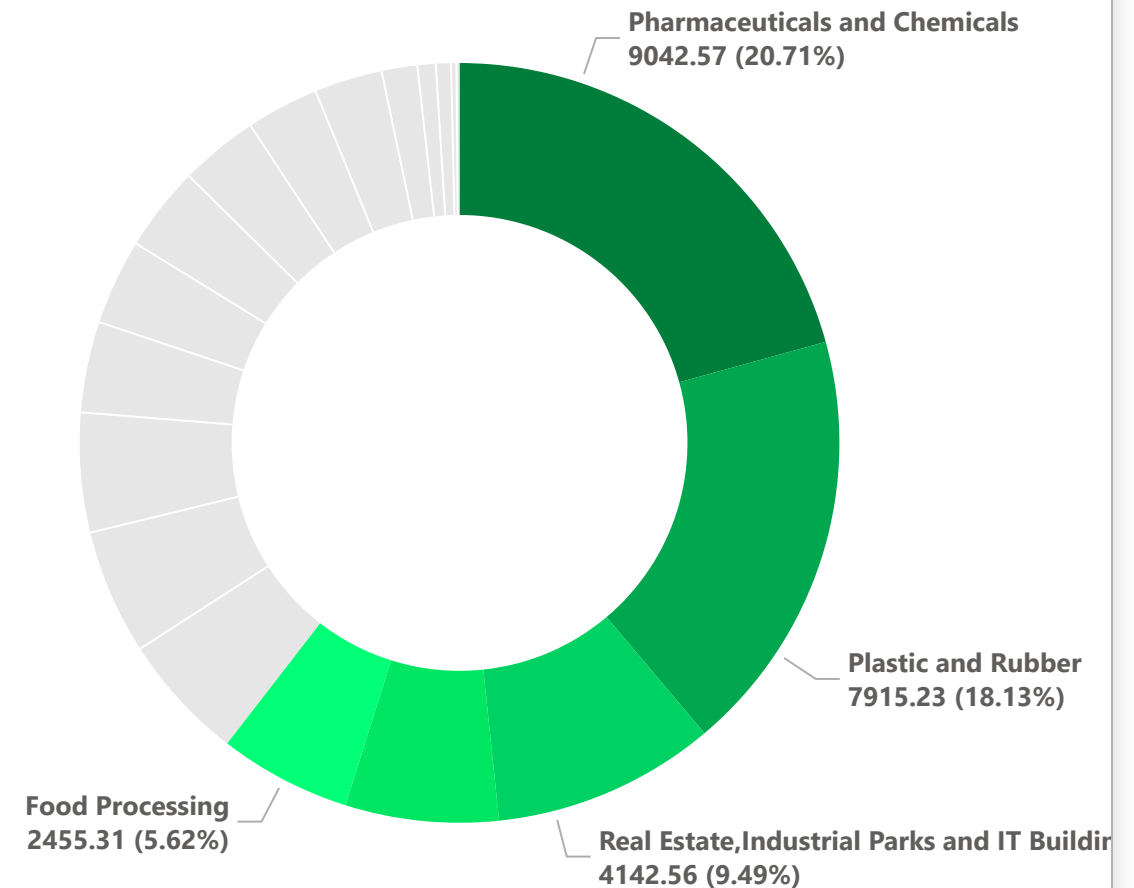
# Rangareddy (19)

Sector	# Districts	Total Investments (Cr)
Food Processing	33	2455.31
Cement, Cement & Concrete Products, Fly Ash Bricks	32	1263.65
Others	32	1687.98
Agro based incl Cold Storages	31	1588.78
Engineering	31	2844.97
Granite and Stone Crushing	28	1347.47
Beverages	26	2320.42
Pharmaceuticals and Chemicals	25	9042.57
Plastic and Rubber	25	7915.23
Wood and Leather	23	98.01
Textiles	22	338.52
Paper and Printing	21	1457.28
Fertilizers Organic and Inorganic,Pesticides,Insecticides, and Other Related	13	57.68
Solar and Other Renewable Energy	13	2217.01
Electrical and Electronic Products	12	660.92
R&D	8	2361.62
Automobile	4	1572.43
Real Estate,Industrial Parks and IT Buildings	4	4142.56
Industrial Parks and IT Buildings	1	280.41

## Investment by districts

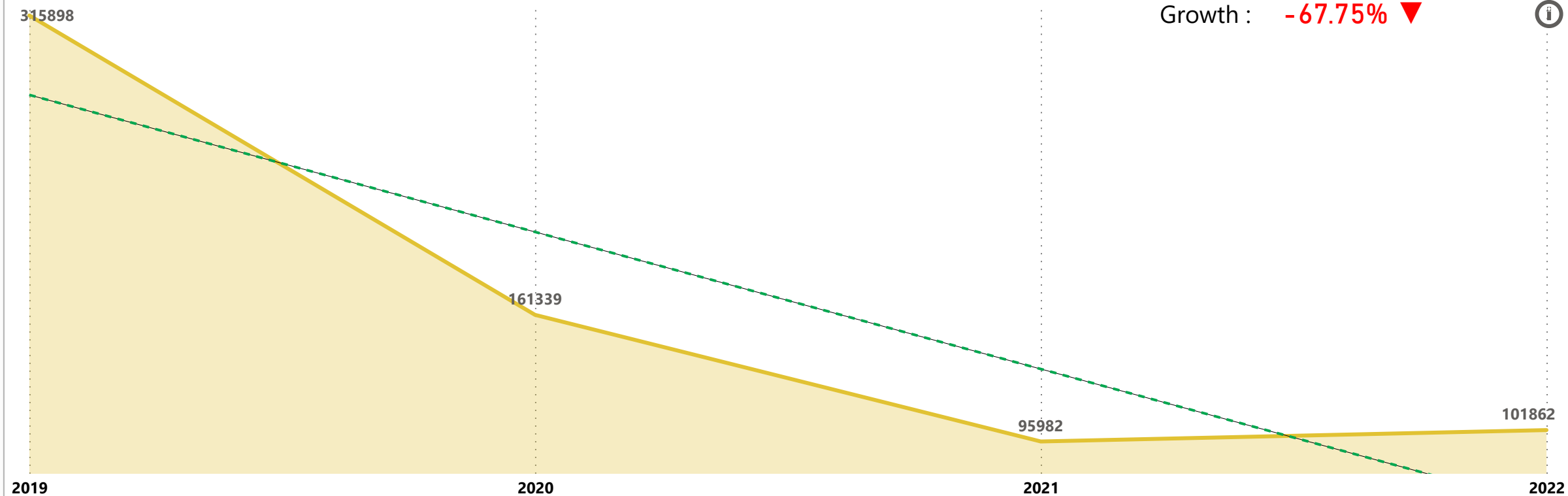
## Investment by sector

Total Investment (Cr) by sector and related # Districts





## Employment Trend over Years



Agro based incl Cold Storages	Electrical and Electronic Products	Granite and Stone Crushing	Plastic and Rubber	Textiles
Automobile	Engineering	Others	R&D	Wood and Leather
Beverages	Fertilzers Organic and Inorganic,Pesticides,Insecticides, an...	Paper and Printing	Real Estate,Industrial Parks and IT Buildings	
Cement, Cement & Concrete Products, Fly Ash Bricks	Food Processing	Pharmaceuticals and Chemicals	Solar and Other Renewable Energy	