



SALES DASHBOARD

SUPERMARKET SHOP

SALE TYPE

All

PAYMENT MODE

All



LeaneXcel
Solutions

YEAR

☐ 2021

☐ 2022

TOTAL SALES

401K



TOTAL PROFIT

69K



PROFIT %

21%



TOP
PRODUCT

132 Ft
23K



TOP
CATEGORY

95K



MONTH

☐ Jan

☐ Feb

☐ Mar

☐ Apr

☐ May

☐ Jun

☐ Jul

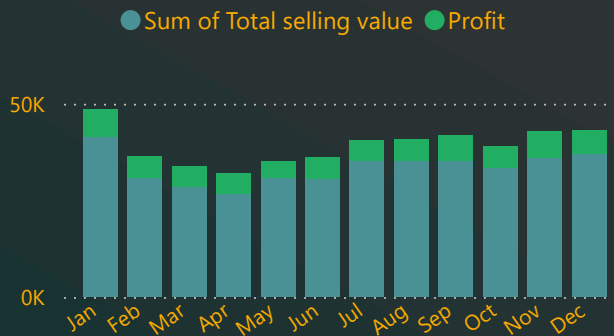
☐ Aug

☐ Sep


☐ Oct



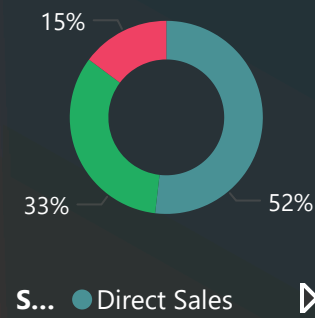
MONTHLY



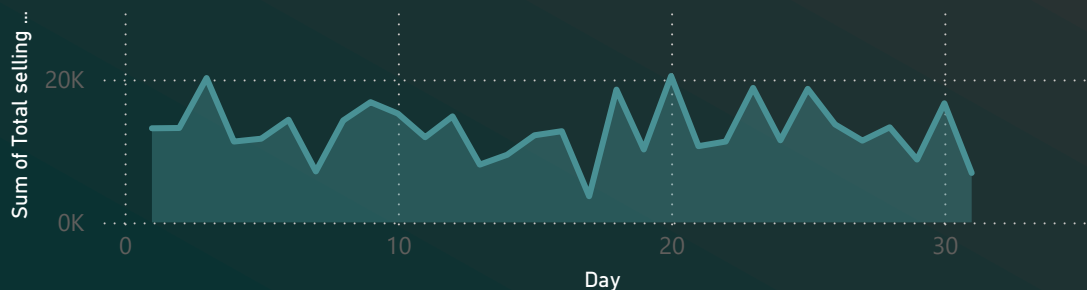
PRODUCT



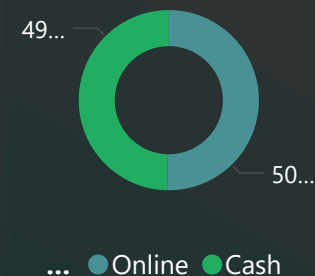
SALES TYPE



DAILY



PAYMENT MODE



CATEGORY

