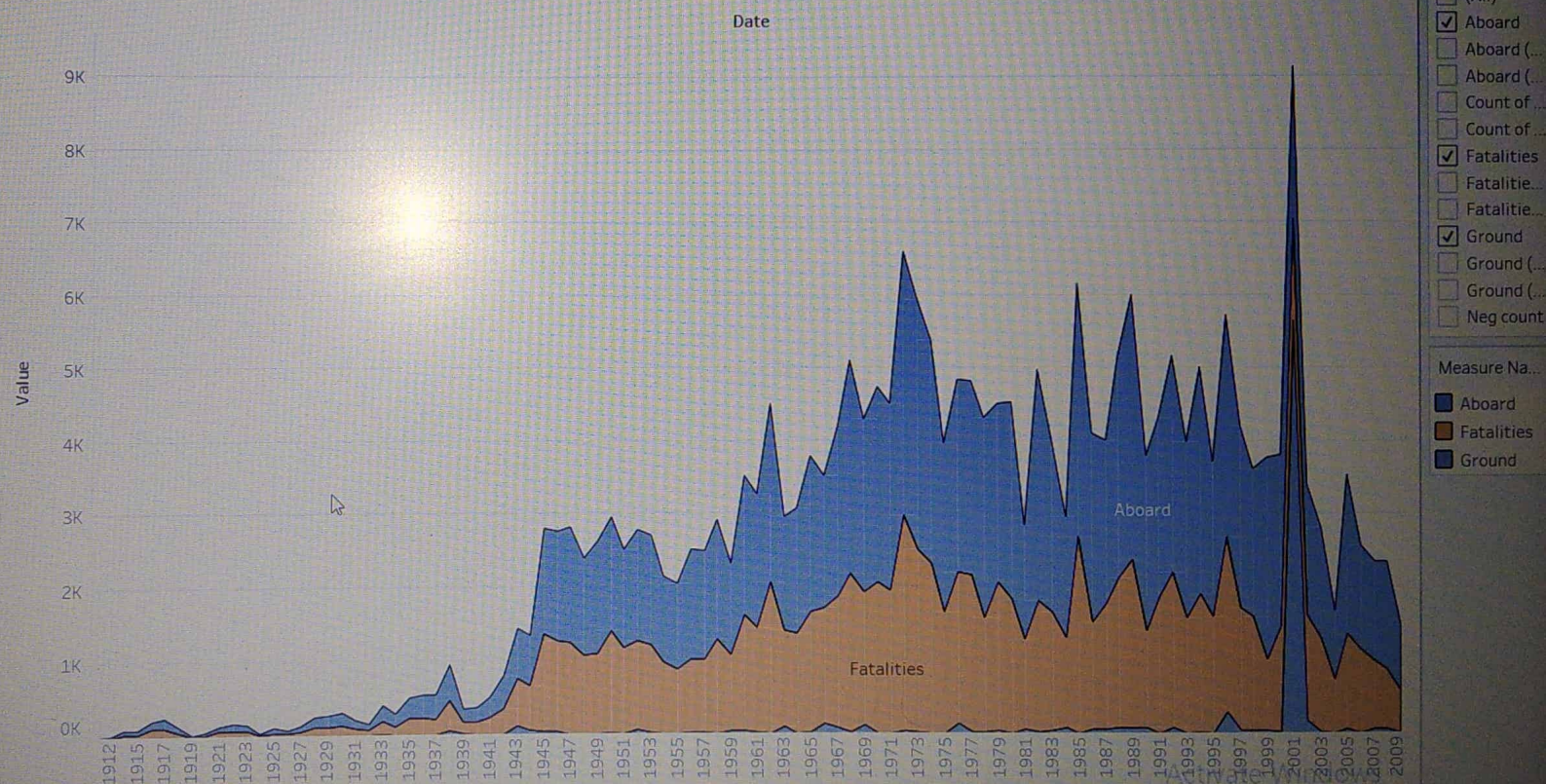


at Server Window Help

Columns YEAR(Date)

Rows Measure Values

Comparing aboard



1972	1970	1996	2000	1951	1964	1965	1966	1982	1998	1948	1997
1968	1994	1977	2002	1971	1953	1958	1960	2008	1952	1983	2003
1989	1976	1995	1985	1993	2004	1957	2007	1955	1961	1938	1956
1967	1992	1946	1987	1980	1949	2005	1943				
1973	1988	1999	1962	1981	1959	2006	1928				
1979	1969	1978	1990	1984	1954	1944	1929				
1991	1974	1947	2001	1986	1963	1936	1935	1927	1940		
		1975	1945	1950			1931	1941			

plane_crash2

Date (airplane crash1)

Date (airplane_cras ...)

Location (airplane c...

Location (airplane_c...

Operator (airplane c...

Operator (airplane_...

Route (airplane_cras...

Route (airplane_cra...

Table Name

ters

parameter 1

Filters

YEAR(Date): 1972

Measure Names

Marks

All

Multiple

Color

Size

Label

Detail

Tooltip

Measure Names

Measure Values

Measure Values (2)

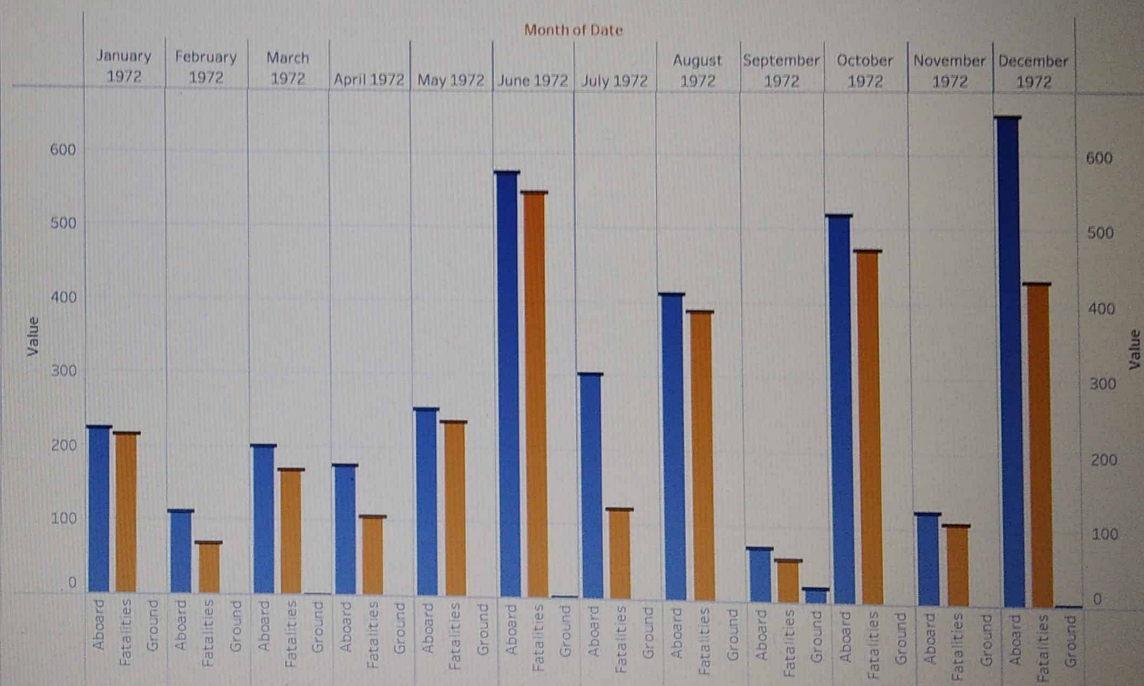
Measure Values

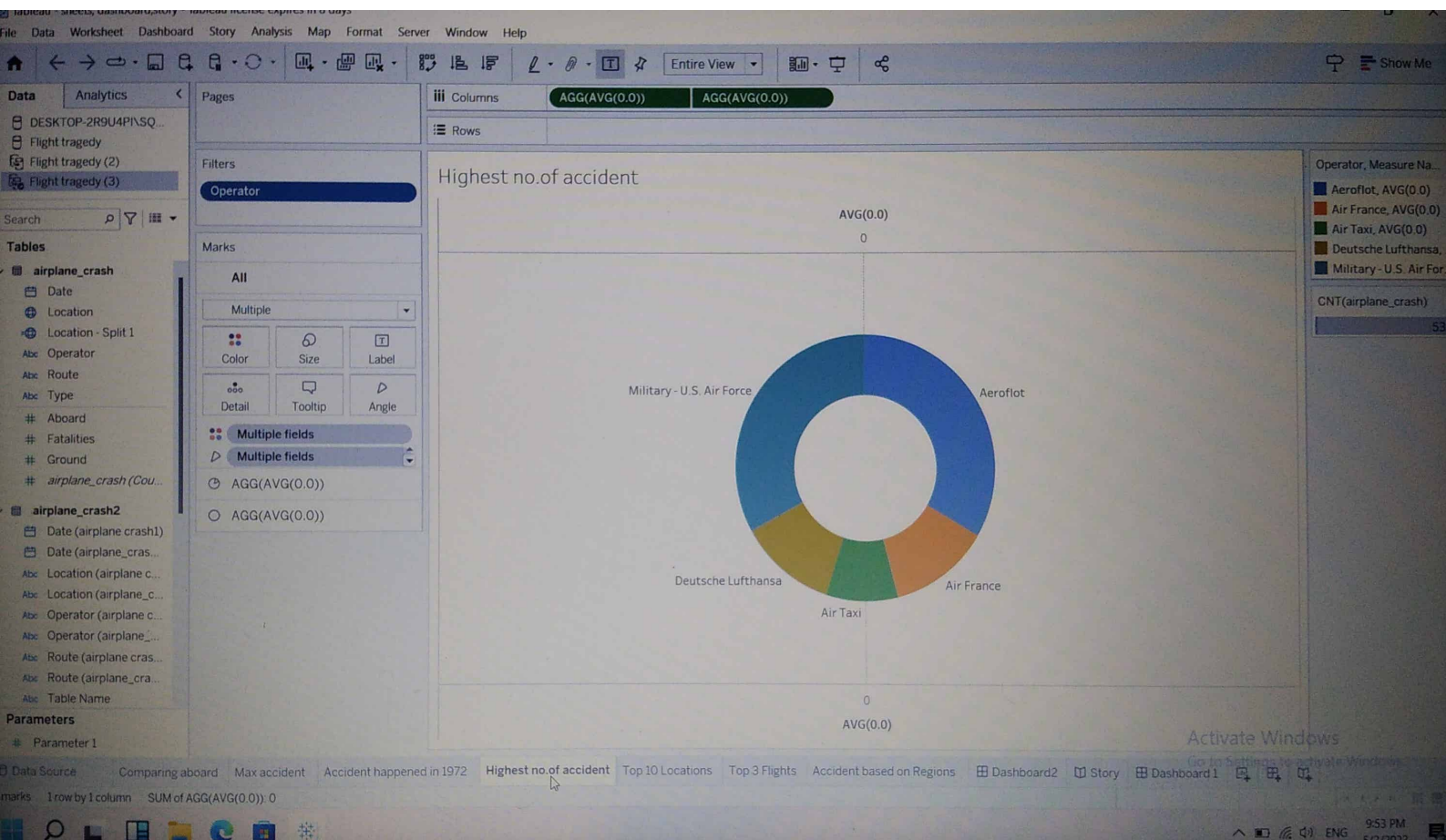
SUM(Aboard)

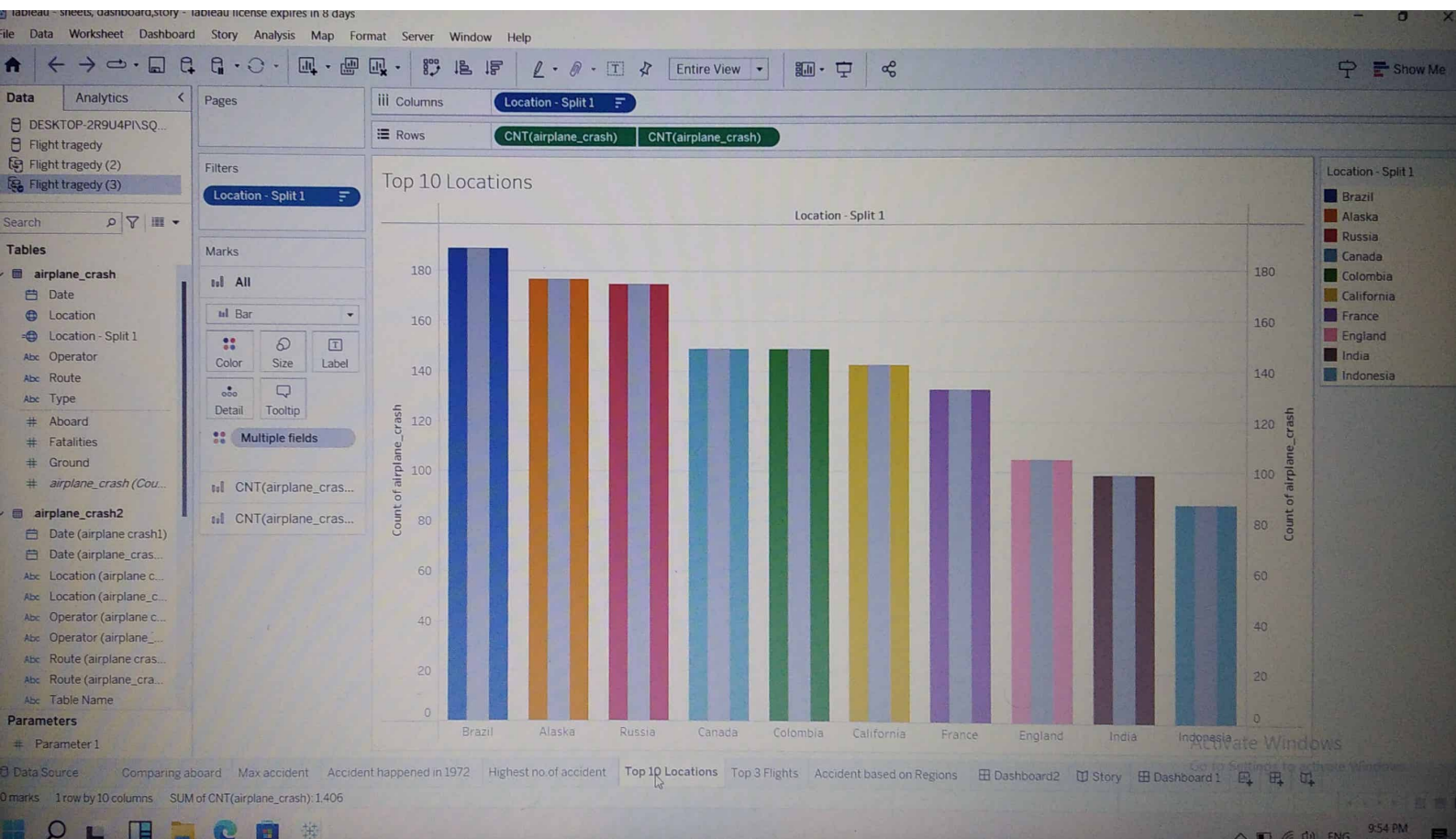
SUM(Fatalities)

SUM(Ground)

Accident happened in 1972







Data Analytics

- DESKTOP-2R9U4PI\SQ...
- Flight tragedy
- Flight tragedy (2)
- Flight tragedy (3)

Search

Tables

- airplane_crash
 - Date
 - Location
 - Location - Split 1
 - Operator
 - Route
 - Type
 - Aboard
 - Fatalities
 - Ground
 - airplane_crash (Cou...
- airplane_crash2
 - Date (airplane crash1)
 - Date (airplane_cras...
 - Location (airplane c...
 - Location (airplane_c...
 - Operator (airplane c...
 - Operator (airplane_...
 - Route (airplane cras...
 - Route (airplane_cra...
 - Table Name

Parameters

- Parameter 1

Pages

Columns Type

Rows CNT(airplane_crash) AGG(Neg count)

Filters

Type

Marks

All

Area

Color

Size

Label

Detail

Tooltip

Multiple fields

Multiple fields

CNT(airplane_crash)

AGG(Neg count)

Top 3 Flights



