



# I Like To...

**By the end of this lesson,  
you will be able to:**

- ▶ Identify different types of activities.
- ▶ Talk about activities you like.



1



eat vegetables

2



play video games

Look at the pictures!  
Place them into the correct categories.

They like to...



They don't like to...




3



Zipline

4



eat vegetables

What do you like to do? I like to \_\_\_\_\_.



What do they like to do? “They like to \_\_\_\_\_.”

go to the movies

barbecue

have a picnic

go to the beach

shop

go to the  
amusement park

Example



They like to go to the movies.

1



2



3



4



5





Look at the pictures. Are the sentences true ✓ or false ✗ ?

Example



They like to go to  
the movies. ✓



They like to  
barbecue.



They like to shop.



She likes to have  
a picnic.



We like to go to  
the park.



They like to go to  
the amusement  
park.

To talk about activities we like, we can use:

Subject + *like (s)* + to + verb

**Example**

He *likes* to go to the beach.

**Now You Try!**

Use the verbs to complete the phrases.

I like to go to the beach.

go

1. I like \_\_\_\_\_ to the movies.

go

2. John likes \_\_\_\_\_.

shop

3. We like \_\_\_\_\_.

barbecue

4. They like \_\_\_\_\_ to the amusement park.

go

5. Sam likes \_\_\_\_\_.

barbecue



Look at the pictures. What activities do they like to do?

Example



They like  
to barbecue.



shop

go to the movies

barbecue

have picnics

go to the beach

go to the amusement park



# Put it all Together

Look at the chart and answer the questions.

|        | go to the movies  | barbecue  | have a picnic  | go to the beach  | shop  | go to the amusement park  |
|--------|--|--|--|---|--|--|
| Samuel |                   |  |  |   |  |                           |
| Maria  |  |           |  |                  |  |  |
| Lucas  |  |  |                 |   |       |  |

Who likes to go to the movies?

Who likes to shop?

Who likes to barbecue?

Who likes to go to the amusement park?

Who likes to go to the beach?

Who likes to have a picnic?



Ask your classmate the question.

**Example**

Do you like to eat vegetables? → Yes, I like to eat vegetables.

- 1 Do you like to play video games?
- 2 Do you like to shop?
- 3 Do you like to hike in the mountains?
- 4 Do you like to go to an amusement park?
- 5 Do you like to go to the beach?

**Extra Credit**

Report what your classmate said! He/she likes ...







Read the story with your classmates. Then, answer the questions.




**Emma:** Let's eat pizza! I like to eat mushrooms on my pizza. 🍄

**Thomas:** Eww! I don't like to eat mushrooms. I like 🍬 🍬 gummy bears on my pizza.



**Emma:** No way! I don't like to eat gummy bears on my pizza. I like to eat peppers on my pizza. 🌶️



**Thomas:** No, no, no, I don't like to eat peppers on my pizza! I like to eat cookies on my pizza.

**Emma:** Cookies?! 🍪

**Thomas:** Yes!



**Emma:** Okay! Let's have one pizza. Half with mushrooms and peppers and half with gummy bears and cookies.


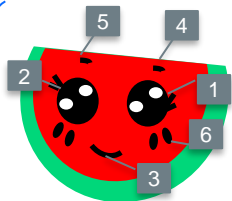
**Thomas:** Perfect!

- ① What pizza does Emma like to eat?
- ② What pizza does Thomas like to eat?
- ③ Do you like to eat pizza with gummy bears on it?
- ④ What pizza do you like to eat?



Build a watermelon.

Each correct word = 1 part.



1

Roy \_\_\_\_\_ to eat hamburgers.



2

I like to \_\_\_\_\_ at the mall.



3

They like to have a \_\_\_\_\_.



4

Tom likes \_\_ go to the beach.

5

They \_\_\_\_\_ to go to the movies.



6

We like to \_\_\_\_\_.





Let's review what we have learned today.

- Identify different types of activities.
- Talk about activities you like.

### Putting it all together:

①

Name the activities:

②

Make sentences with like:

Like + to + verb \_\_\_\_\_.

③

What do you like to do?



---



---