

Northwestern

Individual Report for STAT_210-0_20: Statistics for Social Sciences (Martha Eichlersmith)

Project Title: **Course and Teacher Evaluations CTEC Fall 2019**

Courses Audience: **143**

Responses Received: **112**

Response Ratio: **78.3%**

Report Comments

Course and Teacher Evaluations are intended solely for the use of faculty, staff and students of Northwestern University. Any reproduction, republication or redistribution of this site's content is prohibited without the express permission of Northwestern University.

For more information about the CTEC Guidelines please visit our website: <http://www.northwestern.edu/ctec/guidelines/index.html>

Creation Date: **Wednesday, December 18, 2019**



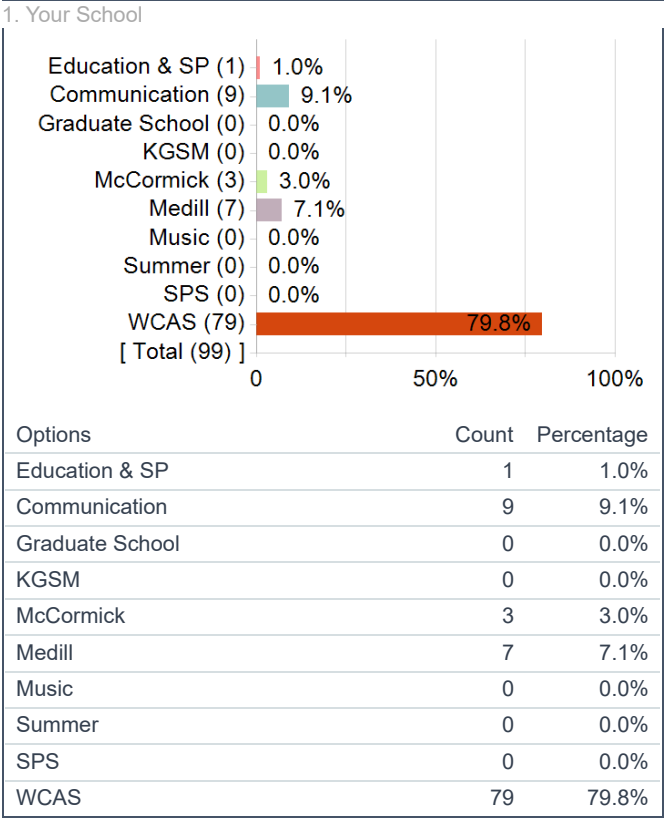
Northwestern University

Course Evaluations

Teaching Assistant	Course
Martha Eichlersmith	STAT_210-0_20: Statistics for Social Sciences

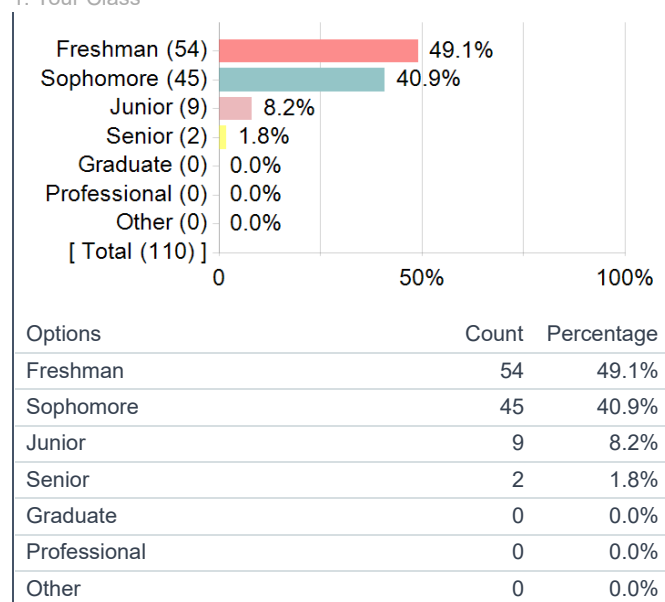
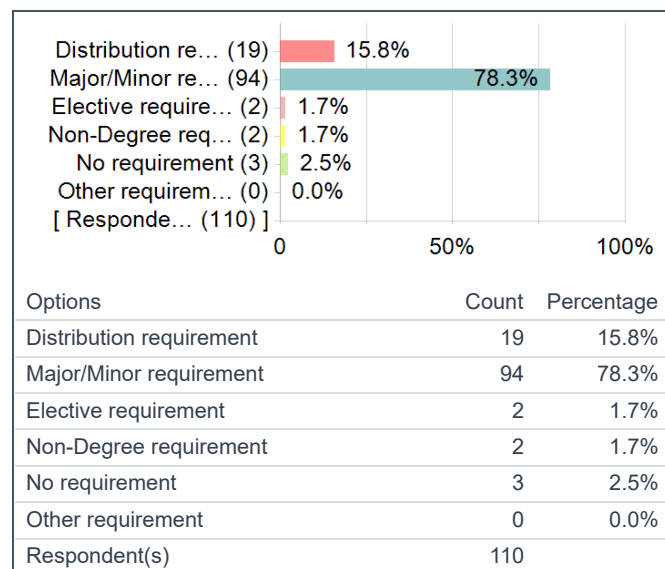
DEMOGRAPHICS

Your School



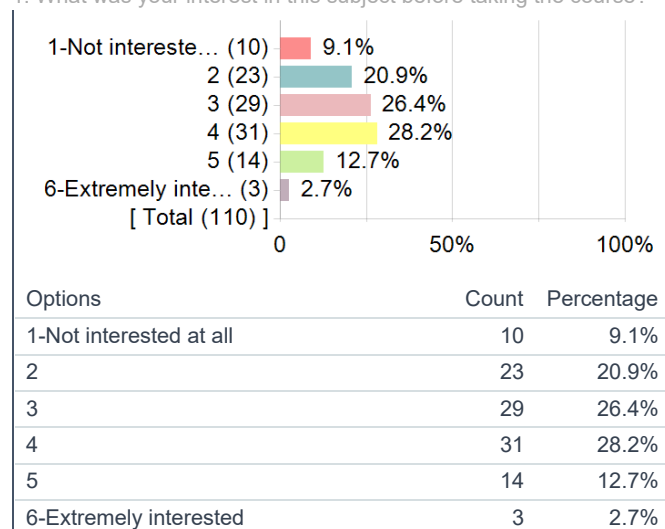
Your Class

1. Your Class

**What is your reason for taking the course? (mark all that apply)**

What was your interest in this subject before taking the course?

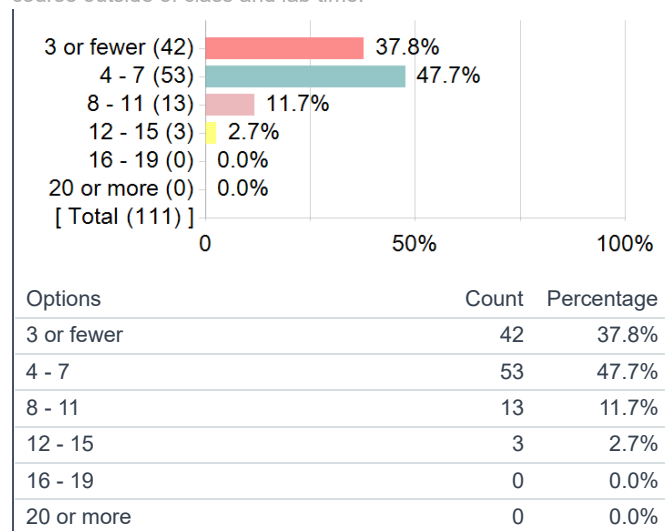
1. What was your interest in this subject before taking the course?



TIME-SURVEY QUESTION

Estimate the average number of hours per week you spent on this course outside of class and lab time.

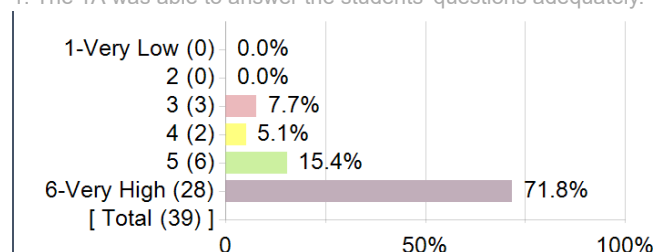
1. Estimate the average number of hours per week you spent on this course outside of class and lab time.



TA QUESTIONS

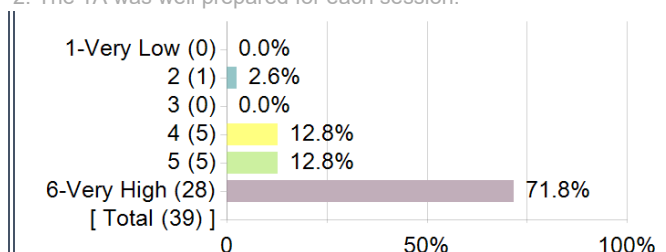
Please rate the TA on the following criteria:

1. The TA was able to answer the students' questions adequately.



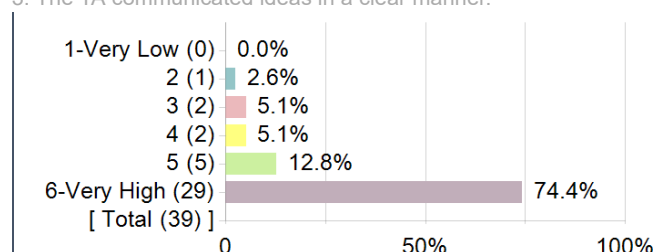
Options	Score	Count	Percentage
1-Very Low	1	0	0.0%
2	2	0	0.0%
3	3	3	7.7%
4	4	2	5.1%
5	5	6	15.4%
6-Very High	6	28	71.8%
Statistics		Value	
Response Count		39	
Mean		5.51	
Median		6.00	
Standard Deviation		0.91	

2. The TA was well prepared for each session.



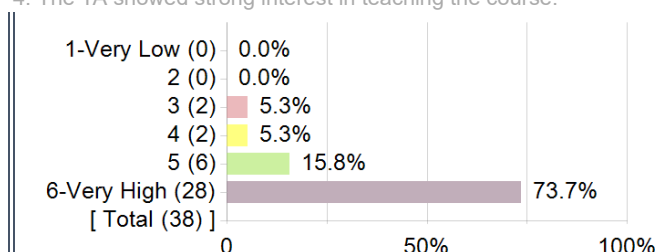
Options	Score	Count	Percentage
1-Very Low	1	0	0.0%
2	2	1	2.6%
3	3	0	0.0%
4	4	5	12.8%
5	5	5	12.8%
6-Very High	6	28	71.8%
Statistics		Value	
Response Count		39	
Mean		5.51	
Median		6.00	
Standard Deviation		0.91	

3. The TA communicated ideas in a clear manner.



Options	Score	Count	Percentage
1-Very Low	1	0	0.0%
2	2	1	2.6%
3	3	2	5.1%
4	4	2	5.1%
5	5	5	12.8%
6-Very High	6	29	74.4%
Statistics		Value	
Response Count		39	
Mean		5.51	
Median		6.00	
Standard Deviation		1.00	

4. The TA showed strong interest in teaching the course.



Options	Score	Count	Percentage
1-Very Low	1	0	0.0%
2	2	0	0.0%
3	3	2	5.3%
4	4	2	5.3%
5	5	6	15.8%
6-Very High	6	28	73.7%
Statistics		Value	
Response Count		38	
Mean		5.58	
Median		6.00	
Standard Deviation		0.83	

OPEN-ENDED QUESTIONS

What are the primary strengths and weaknesses of the teaching assistant?

Comments
Very helpful and explained things clearly and very understanding.
Martha was AMAZING. she really helped me in office hours. she always explained things well in section, even when we had a ton to cover in a short amount of time. she was willing to help with anything and really made sure we understood the content. hands down best TA I've ever had.
She was very enthusiastic, no real weaknesses.
TA was awesome. Answered all questions that I had that were not able to get answered during lecture and was very reasonable.
AMAZING TA!! SO HELPFUL AND EXPLAINS EVERYTHING SO CLEARLY
I felt that Martha went through the section problems thoroughly and did so in a way that was clear but also allowed us to get through all of them in the 50 minutes. The way she explained the problems was really helpful and methodical which helped a lot on the exams.
Confident teaching, clear and understanding.
Martha was so helpful. In section, she went over concepts in a clear manner that helped me understand them better. She always helped with my specific questions when I went to office hours.
Martha was very helpful, knowledgeable, and nice! 10/10
Martha is an awesome TA and was very knowledgeable about stats and could explain virtually any concept in very simple ways
My favorite TA of this quarter! Martha was great in discussion section and made any unclear problem types make much more sense with her explanations. She was fantastic!!!!
Primary strengths were that she knew exactly how problems should be solved based on our professor's standards, but sometimes she was unsure how to answer some of our questions.
Loved Martha! She always was willing to help and did her best to explain advanced concepts in the discussions.
friendly, helpful