

Company Name

Aboitiz Equity Ventures Inc

Parent Company Name

No Parent Company

Country of Headquarters

Afghanistan

Oil & Gas Value Chain

MIDSTREAM

POWER

UPSTREAM

Upstream -
Production

Upstream -
Expansion

Upstream -
Exploration

Midstream

Power

Primary Business Sectors

Wholesale & Retail Trade
Water & Waste
Transportation
Transport
Services

Oil & Gas Subsectors

Gas Distribution
O&G Downstream
O&G E&P
O&G Equipment & Services
O&G Midstream

Rystad Upstream Industry Segment
E&P Company

Number of CDPQ-funded companies
on the 'Oil and Gas Exit List'

121

Company

Search

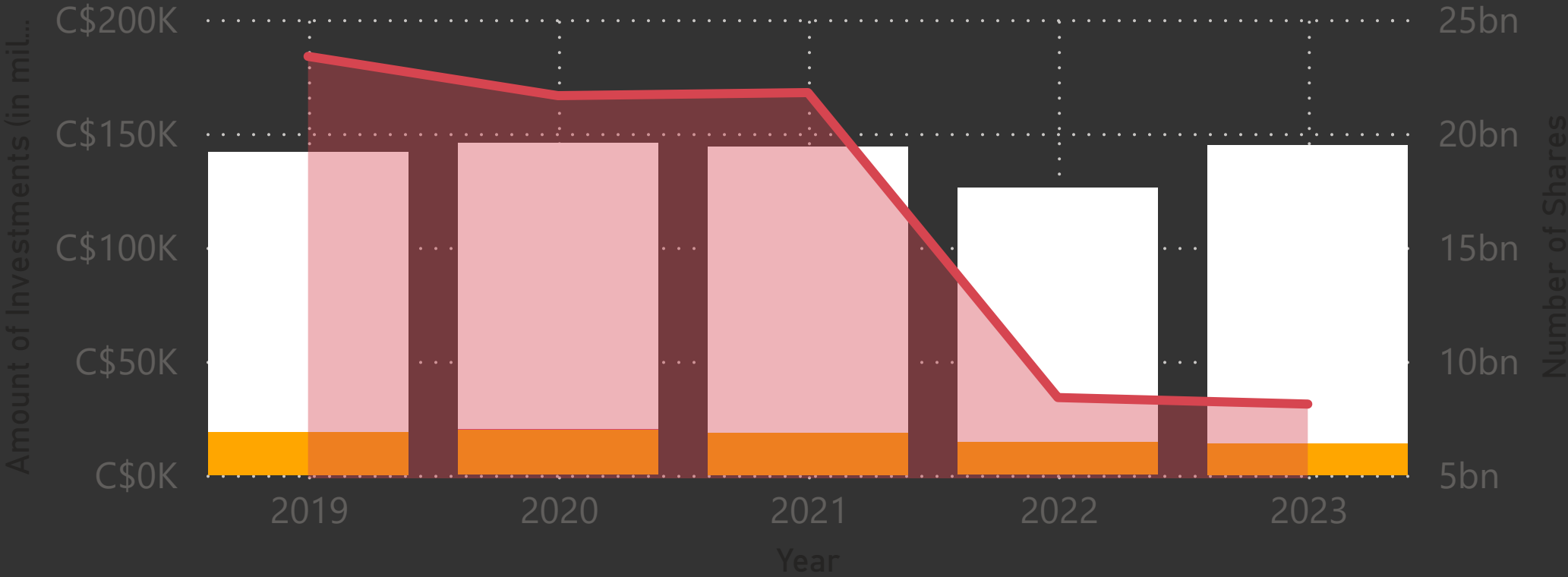
- ☐ Aboitiz Equity Ventures Inc
- ☐ AGL Energy Ltd
- ☐ Aker BP ASA

CDPQ INVESTMENTS IN SHARES OF PUBLICLY TRADED COMPANIES AND IN BONDS ISSUED IN PUBLIC MARKET

as at December 31 (fair value - in millions of dollars)

Amount of Investments in:

- Bonds
- Convertible Securities
- Shares
- Number of Shares



Year	Number of Shares	Amount of Shares (in mln)	Bonds	Convertible Securities	Total Investment
2021	21,777,008,935	C\$125,309.40	18,534.40	124.70	C\$159,371.60
WSP Global Inc	21,191,798	C\$3,891.40			C\$3,891.40
Alimentation Couche-Tard Inc	57,701,470	C\$3,058.20	412.40		C\$3,470.60
Alphabet Inc	741,266	C\$2,710.20			C\$3,442.00
CGI Inc	274,113,343	C\$66.00	68.80		C\$3,134.80
Intact Financial	18,337,644	C\$3,015.10			C\$3,015.10

Corporation Name

1011778 BC ULC / New Red Finance Inc

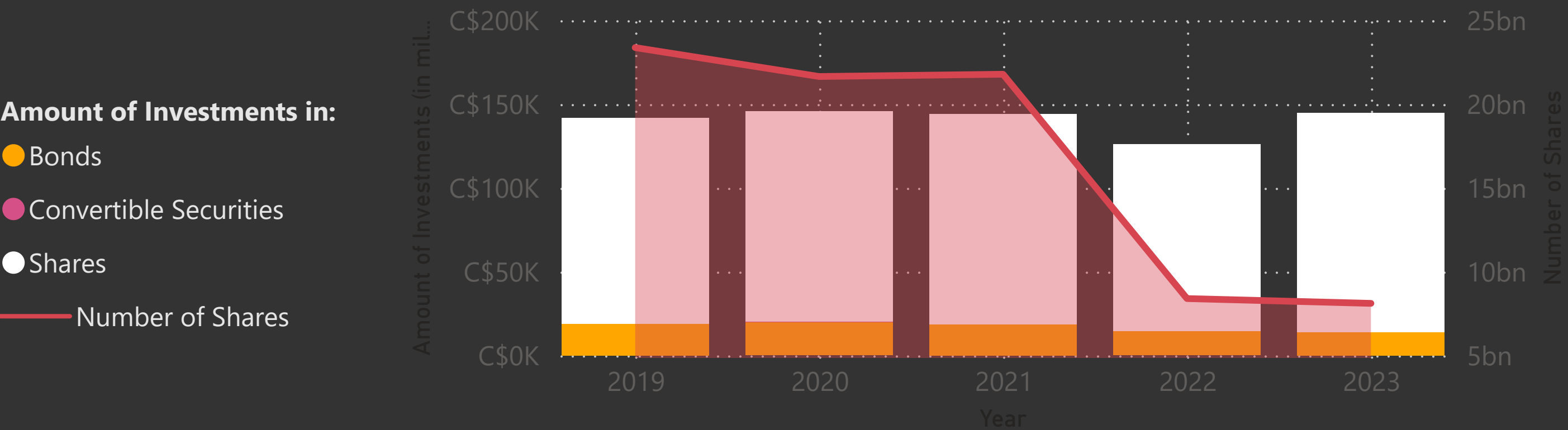
Corporations

Search

- ☐ 1011778 BC ULC / New Red Finance Inc
- ☐ 10X Genomics Inc
- ☐ 21Vianet Group Inc
- ☐ 360 DigiTech Inc
- ☐ 360 ONE WAM Ltd
- ☐ 360 Security Technology Inc
- ☐ 37 Interactive Entertainment Network Technology Group Co L...

CDPQ INVESTMENTS IN SHARES OF PUBLICLY TRADED COMPANIES AND IN BONDS ISSUED IN PUBLIC MARKET

as at December 31 (fair value - in millions of dollars)



Year	Number of Shares	Amount of Shares (in mln)	Bonds	Convertible Securities	Subtotal	Total Investment
2021	21,777,008,935	C\$125,309.40	18,534.40	124.70	C\$4,867.70	C\$159,371.60
WSP Global Inc	21,191,798	C\$3,891.40				C\$3,891.40
Alimentation Couche-Tard Inc	57,701,470	C\$3,058.20	412.40			C\$3,470.60
Alphabet Inc	741,266	C\$2,710.20			C\$1,978.40	C\$3,442.00
CGI Inc	274,113,343	C\$66.00	68.80			C\$3,134.80
Intact Financial Corporation	18,337,644	C\$3,015.10				C\$3,015.10
Alstom SA	65,367,765	C\$2,931.50				C\$2,931.50
Microsoft Corp	63,492,632	C\$697.30				C\$2,697.30



Revenue Analysis

Company

🔍 Search

☐ 1876 Resources LLC

RESET
COMPANY

1876 Resources LLC

Fossil Fuel Share of Revenue
(in %)

78.88%

Reporting Year

FY20-21

Oil & Gas Value Chain

MIDSTREAM

POWER

UPSTREAM

All CDPQ

Upstream - Production

Upstream - Expansion

Upstream - Exploration

Midstream

Power

Sources used for the dashboard:

- Global Oil and Gas Exit List (GOGEL) 2024. Retrieved from <https://gogel.org/>
- Caisse de dépôt et placement du Québec. (2019-2023). Annual Reports. Retrieved from <https://www.cdpq.com/en/performance/annual-reports>

Reputational Risk Projects

GOGEL links companies to selected reputational risk projects.

Company

🔍 Search

☐ 88 Energy Ltd

RESET
COMPANY

Project Risks

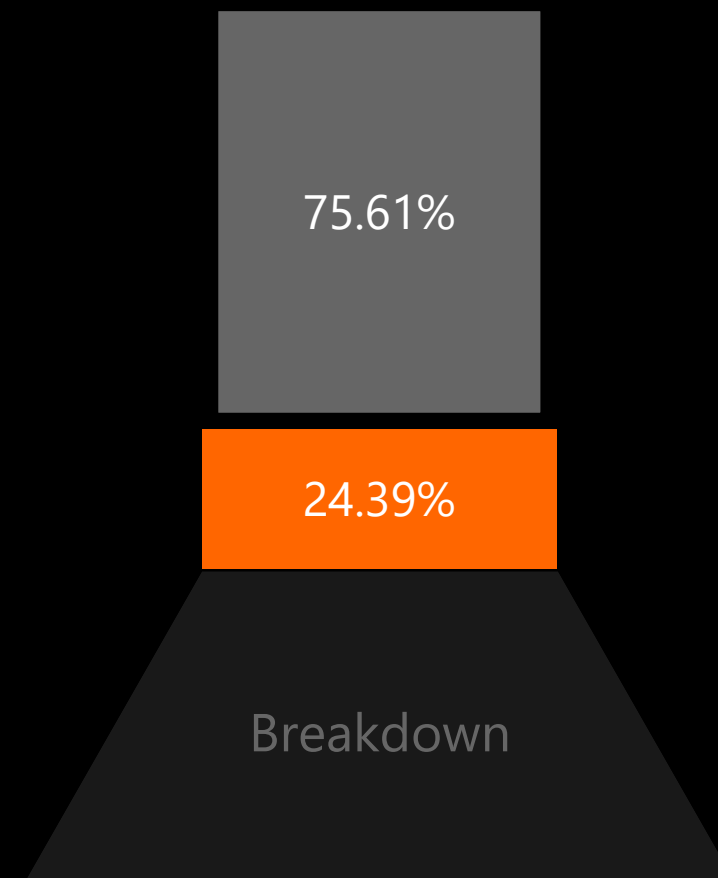
--	Conflict/Violence
Environmental Destruction	Litigation
Social Harm	

Project Names

--
Alberta Tar Sands
Alberta Tar Sands, Amazon Oil and Gas Drilling

Production method:

- Unconventional
- Conventional



Hydrocarbons Production in 2023 (Oil, Gas, Condensate, NGL)
(in mmboe - million barrels of oil equivalent)


60.84K

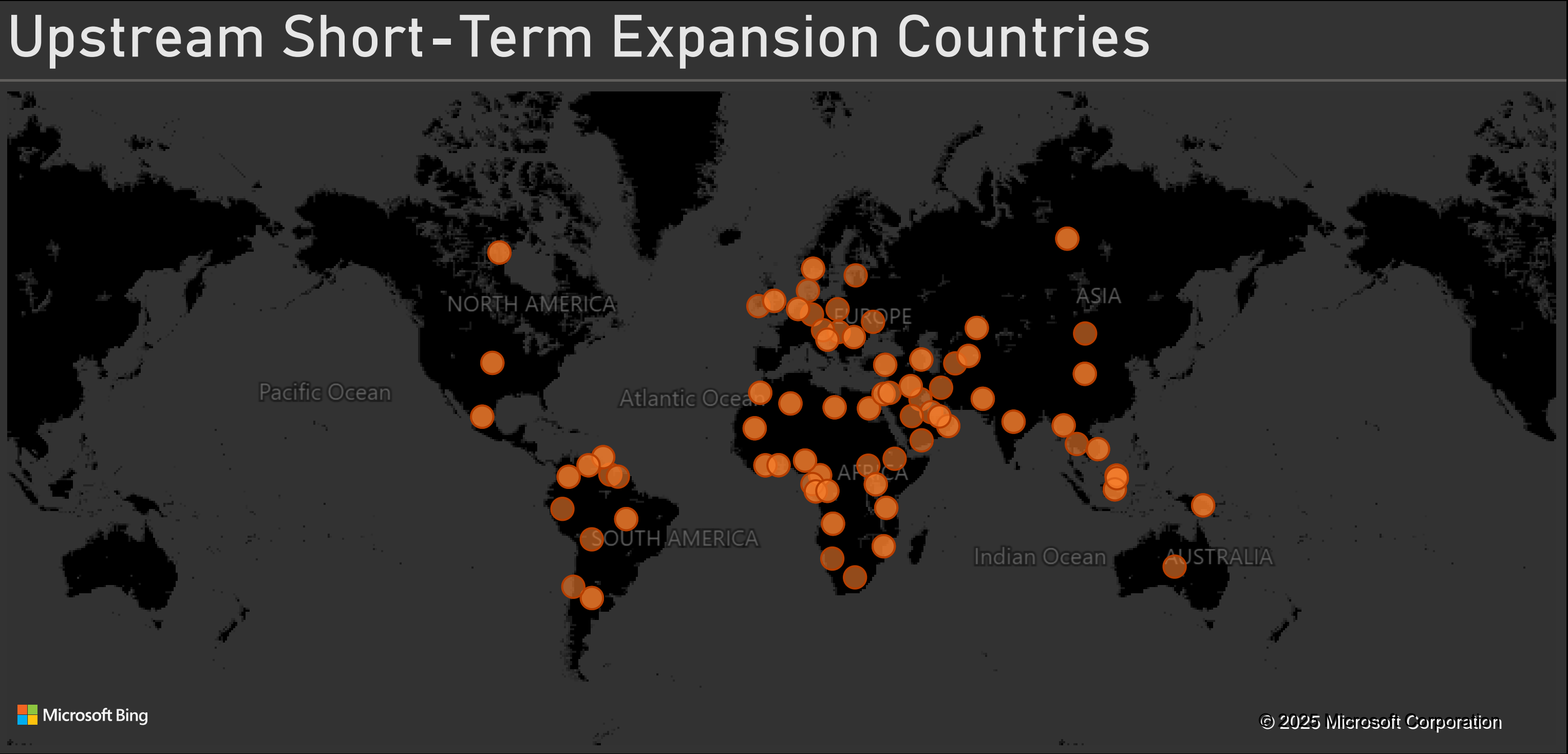
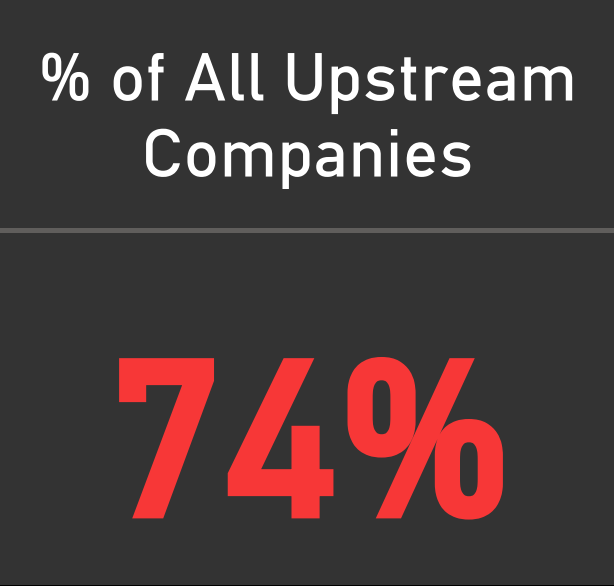
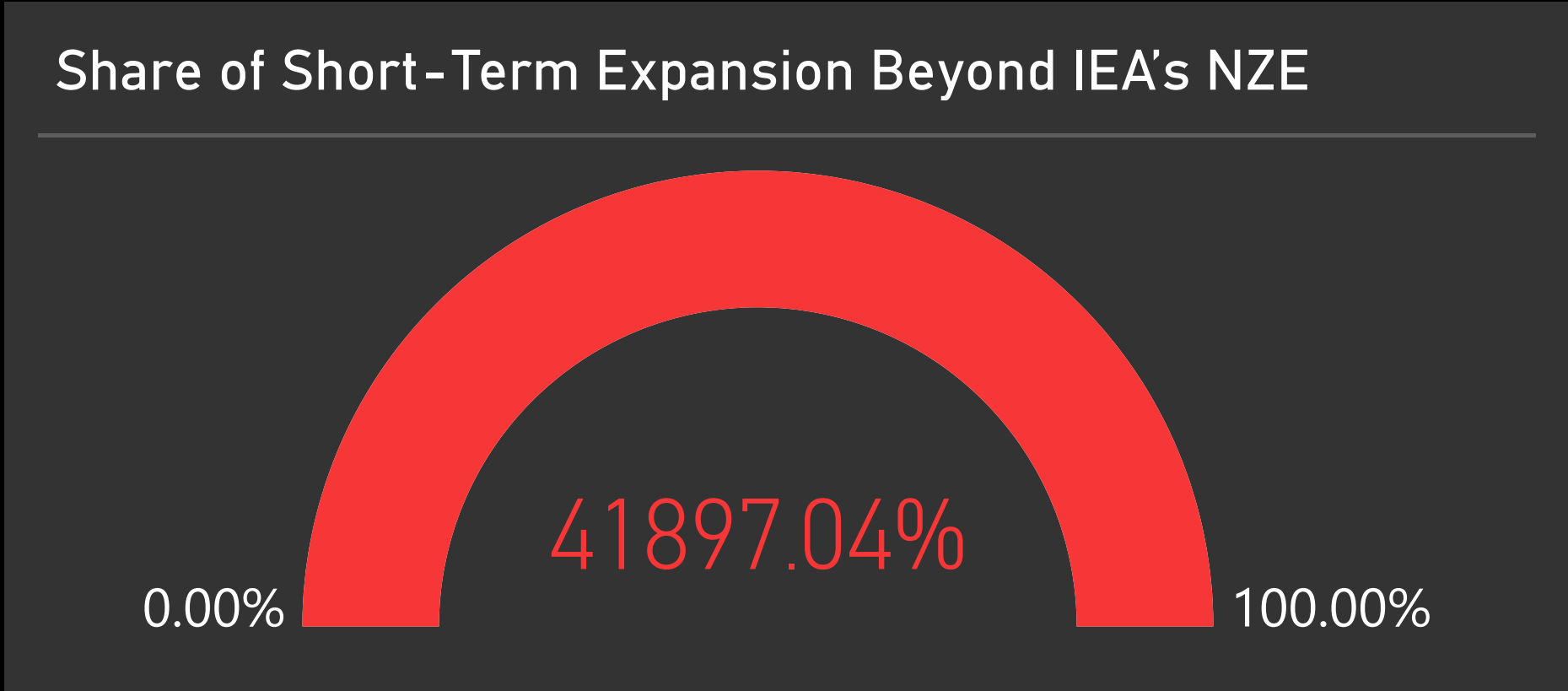
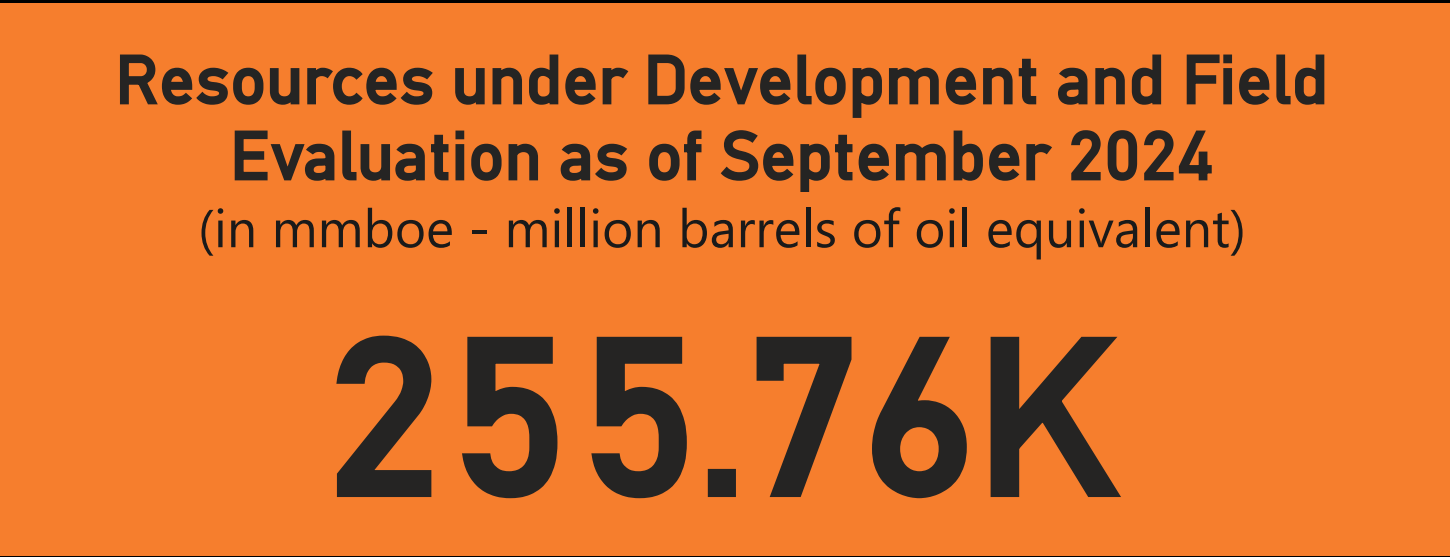

Average Hydrocarbons Production of GOGEL Companies
(in mmboe - million barrels of oil equivalent)

82.89

Extraction Method:

- Fracking
- Tar Sands
- Coalbed Methane
- Extra Heavy Oil
- Ultra Deepwater
- Arctic







UPSTREAM

Company

- ☐ 1876 Resources LLC
- ☐ 22 Resources LLC

RESET
COMPANY

PRODUCTION

EXPANSION

EXPLORATION

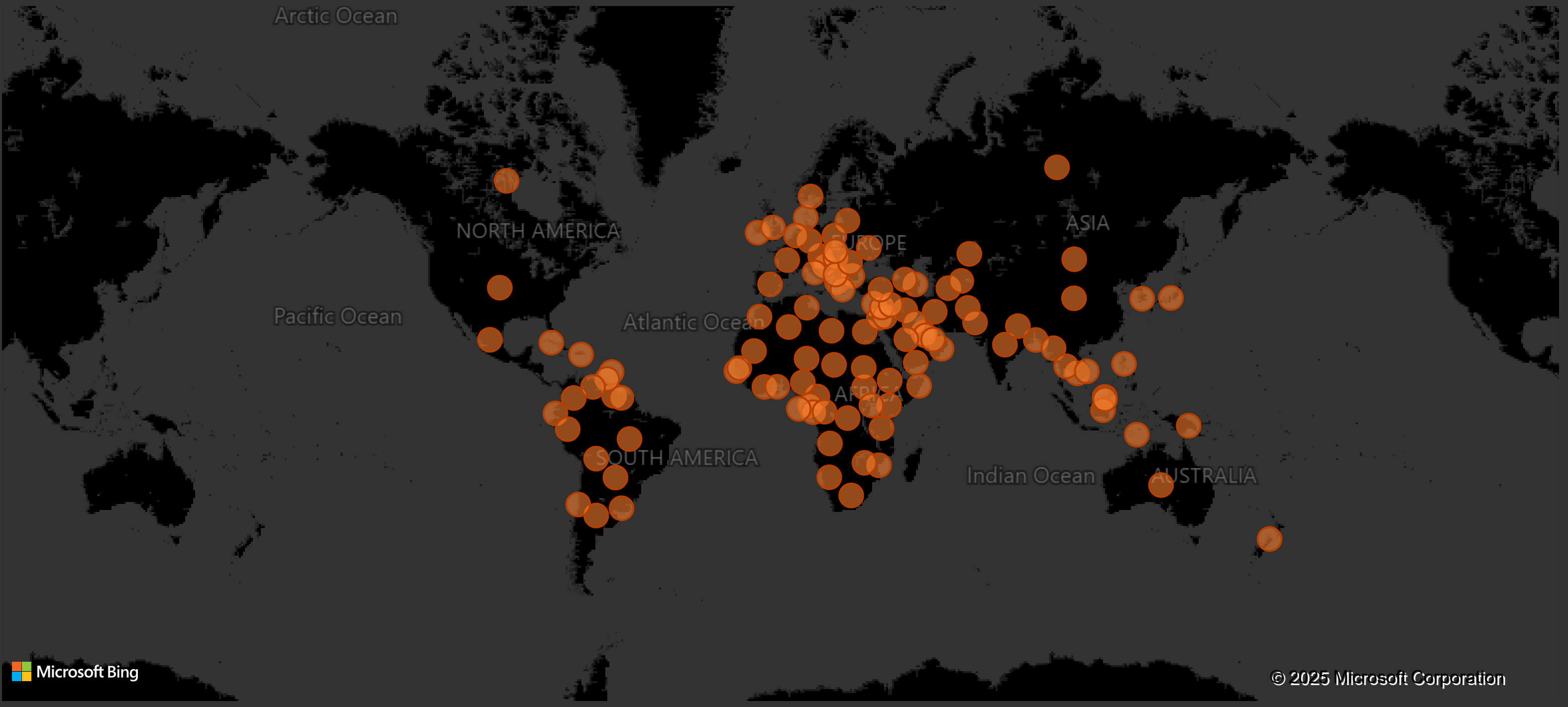
Companies Exploring in the Country:
Multiple or No Countries Selected



Company

- ☐ Zion Oil & Gas Inc
- ☐ Zibo Caijin Holdings Group Co Ltd
- ☐ Zhuhai Shenneng Hongwan Power Co Ltd
- ☐ Zhoushan Liuheng State-owned Assets Investment Management Co Ltd
- ☐ Zhongyou Xinxing Energy Industrial Group Company
- ☐ Zhongxing Tianheng Energy Technology (Beijing) Co Ltd
- ☐ Zhongshan Yongning Industrial Corporation

Exploration Countries





MIDSTREAM

Company

☐ 1876 Resources LLC

RESET
COMPANY

For the midstream subsector, GOGEL lists companies responsible for pipelines and LNG terminal capacity under development.

Length of Pipelines under Development
(in kilometers)

207.30K

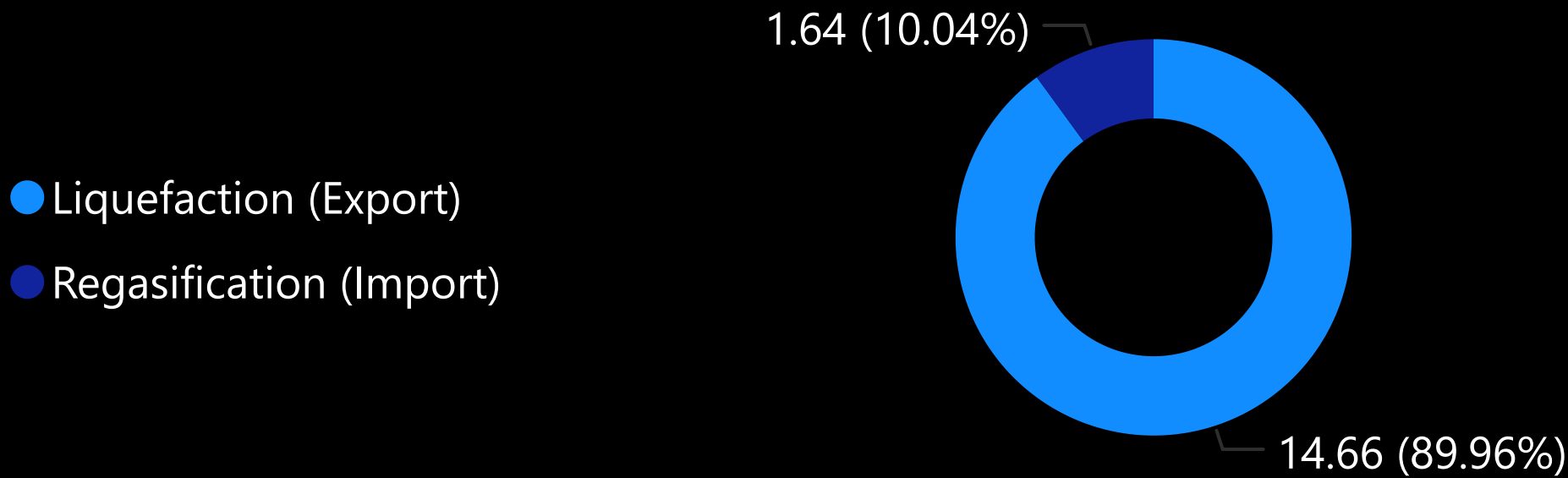
Average Length of Pipelines under Development
(in kilometers)

397.12

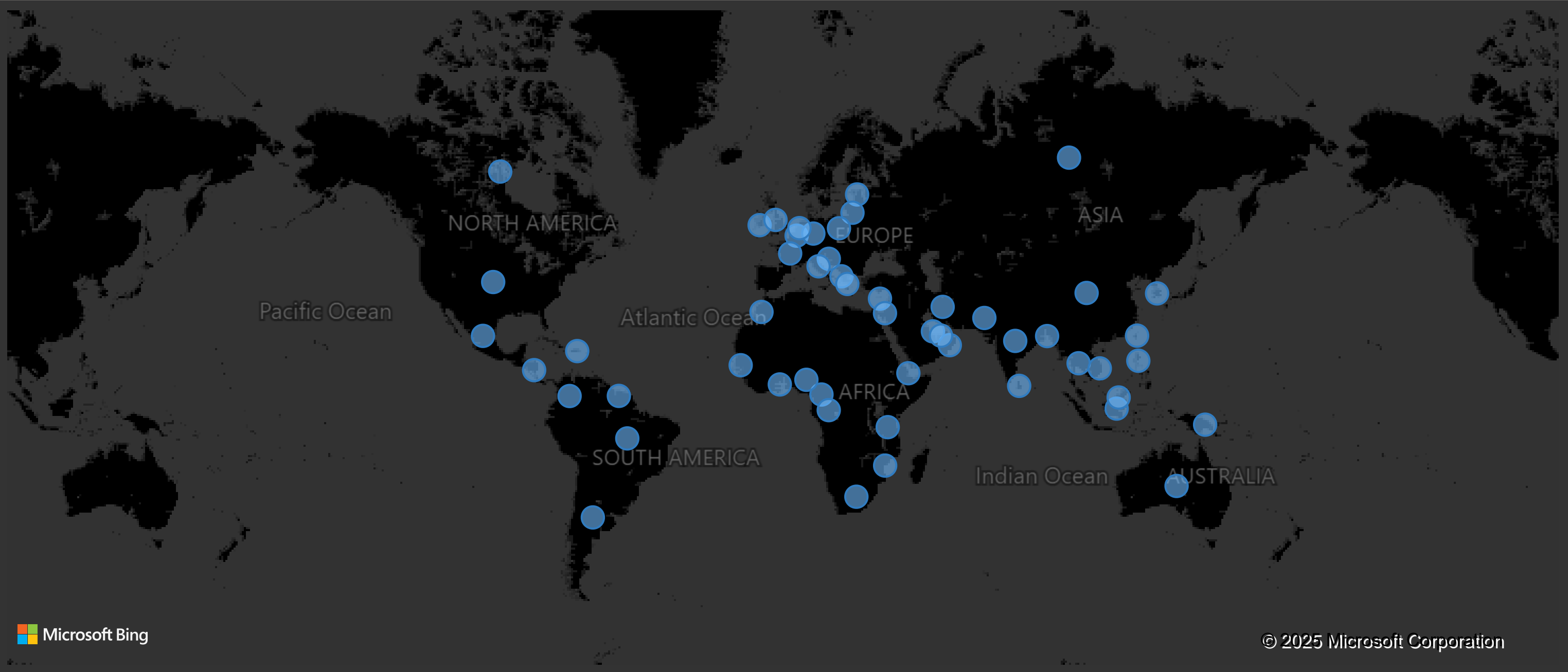
LNG Terminals - Total Capacity under Development
(in Mtpa)

2.31K

LNG Terminals - Capacity Breakdown:



LNG Expansion Countries





OIL & GAS POWER

Company

Search

☐ 8 Rivers Capital LLC

RESET
COMPANY

The O&G power section on GOGEL includes data on companies responsible for gas- and oil-fired power expansion projects.

O&G Power Capacity Expansion Countries



GAS-Fired Power Capacity
Expansion
(in MW)

845.08K

OIL-Fired Power Capacity Expansion
(in MW)

10.58K

Total Installed Fossil Fuel Power
Capacity (in MW)

3.11M

Fossil Fuel Share of Power Production
(in %)

26332.0%

Countries of Installed Fossil Fuel Capacity

