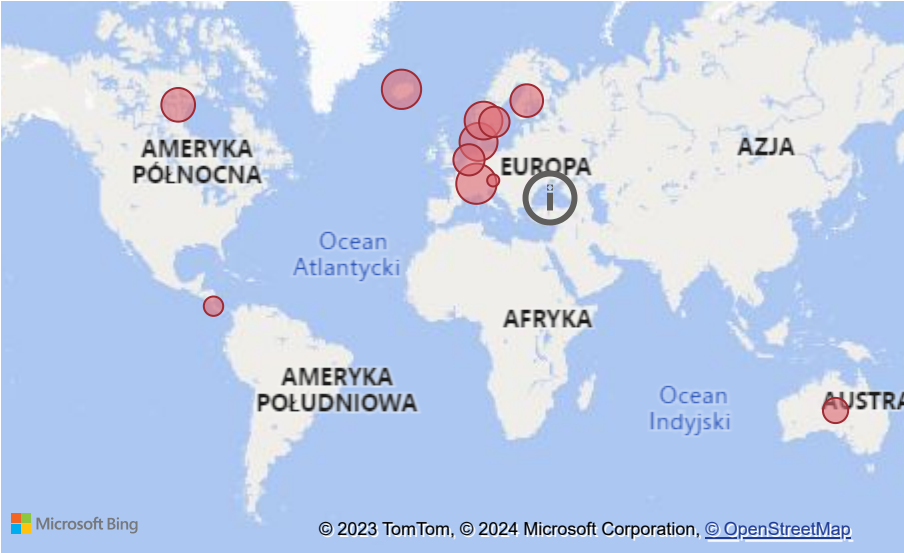


Analiza poziomu szczęścia na świecie

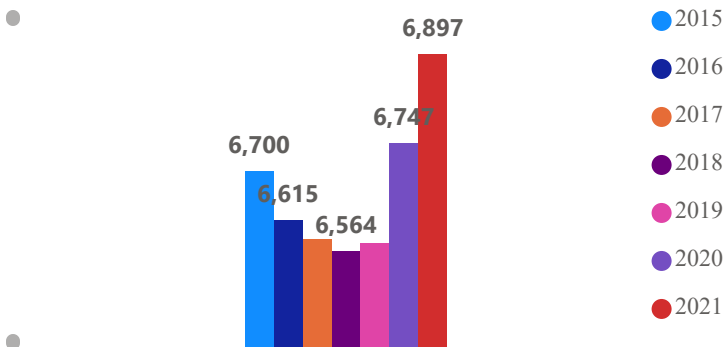
Country	2015	2016	2017	2018	2019	2020	2021
Finland	7,41	7,41	7,47	7,63	7,77	7,81	7,84
Denmark	7,53	7,53	7,52	7,56	7,60	7,65	7,62
Switzerland	7,59	7,51	7,49	7,49	7,48	7,56	7,57
Iceland	7,56	7,50	7,50	7,50	7,49	7,50	7,55
Netherlands	7,38	7,34	7,38	7,44	7,49	7,45	7,46
Norway	7,52	7,50	7,54	7,59	7,55	7,49	7,39
Suma	845,33	814,30	783,86	776,39	809,65	791,21	786,87

Country or region	Freedom to make life choices	GDP per capita	Healthy life expectancy	Generosity	Social support	Perceptions of corruption
Myanmar	0,58	0,68	0,43	0,60	1,17	0,18
Indonesia	0,54	0,90	0,52	0,48	1,22	0,02
Haiti	0,03	0,32	0,29	0,39	0,71	0,10
Malta	0,65	1,27	0,88	0,38	1,53	0,14
Syria	0,09	0,69	0,54	0,38	0,38	0,14
Suma	70,90	139,07	93,19	28,24	189,27	17,36

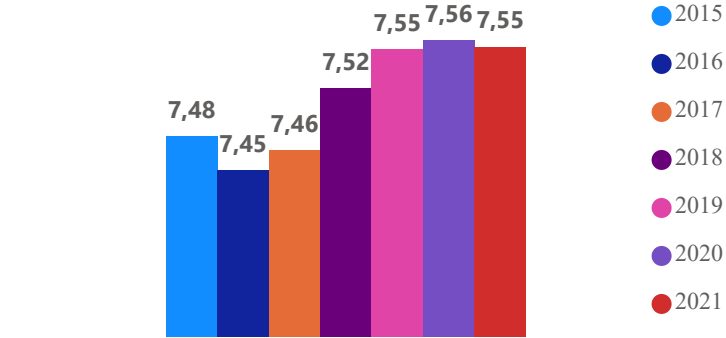
Najszczęśliwsze kraje na przestrzeni lat.



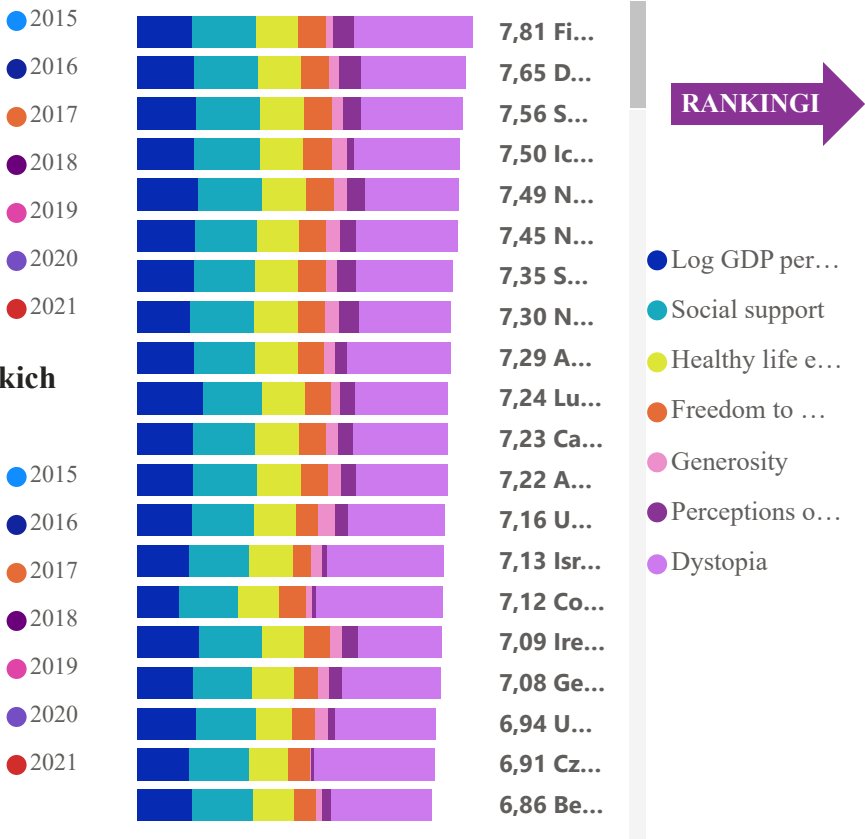
Średnia 10 najbogatszych krajów (2015-2021)



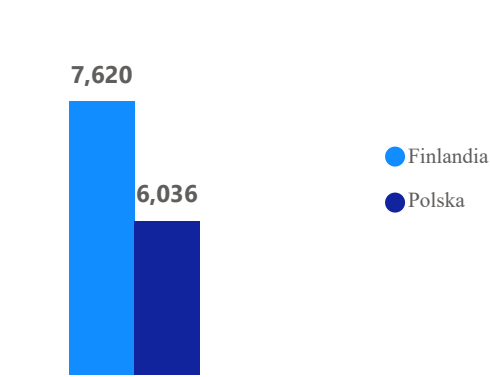
Średnia szczęścia w krajach Skandynawskich (2015-2021)




Ranking szczęścia 2020



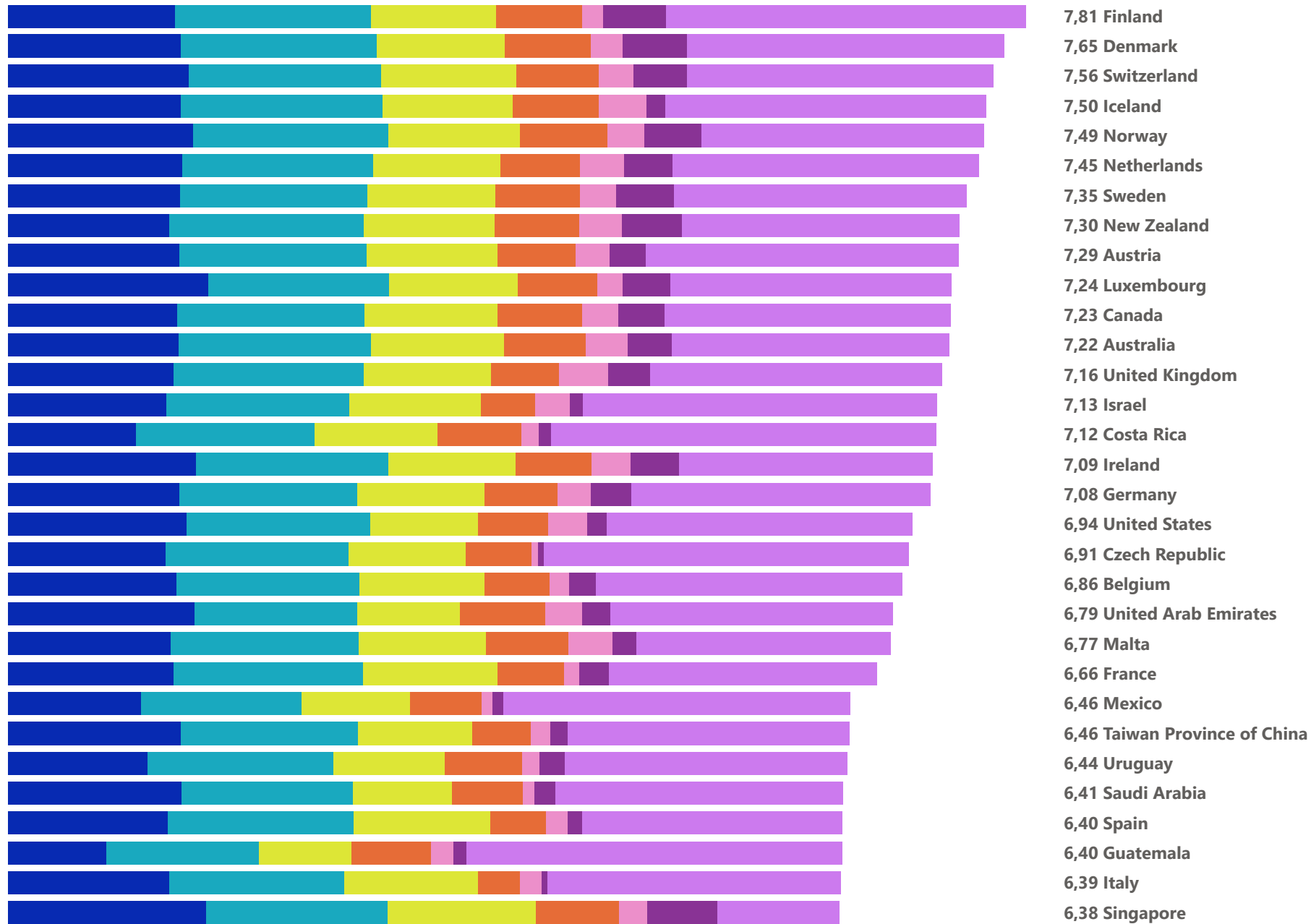
Porównanie średniej szczęścia dla Polski i Finlandii 2015-2021



Średnia wybranych czynników dla Finlandii i Polski

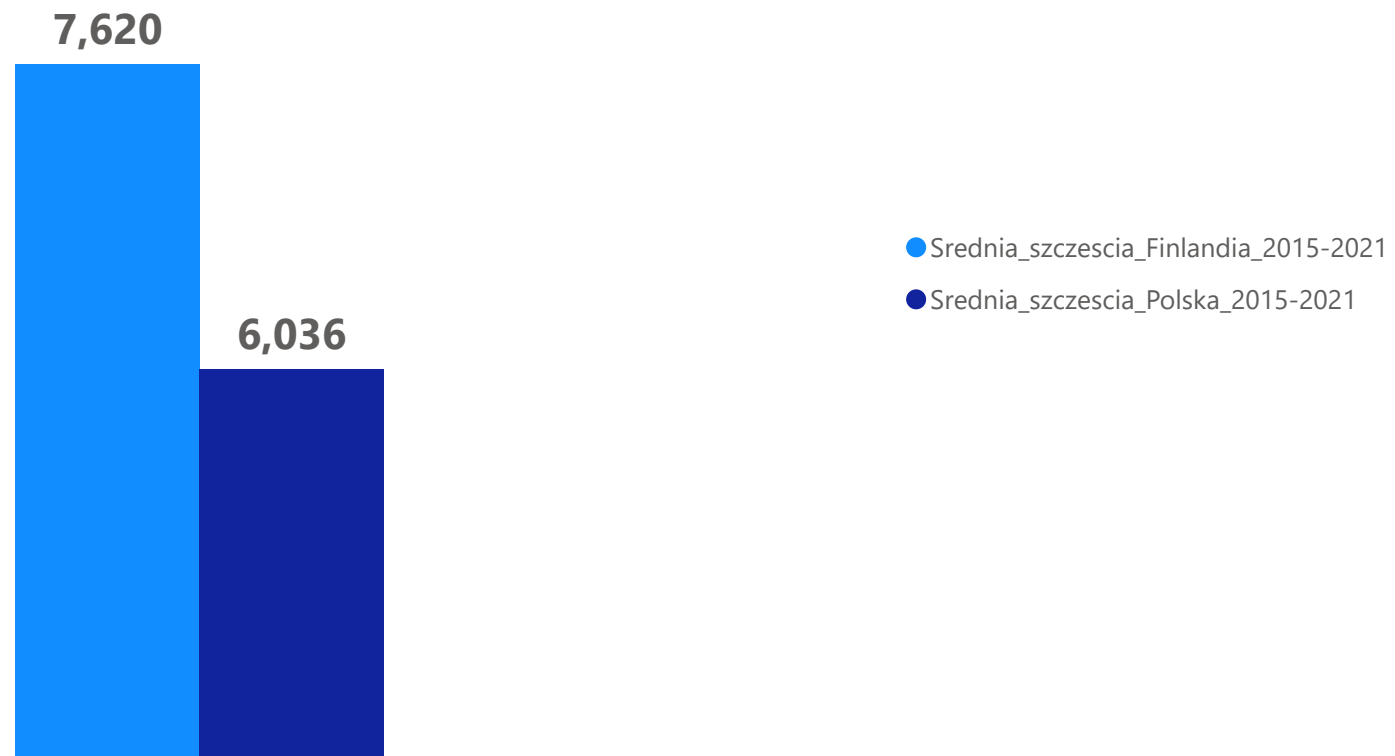


Ranking szczęścia 2020

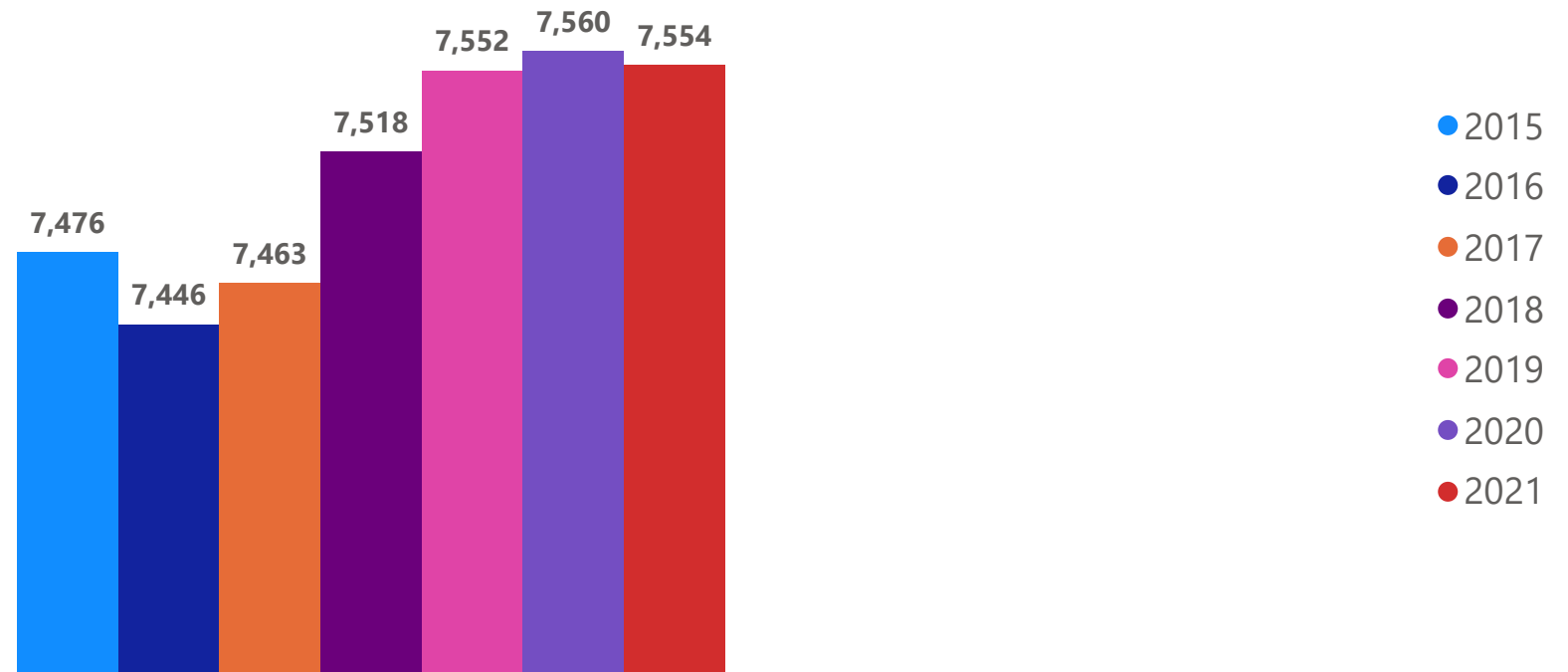


- Explained by: Log GDP per capita
- Explained by: Social support
- Explained by: Healthy life expectancy
- Explained by: Freedom to make life choices
- Explained by: Generosity
- Explained by: Perceptions of corruption
- Dystopia + residual

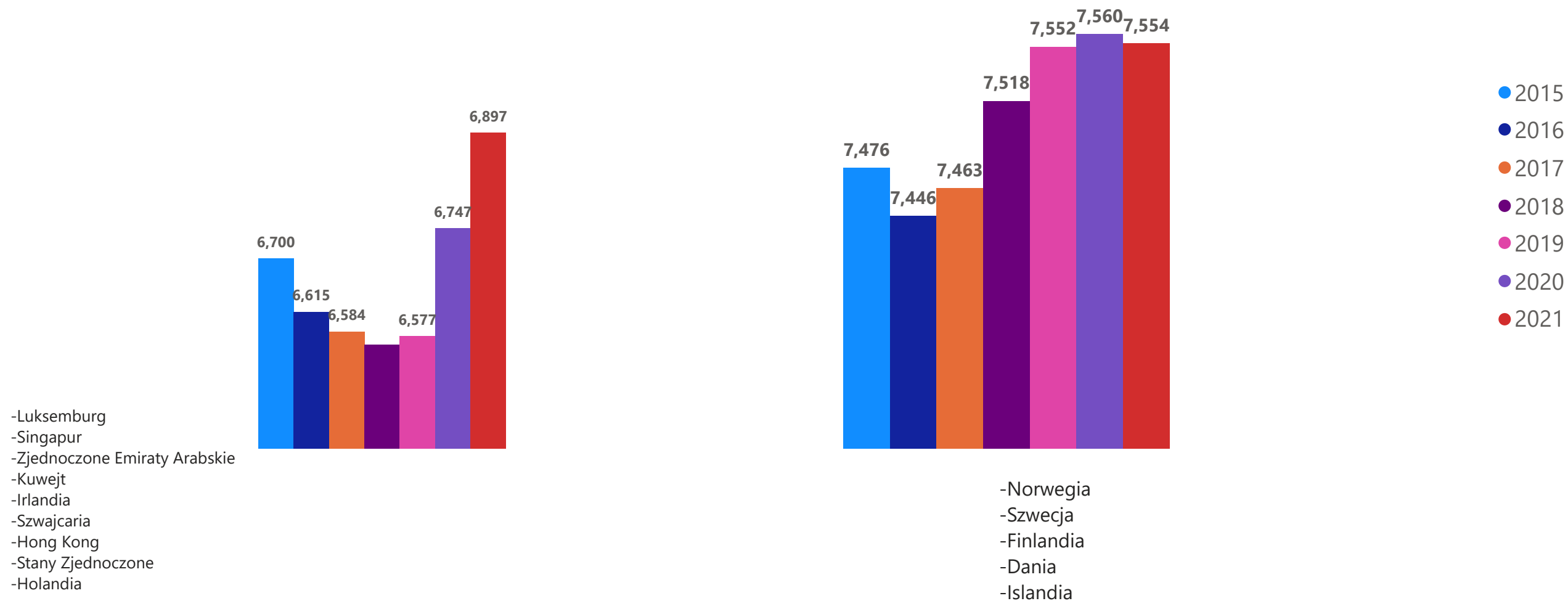
Porównanie Średniej szczęścia dla Polski i Finlandii 2015-2021



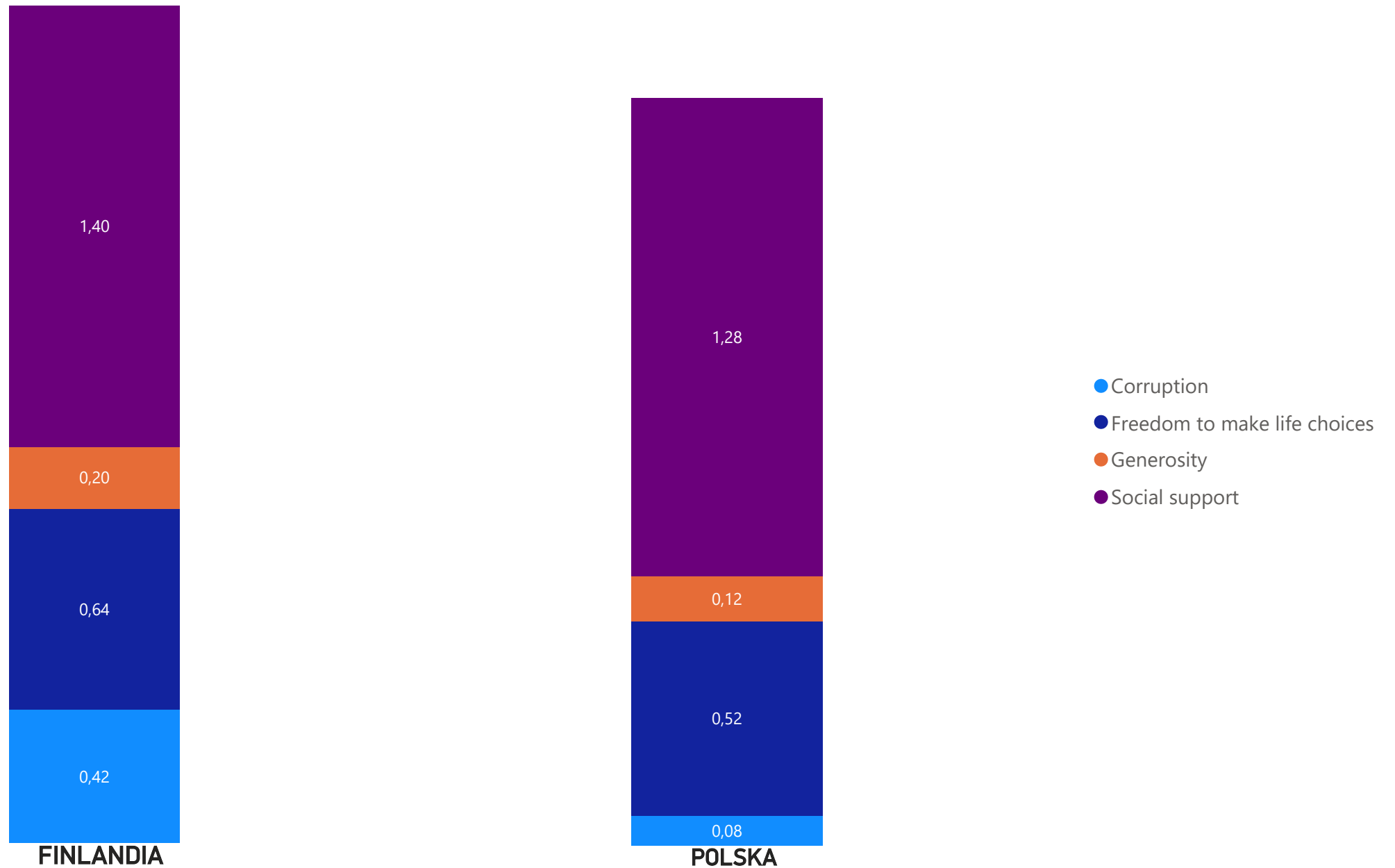
Średnia szczęścia w krajach Skandynawskich (2015-2021)



Średnia szczęścia w latach 2015 - 2021 dla 10 najbogatszych krajów w porównaniu do krajów Skandynawskich



Średnia wybranych czynników dla Finlandii Polski 2015-2021





Poziom szczęścia na przełomie lat pandemii

Country name, Country or region, Co...
Poland

Country or region	Score	Ranking2019
Finland	7,77	1
Denmark	7,60	2
Norway	7,55	3
Iceland	7,49	4
Netherlands	7,49	5
Switzerland	7,48	6
Sweden	7,34	7
New Zealand	7,31	8
Canada	7,28	9
Austria	7,25	10
Australia	7,23	11
Costa Rica	7,17	12
Israel	7,14	13
Luxembourg	7,09	14
United Kingdom	7,05	15
Ireland	7,02	16
Germany	6,99	17
Belgium	6,92	18
United States	6,89	19
Czech Republic	6,85	20
United Arab Emirates	6,83	21
Malta	6,73	22
Mexico	6,60	23
France	6,59	24
Taiwan	6,45	25
Chile	6,44	26
Guatemala	6,44	27
Saudi Arabia	6,38	28
Suma	843,51	1

Country name	Happiness Score	Ranking2020
Finland	7,81	1
Denmark	7,65	2
Switzerland	7,56	3
Iceland	7,50	4
Norway	7,49	5
Netherlands	7,45	6
Sweden	7,35	7
New Zealand	7,30	8
Austria	7,29	9
Luxembourg	7,24	10
Canada	7,23	11
Australia	7,22	12
United Kingdom	7,16	13
Israel	7,13	14
Costa Rica	7,12	15
Ireland	7,09	16
Germany	7,08	17
United States	6,94	18
Czech Republic	6,91	19
Belgium	6,86	20
United Arab Emirates	6,79	21
Malta	6,77	22
France	6,66	23
Mexico	6,46	24
Taiwan Province of China	6,46	25
Uruguay	6,44	26
Saudi Arabia	6,41	27
Suma	837,40	1

Country name	Happiness Score	Ranking2021
Finland	7,84	1
Denmark	7,62	2
Switzerland	7,57	3
Iceland	7,55	4
Netherlands	7,46	5
Norway	7,39	6
Sweden	7,36	7
Luxembourg	7,33	8
New Zealand	7,28	9
Austria	7,27	10
Australia	7,18	11
Israel	7,16	12
Germany	7,16	13
Canada	7,10	14
Ireland	7,08	15
Costa Rica	7,07	16
United Kingdom	7,06	17
Czech Republic	6,97	18
United States	6,95	19
Belgium	6,83	20
France	6,69	21
Bahrain	6,65	22
Malta	6,60	23
Taiwan Province of China	6,59	24
United Arab Emirates	6,56	25
Saudi Arabia	6,49	26
Spain	6,49	27
Italy	6,48	28
Suma	824,40	1