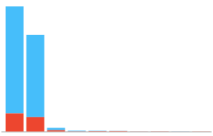
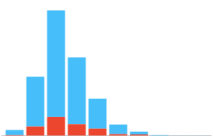
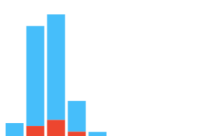
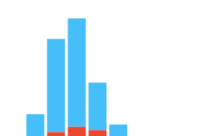
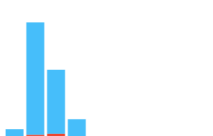
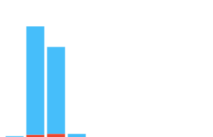



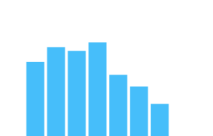




Name		Distribution	Center	Dispersion	Min.	Max.	Missing
N	glucose		81.9668	0.292276	40	394	388 (9%)
	heartRate		75.8789	0.158478	44	143	1 (0%)
	BMI		25.802	0.158113	15.54	56.8	19 (0%)
	diaBP		82.8935	0.143672	48	142.5	0 (0%)
	sysBP		132.352	0.166491	83.5	295	0 (0%)
	totChol		236.722	0.188344	107	696	50 (1%)
	BPMeds		0.0296296	5.72276	0.00	1	53 (1%)
	cigsPerDay		9.00309	1.32384	0.00	70	29 (0%)
	education		1.97895	0.515257	1	4	105 (2%)
	age		49.58	0.17	32	70	0 (0%)
C	TenYearCHD		0	0.426			0 (0%)
C	diabetes		0	0.12			0 (0%)

