


Graphic Coursework

LINGXIANG WANG 180114575

Keyboard Menu:


1. Press '1'/'2'/'3'/'4' to change the camera position.







2. Press 'left arrow'/'right arrow' to change the camera position in order.
3. Press 'Pause' to pause/continue the program.
4. Press 'C' to change the camera position automatically.

5. Press 'L' to change the light colour and skybox.





6. Press 'B'/'I'/'G' to make the hellknight attack/stand/walk.



7. Press 'W'/'A'/'S'/'D' to move the camera.
8. Press 'Shift'/'Space' to move the camera.
9. Press 'Escape' to exit.

YouTube Link: https://youtu.be/5hirt2_6x1A