



Markers ArUco - Calibração

1. Imprima em A4 (100% de escala) 2. Recorte cada marker 3. Meça: 50mm x 50mm 4. Cole em superfície plana



ID:0



ID:1




ID:2




ID:3




ID:4



ID:5



ID:6



ID:7