

Lesson 4 Origami

A Circle.

1. It isn't difficult to make a
 century
 samurai helmet out of paper.
2. Scissors and staplers are important
 papyrus
 tools in a classroom.
3. You must fold the
 edge
 introduce of the paper carefully.
4. The teacher will
 introduce
 tools origami to the students.

B Read and write.

Skills Tip

Words in parentheses () can give more information about something.

Make a Snowflake!



In the art of origami, paper objects can be made without using tools. Another kind of paper art is snowflake making.

All you need to make a paper snowflake is a square piece of paper (and scissors)!

The art of making paper snowflakes started over a century ago. Today, people in many countries make paper snowflakes (often to celebrate different winter holidays).

Paper snowflakes are usually made with white paper. The most popular paper snowflake has six sides (just like a real snowflake). Like a real snowflake, every paper snowflake is different from all the others.

To make a snowflake, you have to fold a piece of paper. You will also need scissors to cut the edges. So, get your paper and your scissors, and make some snowflakes!

1. What do you need to make a paper snowflake?

2. Why do people often make paper snowflakes?

C Write.

1. When did people start making paper snowflakes?
2. Can two real snowflakes be the same?
3. How many sides does the most popular paper snowflake have?

D Make a snowflake. Follow the steps.

Step 1




Fold a square piece of paper in half.

Step 2




Fold point A to point C.

Step 3



Fold point D to point B.

Step 4



Cut along the top to make a triangle.

Step 5



Cut shapes out of the edges.

Step 6



Open the snowflake carefully.

E Think and write.

If every student in your class makes a paper snowflake, will some of them look the same or will they all look different?

4 Wants and Needs

Lesson 1 Healthy Habits

A Do the puzzle.

Across →

1.



Down ↓

4.



2.



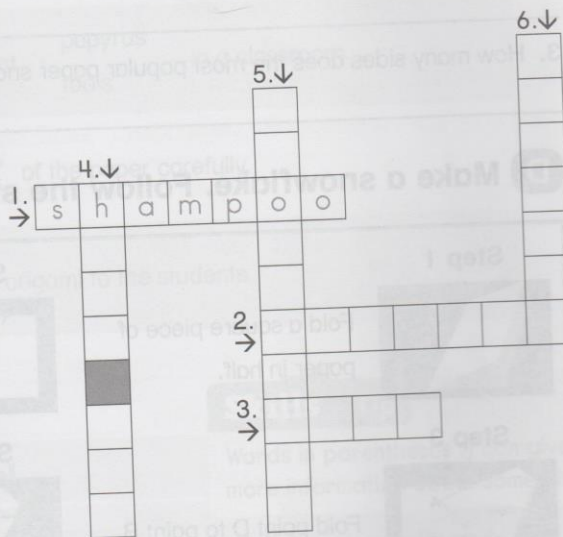
5.



3.



6.



B Write.

1.



He's been using this kind of _____ for
a long time.

2.

_____ she was five.



3.






_____ six months.

C Unscramble.



1. _____
store / I / because / the / I / to / went / bottle / a / wanted / cologne / of
2. _____
went / store / I / to / the / because / I / of / needed / shampoo / a / bottle
3. _____
because / went / I / store / to / I / the / gel / tube / wanted / a / hair / of

D Write.

1.  Why is he going to the store?
Because he wants a bottle of cologne.
2. _____ 
3.  _____
4. _____ 