



# REAL ESTATE DASHBOARD

Date

1/1/2022

4/1/2024

State, City, Street

All

Agency

All

Agents

All

Status of Properties

All

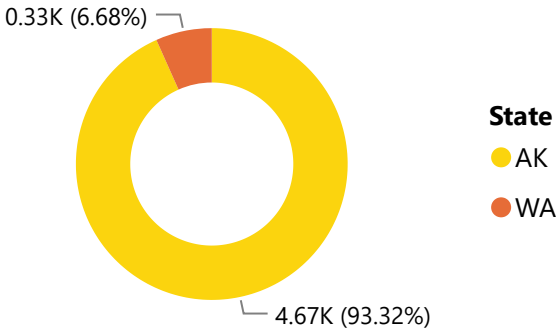
Referral

All

Property type

All

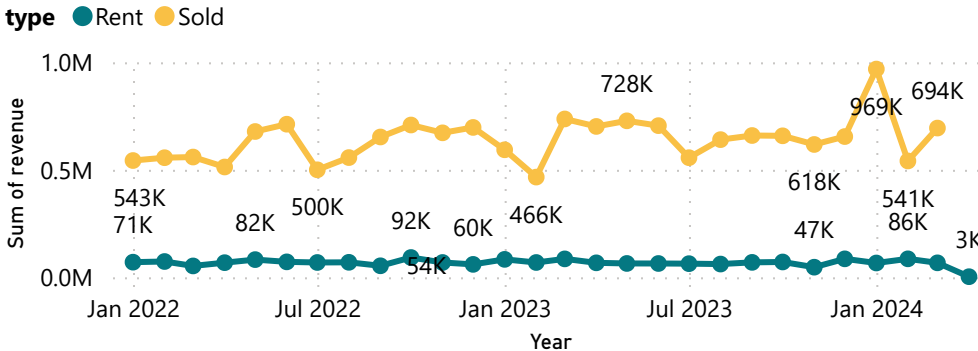
Count of Properties by State



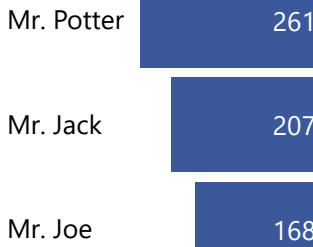
4999

Total Properties

Revenue by Year, Quarter, Month and type



Top 3 Agents-Unsold Properties



2M

Total Revenue

28%

% Sold Properties

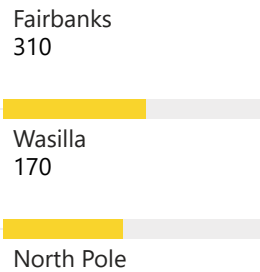
State

AK

City

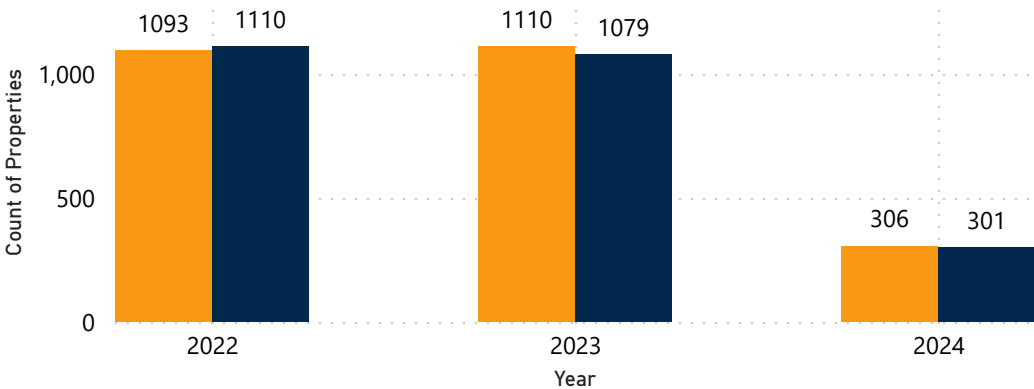
Count of property\_id  
1389

AK  
1389




Count of Properties by Year and Calls Vs Meetings

Calls Vs Meetings



Referrals	Count of Properties	Revenue
Website	1432	4892879
Social Media	1152	9639926
Marketplace	959	653917
Calls	706	3502375
Email	531	333816
Others	219	143041
Total	4999	19165954

Count of Properties by Agents



Year Build	Property type	Count of Properties
1990	CONDO	7
1990	LOT	67
1990	MANUFACTURED	2
1990	MULTI_FAMILY	4
1990	SINGLE_FAMILY	40
1991	CONDO	6
1991	LOT	45
1991	MULTI_FAMILY	6
1991	SINGLE_FAMILY	70
1991	TOWNHOUSE	1
Total		4999

15.38

Average of visits

183....

Average of days ...