


RETAIL PERFORMANCE DASHBOARD



Total Discount
\$50K

Total Sales
\$546K

Total Revenue
\$487K

Average Discount
10.85%

Month

Jan Feb Mar Apr May Jun Jul

Product Category

All

Sales Rep

All

Store Name

All

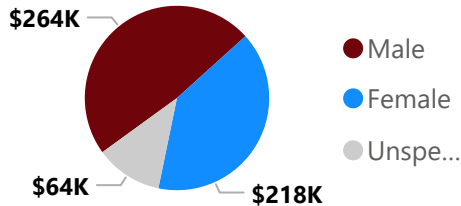
Age Analysis

All

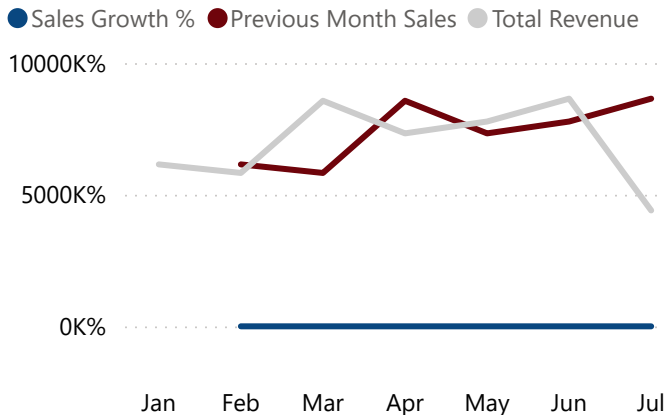
Region

All

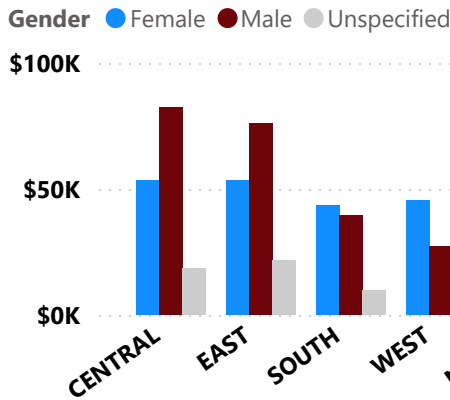
Total Sales by Gender



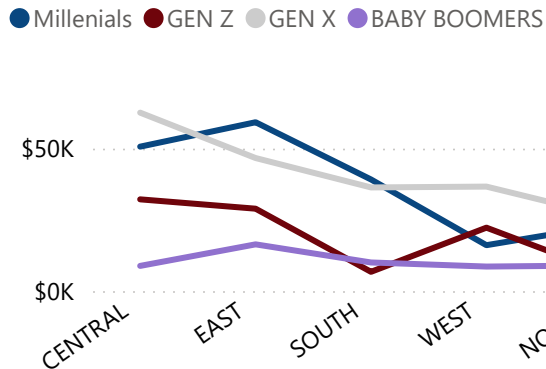
Monthly Sales Growth %



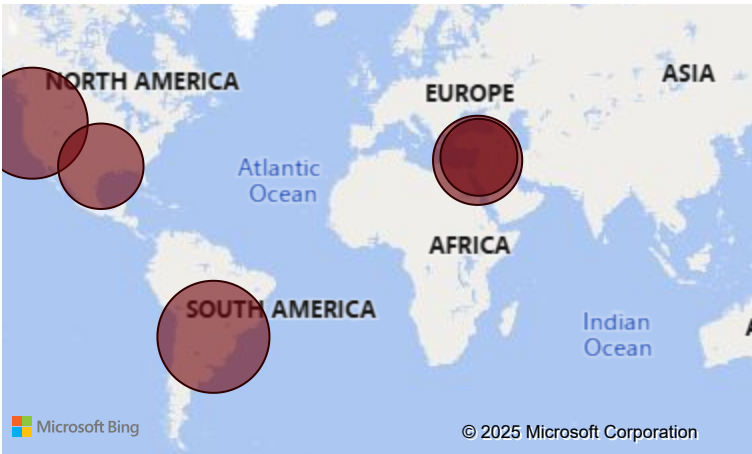
Sales Performance by Region and Gender



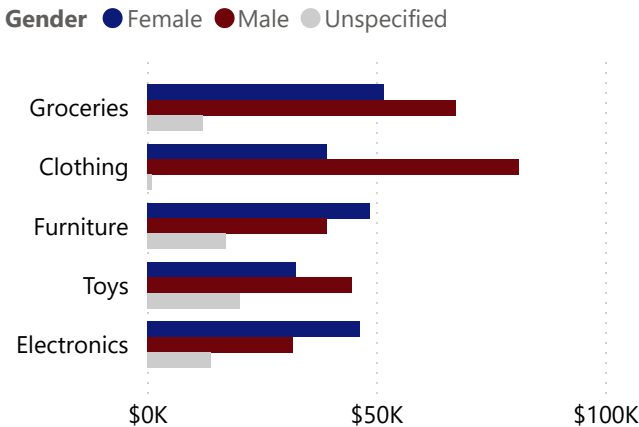
Regional Sales by Age Analysis



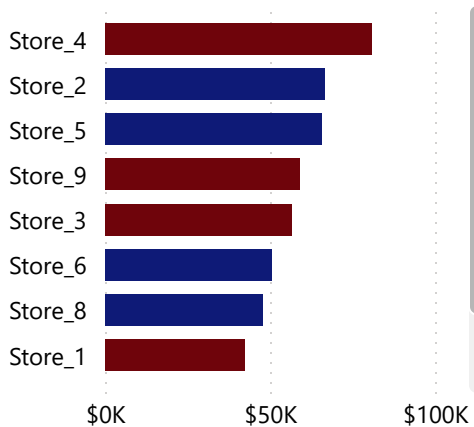
Regional Sales Map



Product Sales Distribution by Gender




Sales by Store Name



Sales by Sales Rep

Sales Rep	Sum of Total Sales
Ikeoluwa Adebowale	\$51,342
Hannah Oladipo	\$41,835
Omope Oyinnijesu	\$37,464
Christopher Omoh	\$35,740
Oyewole Oluwasegun	\$31,835
Warren O.	\$31,393
Onisokumen Egwu	\$30,983
Tunde Bakare	\$30,885
Deborah Okechukwu0	\$28,345
Bolade Agboola	\$28,250
Benson David	\$25,149
Oluwafemi Adeboye	\$24,366
Total	\$546,488

RETAIL PERFORMANCE DASHBOARD



Total Discount
\$50K

Total Sales
\$546K

Total Revenue
\$487K

Average Discount
10.85%

Month

Jan	Feb	Mar	Apr	May	Jun	Jul
-----	-----	-----	-----	-----	-----	-----

Product Category
All


Sales Rep
All

Store Name
All

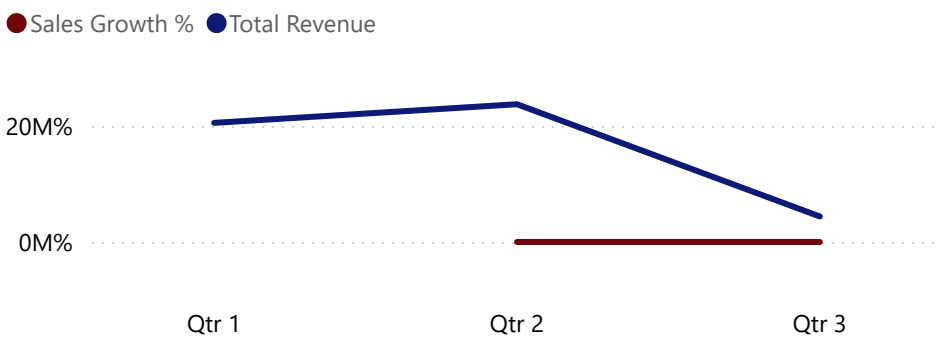
Age Analysis
All

Region
All

Sales by Product Category

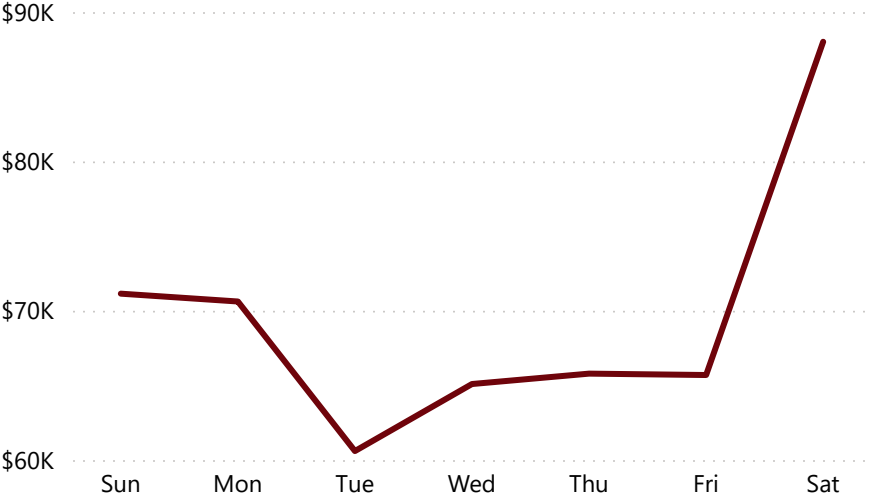


Quarterly Sales Growth %

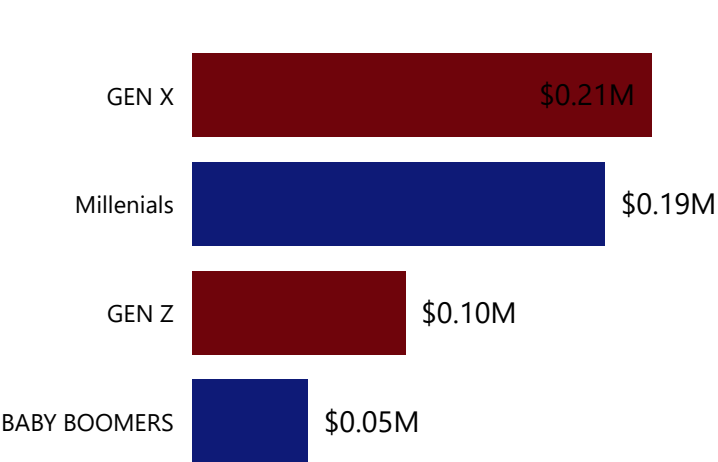


Store Name	Sum of Total Sales	Sum of Quantity Sold
Store_4	\$80,688	322
Store_2	\$66,369	293
Store_5	\$65,699	211
Store_9	\$58,820	255
Store_3	\$56,391	187
Store_6	\$50,482	181
Store_8	\$47,641	145
Store_1	\$42,176	153
Store_7	\$40,732	162
Total	\$546,488	2102

Daily Trend By Revenue



Sales by Age Bracket



Product Rank by Product Name

