

Sales Overview

Year

2019202020212022>

MonthShort

JanFebMarAprMayJunJulAugSepOctNovDec

City

All

Product Subcategory Name

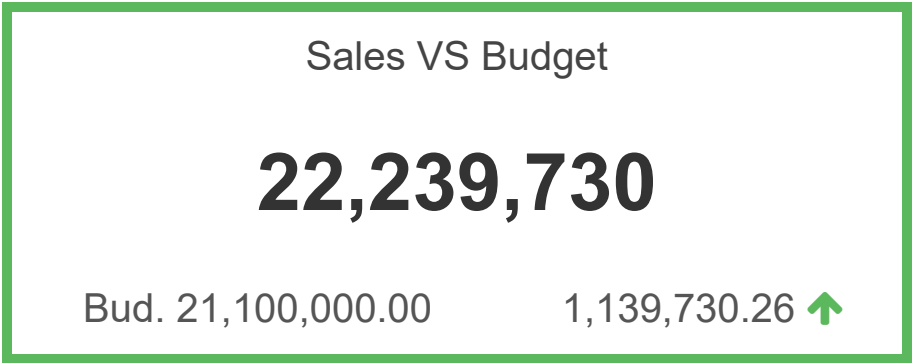
All

Product CategoryName

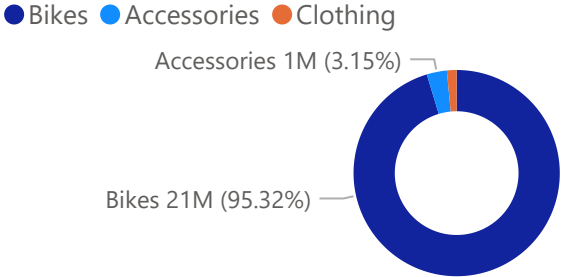
All

Product Name

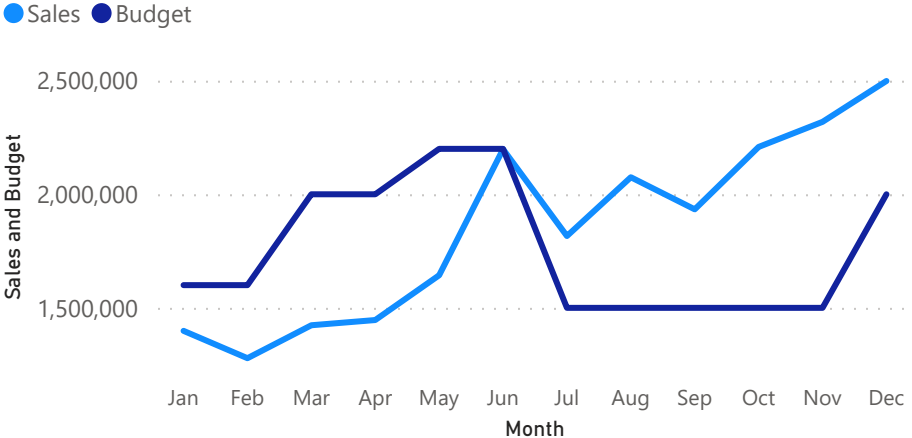
All



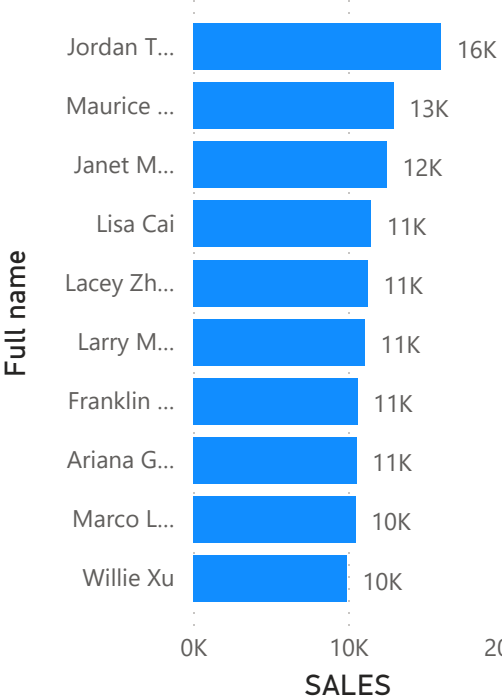
Sales by Product Category



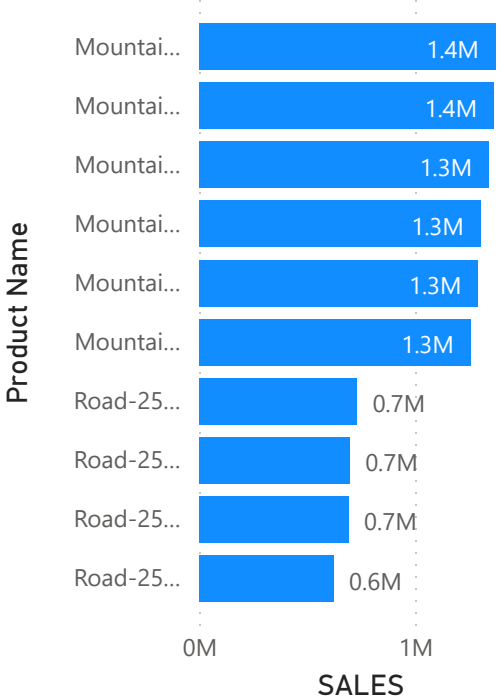
Sales and Budget by Month



Sales by top 10 Customers



Sales by top 10 Products



SALES by City



Customer Details

Year

2019202020212022>

MonthShort

JanFebMarAprMayJunJulAugSepOctNovDec

City

All

Product Subcategory Name

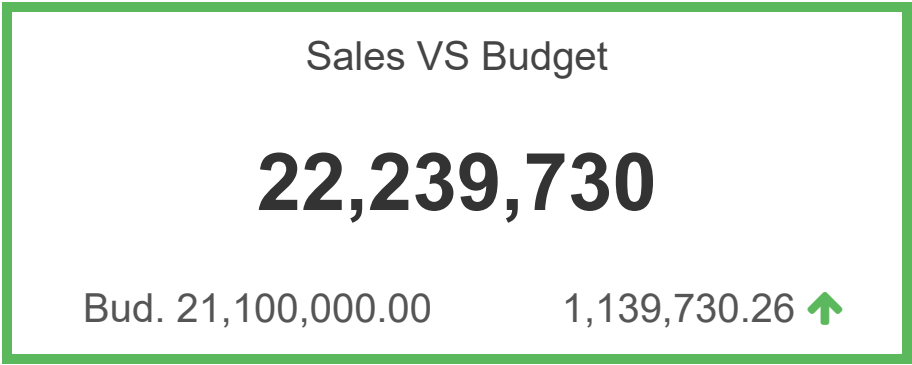
All

Product CategoryName

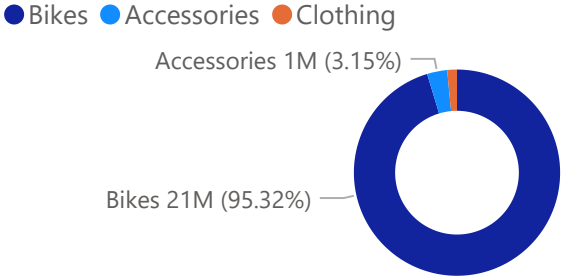
All

Product Name

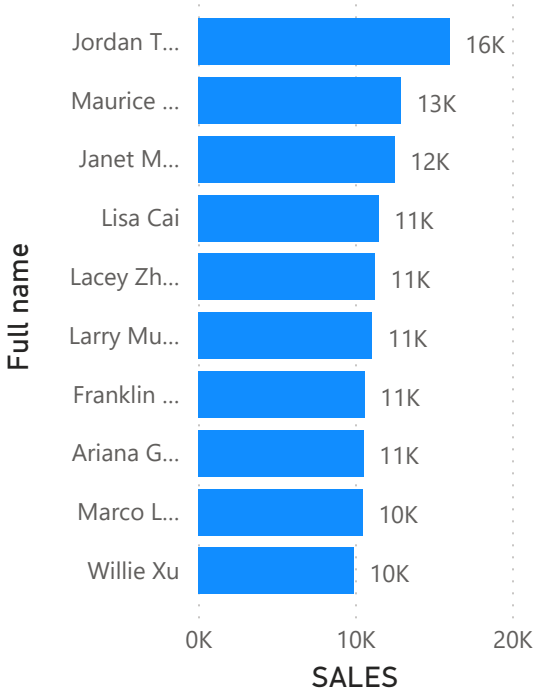
All



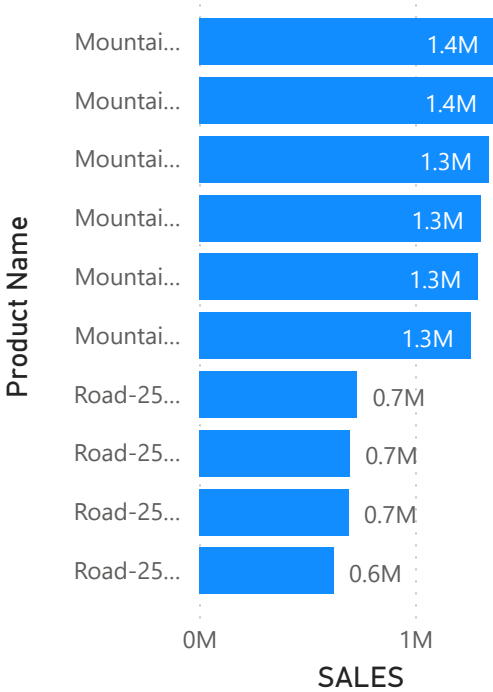
Sales by Product Category



Sales by top 10 Customers



Sales by top 10 Products



Full name	Jan	Feb	Mar	Apr	May	Jun	Jul	Aug	Sep	Oct	Nov	Dec	Total
Jordan Turner	2,377	2,443			2,355		540	2,433	540		5,311		15,999
Maurice Shan	4,885		2,322				1,269		2,384			2,049	12,910
Janet Munoz	4,876		3,122							2,419	2,071		12,489
Lisa Cai				708	811	554		2,588	2,049	2,428		2,330	11,469
Lacey Zheng	2,462					594	549	2,419			2,805	2,419	11,248
Larry Munoz	2,320				575	540		2,384	2,049		781	2,419	11,068
Franklin Xu								2,182	2,334	1,274	2,419	2,377	10,586
Ariana Gray		2,502					575		2,413		2,620	2,419	10,529
Marco Lopez		2,330							2,433			5,705	10,468
Willie Xu			777			2,071	2,375			2,295	2,393		9,912
Ketina T...			2,443			2,440	2,423	2,480					9,786
Total	1,398,749	1,278,343	1,423,390	1,446,358	1,643,471	2,198,338	1,816,234	2,074,983	1,933,673	2,208,453	2,318,876	2,498,862	22,239,730