

Bus Transportation Analysis

Total Passengers

6,587

Avg. Riders per Trip

33

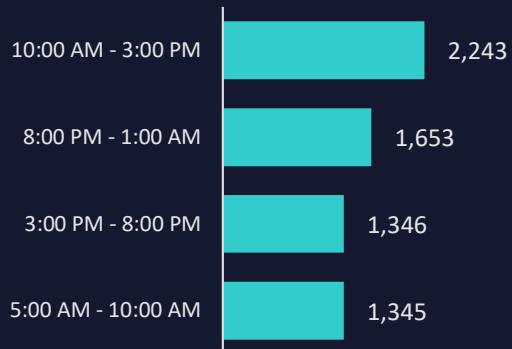
Busiest Route

East-West

Least Busy Route

South Line

Bus Utilization by Time Range




Peak Hours
8:57:00 PM


Off-Peak Hours
11:48:00 AM

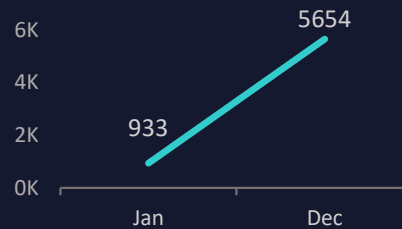
Total Riders Yearly Distribution



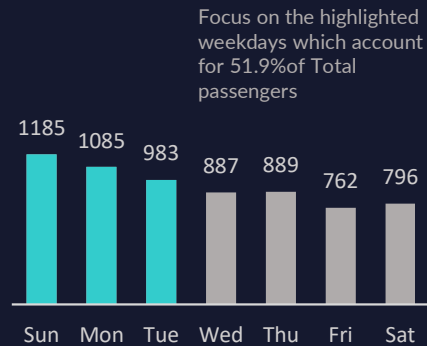
YoY Change
▼ -83.50%

suggests room for improvement

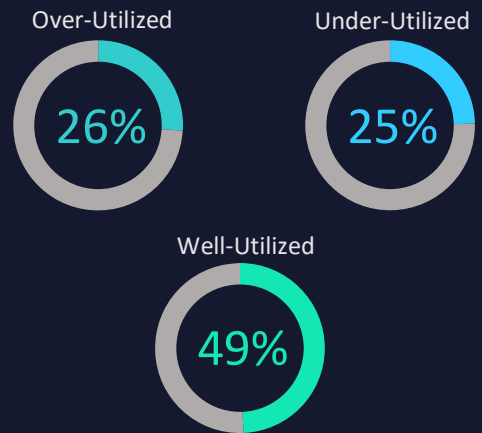
Riders Monthly Distribution



Riders Weekday Distribution



Bus Utilization Rate



There is room for improvement to balance over-utilized and under-utilized buses

Total Riders based on Day Period



Total Riders by AM

35.39%



Total Riders by PM

64.61%