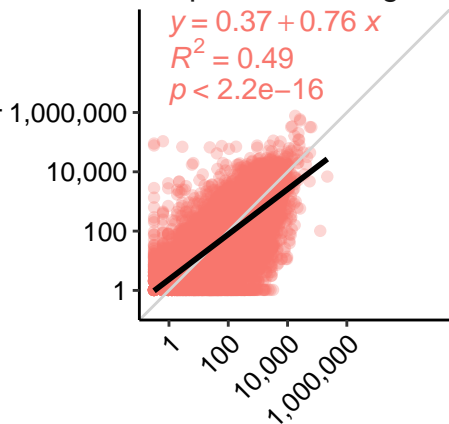


normalised count in EV plasma sample

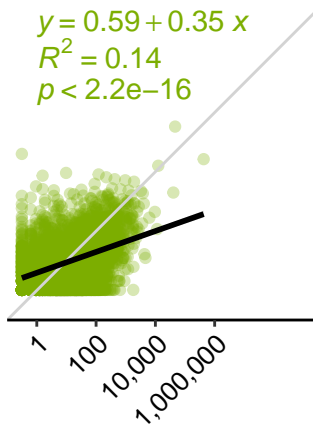
protein_coding

$$y = 0.37 + 0.76 x$$
$$R^2 = 0.49$$
$$p < 2.2e-16$$



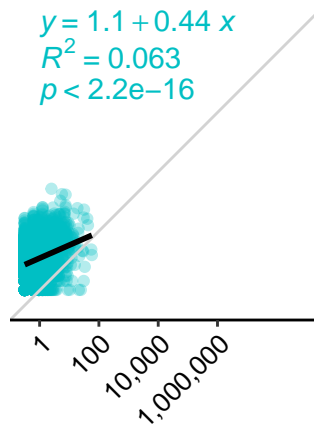
lncRNA

$$y = 0.59 + 0.35 x$$
$$R^2 = 0.14$$
$$p < 2.2e-16$$



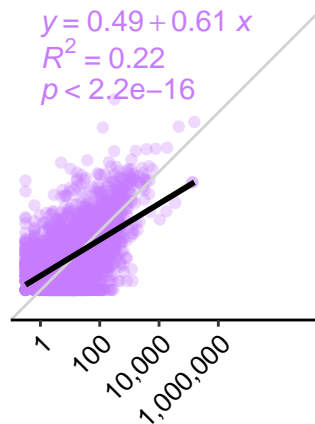
circRNA

$$y = 1.1 + 0.44 x$$
$$R^2 = 0.063$$
$$p < 2.2e-16$$



other

$$y = 0.49 + 0.61 x$$
$$R^2 = 0.22$$
$$p < 2.2e-16$$



normalised count in tumor sample