


72004:Recovery the password account on the site with invalid data

Show / Hide direct link 

Test Status: Принят

Edit Delete Move / Copy New sibling Print view New version Deactivate this version Execution History Bulk action













Version 1

Summary

Recovery the password account on the site with invalid data


Preconditions

1. The form of password recovery is opened

#	Step actions	Expected Results			
1	Enter the invalid email to the "Email address" textbox (test@ukr.net).	The email is displayed in the "Email address" textbox.			
2	Click the "Retrieve Password".	The error message is displayed in the password recovery form.			
3	Enter the invalid email to the "Email address" textbox (testbk.ru).	The email is displayed in the "Email address" textbox.			
4	Click the "Retrieve Password".	The error message is displayed in the password recovery form.			

Create step Resequene Steps

72004:Recovery the password account on the site with invalid data

Show / Hide direct link 

Test Status: Принят

Edit Delete Move / Copy New sibling Print view New version Deactivate this version Execution History Bulk action













Version 1

Summary

Recovery the password account on the site with invalid data


Preconditions

1. The form of password recovery is opened

#	Step actions	Expected Results			
1	Enter the invalid email to the "Email address" textbox (test@ukr.net).	The email is displayed in the "Email address" textbox.			
2	Click the "Retrieve Password".	The error message is displayed in the password recovery form.			
3	Enter the invalid email to the "Email address" textbox (testbk.ru).	The email is displayed in the "Email address" textbox.			
4	Click the "Retrieve Password".	The error message is displayed in the password recovery form.			

Create step Resequene Steps

72466:The authorization on the site with valid data

Show / Hide direct link 

Test Status: Принят

Edit Delete Move / Copy New sibling Print view New version Deactivate this version Execution History Bulk action

























Version 1

Summary

The authorization on the site with valid data

Preconditions

The page authentication is opened

#	Step actions	Expected Results			
1	Enter valid email in the "Email address" field (masha_1991@bk.ru).	Email is displayed in the "Email address".			
2	Click the "Create an account" button.	The "Your personal information" form is opened.			
3	Fill in the first required "First name" field with valid data (Mary).	Data is displayed in the "First name" field .			
4	Fill in the second required "Last name" field with valid data (Kozina).	Data is displayed in the field "Last name".			
5	Enter valid email in the third required "Email" field (masha_1991@bk.ru).	Email is displayed in the "Email address".			
6	Enter valid password in the fourth required "Password" field (pass11).	The password is displayed as asterisks in the "Password" field.			
7	Enter the same password in the fifth required "Password confirmation" field (pass11).	The password is displayed as asterisks in the "Password confirmation" field.			
8	Click the "Register" button	The successful registration message is displayed. Redirect to "My Account" form			

Create step Resequene Steps