

# **INDEX**

- ❖ Introduction
- ❖ Abstract
- ❖ Literature survey
- ❖ Aim
- ❖ Objectives of the project
- ❖ Brief explanation of the project
- ❖ Platform development
- ❖ Program implantation
- ❖ Program(code)
- ❖ Screenshot
- ❖ Schematic
- ❖ Conclusion

# **INTRODUCTION**

Public transportation is the lifeblood of urban centers, providing a critical means of mobility for millions of people daily. As cities around the world grapple with issues such as traffic congestion, environmental sustainability, and the need for efficient transit systems, the optimization of public transportation has emerged as a key imperative. Optimizing public transportation networks is not merely a matter of convenience; it is a strategic response to the complex challenges that contemporary urbanization presents. This introduction sets the stage for a deeper exploration of the various facets of public transportation optimization, highlighting its significance in the context of modern urban development and the pressing need for innovative solutions that enhance efficiency, sustainability, and accessibility.

# **ABSTRACT**

Public transportation plays a vital role in urban mobility and sustainability, serving as a key component of modern transportation systems. To address the growing challenges of urbanization, environmental concerns, and congestion, it is crucial to optimize public transportation networks. This abstract outlines the key elements of a comprehensive approach to public transportation optimization.

- ❖ **Efficiency Improvement:** Public transportation optimization aims to enhance the efficiency of transit systems through various means, such as route planning, schedule optimization, and real-time tracking. By utilizing advanced technologies and data analytics, operators can streamline routes, reduce waiting times, and increase the overall system capacity.
- ❖ **Sustainability:** Sustainable public transportation is a crucial aspect of optimization. Transitioning to electric or low-emission vehicles, integrating alternative fuel sources, and improving energy efficiency are strategies to reduce the environmental impact of public transit systems, making them more eco-friendly.
- ❖ **Demand-Responsive Services:** Implementing flexible, demand-responsive services can better cater to the diverse needs of passengers. By adapting routes and schedules based on real-time demand data, public transportation can become more responsive and convenient, ultimately encouraging more people to use it.
- ❖ **Inclusivity:** Public transportation optimization must prioritize inclusivity and accessibility. Ensuring that transit systems are accessible to people with disabilities and those with limited mobility is a critical goal. Furthermore, providing information in multiple languages and facilitating access to underserved areas helps promote social equity.
- ❖ **Intermodal Integration:** Seamless integration between different modes of transportation, such as buses, trams, subways, and cycling, can create a well-connected, multimodal transportation network. Intermodal integration reduces transfer times and simplifies the overall travel experience.
- ❖ **Technological Advancements:** Leveraging emerging technologies, including autonomous vehicles, smart ticketing systems, and real-time data analytics, can significantly improve the performance and user experience of public transportation networks.
- ❖ **Data-Driven Decision Making:** Public transportation optimization relies on the collection and analysis of extensive data. The integration of data analytics, machine learning, and predictive modeling enables informed decision-making, allowing transit authorities to adapt to changing demand and conditions.

- ❖ **Public Engagement:** Public transportation optimization initiatives should involve the community, seeking feedback and input to address their needs and concerns. Engaging with the public ensures that transportation systems are designed to meet the expectations and requirements of the people they serve.

## **Literature survey of public transportation optimization**

A literature survey of public transportation optimization reveals a wealth of research and studies aimed at improving the efficiency, sustainability, and accessibility of transit systems in urban areas. This survey summarizes key findings and trends from the existing body of literature, demonstrating the multifaceted nature of public transportation optimization and its significance in addressing contemporary urban challenges.

### 1. Efficiency Enhancement:

- Numerous studies focus on route optimization and scheduling to reduce travel times, waiting periods, and operational costs.
- Advanced technologies, such as GPS and real-time tracking, are widely explored for improving the accuracy and reliability of public transportation systems.
- Methods like simulation modeling and machine learning have been employed to better understand and predict passenger demand, allowing for more efficient service planning.

### 2. Sustainability Initiatives:

- A growing concern for environmental sustainability has led to research on transitioning to low-emission and electric vehicles within public transit fleets.
- The integration of alternative fuel sources, like hydrogen and natural gas, is explored as a means of reducing the carbon footprint of public transportation systems.
- Studies on the design of eco-friendly transit hubs, such as green roofs and renewable energy installations, aim to create environmentally responsible transit infrastructure.

### 3. Demand-Responsive Services:

- Research in this area delves into the implementation of flexible, on-demand transit services that adapt to the real-time demands of passengers.
- Integration with mobile apps and software platforms enables users to request transit services tailored to their specific needs and locations,

reducing congestion and wait times.

4. Accessibility and Inclusivity:

- Ensuring access for all is a common theme, with research exploring solutions to make public transportation systems more inclusive for individuals with disabilities and those with limited mobility.
- The development of universal design principles for transit infrastructure, as well as accessible communication methods, has garnered attention.

5. Intermodal Integration:

- Studies emphasize the importance of seamlessly connecting various modes of transportation, allowing for smooth transfers and interconnectivity between buses, trains, trams, subways, and cycling networks.
- Intermodal integration enhances the overall efficiency and convenience of public transit.

6. Technological Advancements:

- Advancements in technology, including autonomous vehicles, are investigated for their potential to revolutionize public transportation.
- Smart ticketing systems, real-time data analytics, and predictive maintenance solutions are being researched to enhance user experience and operational efficiency.

7. Data-Driven Decision Making:

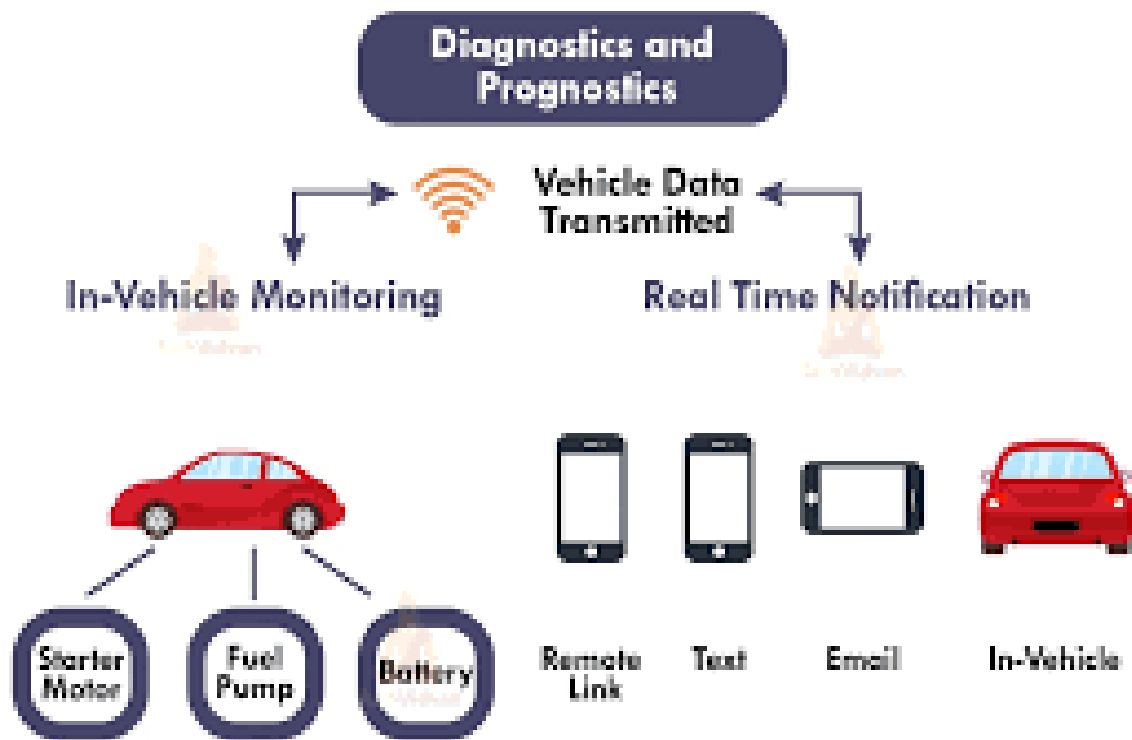
- Utilizing big data and analytics, researchers are developing models to predict passenger demand, optimize routes, and allocate resources more effectively.
- Data-driven insights enable transit authorities to make informed decisions that adapt to changing conditions and meet the needs of passengers.

8. Public Engagement:

- Public transportation optimization research increasingly recognizes the importance of community involvement and feedback.
- Studies highlight the benefits of engaging with the public to shape transportation systems that align with community expectations and requirements.

In summary, the literature on public transportation optimization is vast and diverse, reflecting the complexity and importance of this field. These studies collectively underscore the necessity of continuous innovation and the adoption of sustainable, technology-driven solutions to meet the challenges of modern

urbanization and create more efficient, accessible, and eco-friendly public transportation networks.





## **Public Transportation Optimization- IOT**

### **Aim :**

Public transportation and optimization is the fundamental project in future there are many Sufficient factors that can retrieve the sufficient space of human need but public transportation is a basic need of all . in IOT public transportation optimization is done by coding implementation and web development.

## **OBJECTIVES OF THE PROJECT**

- ❖ **Improved Efficiency:** Enhance the overall efficiency of the public transportation system by reducing travel times, minimizing congestion, and increasing the system's capacity to serve more passengers.
- ❖ **Reduced Congestion:** Alleviate traffic congestion by encouraging the use of public transportation over private vehicles, leading to smoother traffic flow and reduced environmental impact.
- ❖ **Increased Ridership:** Attract more passengers to use public transportation by making it more convenient, reliable, and affordable, leading to increased revenue and a reduced reliance on private vehicles.
- ❖ **Enhanced Accessibility:** Ensure that public transportation services are accessible to a broader segment of the population, including

individuals with disabilities and those from underserved communities.

- ❖ **Sustainability:** Reduce the environmental impact of public transportation by promoting the use of cleaner and more sustainable technologies, such as electric or hybrid vehicles, and by implementing green infrastructure.
- ❖ **Economic Viability:** Improve the economic sustainability of the public transportation system, ensuring that it remains affordable and competitive with other transportation options.
- ❖ **Safety and Security:** Enhance passenger safety and security through measures such as surveillance systems, emergency response capabilities, and well-lit transportation hubs.
- ❖ **Reliability:** Make public transportation services more reliable by optimizing schedules, reducing delays, and ensuring that passengers can depend on the system to get them to their destinations on time.
- ❖ **Integration with Other Modes of Transportation:** Promote seamless integration with other transportation modes, such as walking, cycling, and ride-sharing services, to offer passengers a complete and interconnected transportation network.
- ❖ **Cost Reduction:** Identify opportunities to reduce operational costs, which can lead to more affordable fares for passengers and greater financial sustainability for the system.
- ❖ **Customer Satisfaction:** Improve passenger satisfaction by providing a better overall experience, including convenient ticketing options, clean and well-maintained vehicles, and excellent customer service.



- ❖ **Equity and Inclusivity:** Ensure that public transportation services are equitable and inclusive, serving the diverse needs of all community members, including those with limited means of transportation.
- ❖ **Technological Advancements:** Embrace technology to improve services, such as mobile apps for tracking buses or trains, contactless payment methods, and data-driven decision-making.
- ❖ **Reduction in Energy Consumption:** Implement energy-efficient practices and technologies to reduce the overall energy consumption and carbon footprint of the transportation system.
- ❖ **Fiscal Responsibility:** Ensure responsible financial management, maintain transparency, and maximize the value of taxpayer or fare payer investments.

### **Public Transportation Optimization**

Optimizing public transportation is a complex but highly valuable project that can improve the efficiency, accessibility, and sustainability of urban and regional transit systems. Here are some key steps and considerations for a public transportation optimization project:

- ❖ **Define Project Goals and Objectives:** Clearly outline what you aim to achieve with this project. Goals may include reducing congestion, improving accessibility, reducing environmental impact, or increasing ridership.
- ❖ **Data Collection and Analysis:** Gather data on existing public transportation systems, including routes, schedules, ridership, and operational costs. Analyze this data to identify areas of improvement.

- ❖ **Stakeholder Engagement:** Involve various stakeholders, including public transportation agencies, local governments, commuters, and environmental groups. Their input and support are crucial for project success.

### IOT Device Setup

- ❖ **Choose the IoT Device:** Select the specific IoT device that suits your needs. It could be a sensor, a smart appliance, a camera, or any other device designed to connect to the internet.
- ❖ **Unbox and Assemble:** Unbox the device and assemble it according to the manufacturer's instructions. This may include attaching antennas, connecting cables, or inserting batteries.
- ❖ **Power On:** Power on the device by plugging it into an electrical outlet, using batteries, or any other power source specified by the manufacturer.
- ❖ **4. Connect to a Network:** Most IoT devices connect to the internet via Wi-Fi or Ethernet. Follow the device's instructions to connect it to your local network.
- ❖ **Wi-Fi:** Enter the network name (SSID) and password through the device's interface.
- ❖ **Ethernet:** Plug in an Ethernet cable to connect directly to your router.
- ❖ **5. Download the Companion App:** Many IoT devices come with companion mobile apps. Download the app from the App Store (iOS) or Google Play (Android) and follow the app's instructions to set up your device.

- ❖ **6. Device Configuration:** Configure the device using the app or a web-based interface, if applicable. You may need to set preferences, configure sensors, or define how the device should interact with other smart devices.
- ❖ **7. Create User Accounts:** If the device requires user accounts or cloud service integration, create accounts on the respective platforms and link the device to your account.
- ❖ **8. Firmware/Software Updates:** Check for and install any firmware or software updates for the IoT device to ensure it has the latest features, security patches, and bug fixes.
- ❖ **9. Set Up Automation and Integration:** If your device is part of a smart home or smart office ecosystem, integrate it with other devices or platforms (e.g., Amazon Alexa, Google Assistant, or Apple HomeKit). Set up automation routines or voice control, if desired.
- ❖ **10. Security Considerations:** Pay attention to security. Change default passwords, enable encryption, and follow best practices for securing your IoT device. Be cautious about sharing sensitive data with the device.

# **PLATFORM DEVELOPMENT**

## **MIT APP INVERTER**

Create an MIT App Inventor Account: To get started, visit the MIT App Inventor website and create an account.

- ❖ Start a New Project: After logging in, start a new project. You can choose from a blank project or use one of the provided templates.
- ❖ Design the User Interface: Use the drag-and-drop interface to design your app's user interface. Add components like buttons, labels, images, and text boxes.
- ❖ Program the App: Use the visual blocks to program the app's functionality. This includes defining how buttons and other components will respond to user interactions.
- ❖ Test the App: Use the built-in emulator or connect your Android device to the MIT App Inventor platform to test your app in real-time.
- ❖ Refine and Debug: As you test your app, you may encounter issues or want to make improvements. Refine your code and design as needed.
- ❖ Package and Distribute: Once you're satisfied with your app, you can package it and distribute it via the Google Play Store or other distribution methods.

Create an MIT App Inventor Account: To get started, visit the MIT App Inventor website and create an account.

- ❖ Start a New Project: After logging in, start a new project. You can choose from a blank project or use one of the provided templates.
- ❖ Design the User Interface: Use the drag-and-drop interface to design your app's user interface. Add components like buttons, labels, images, and text boxes.
- ❖ Program the App: Use the visual blocks to program the app's functionality. This includes defining how buttons and other components will respond to user interactions.
- ❖ Test the App: Use the built-in emulator or connect your Android device to the MIT App Inventor platform to test your app in real-time.
- ❖ Refine and Debug: As you test your app, you may encounter issues or want to make improvements. Refine your code and design as needed.
- ❖ Package and Distribute: Once you're satisfied with your app, you can package it and distribute it via the Google Play Store or other distribution methods.

# **PROGRAM IMPLEMENTATION**

1. **Gather Data:** Collect data related to the transportation system, such as routes, schedules, passenger data, and traffic conditions. This data is crucial for optimization.
2. **Data Analysis:** Analyze the collected data to identify patterns, areas for improvement, and opportunities for optimization.
3. **Algorithm Development:** Develop optimization algorithms to improve aspects of the transportation system, such as route planning, scheduling, and resource allocation.
4. **Software Development:** Create software that implements your optimization algorithms. This could include a web-based dashboard, mobile apps for passengers, and backend systems for managing transportation data.
5. **Integration:** Integrate your software with real-time data sources, such as GPS tracking and traffic information, to ensure your system responds to current conditions.
6. **Testing:** Thoroughly test your system in a controlled environment to ensure that it works as expected and optimizes transportation routes and schedules.

## code

```
#define BLYNK_TEMPLATE_ID  
"TMPL26V4fGv5q"  
#define BLYNK_TEMPLATE_NAME "Test"  
#define BLYNK_AUTH_TOKEN  
"XEHxNF_Ur1Nt2p7wB5B20dNI1ZUwj34P"
```

```
#include <WiFi.h>  
#include <WiFiClient.h>  
#include <BlynkSimpleEsp32.h>
```

```
int duration1 = 0;  
int distance1 = 0;  
int duration2 = 0;  
int distance2 = 0;  
int dis1 = 0;  
int dis2 = 0;  
int dis_new1 = 0;  
int dis_new2 = 0;  
int entered = 0;  
int left = 0;  
int inside = 0;
```

```
#define LED 2
#define PIN_TRIG1 15
#define PIN_ECHO1 14
#define PIN_TRIG2 13
#define PIN_ECHO2 12
BlynkTimer timer;

char auth[] = BLYNK_AUTH_TOKEN;
char ssid[] = "Wokwi-GUEST"; // your network
SSID (name)
char pass[] = "";
#define BLYNK_PRINT Serial

long get_distance1() {
  // Start a new measurement:
  digitalWrite(PIN_TRIG1, HIGH);
  delayMicroseconds(10);
  digitalWrite(PIN_TRIG1, LOW);

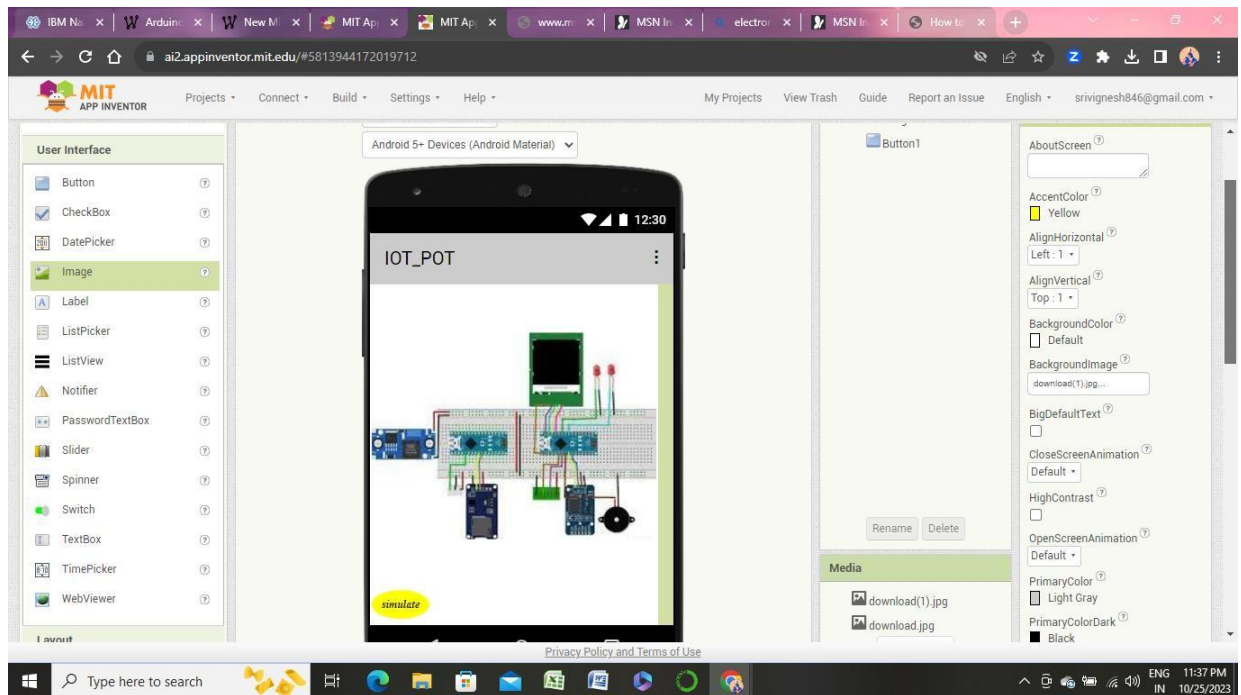
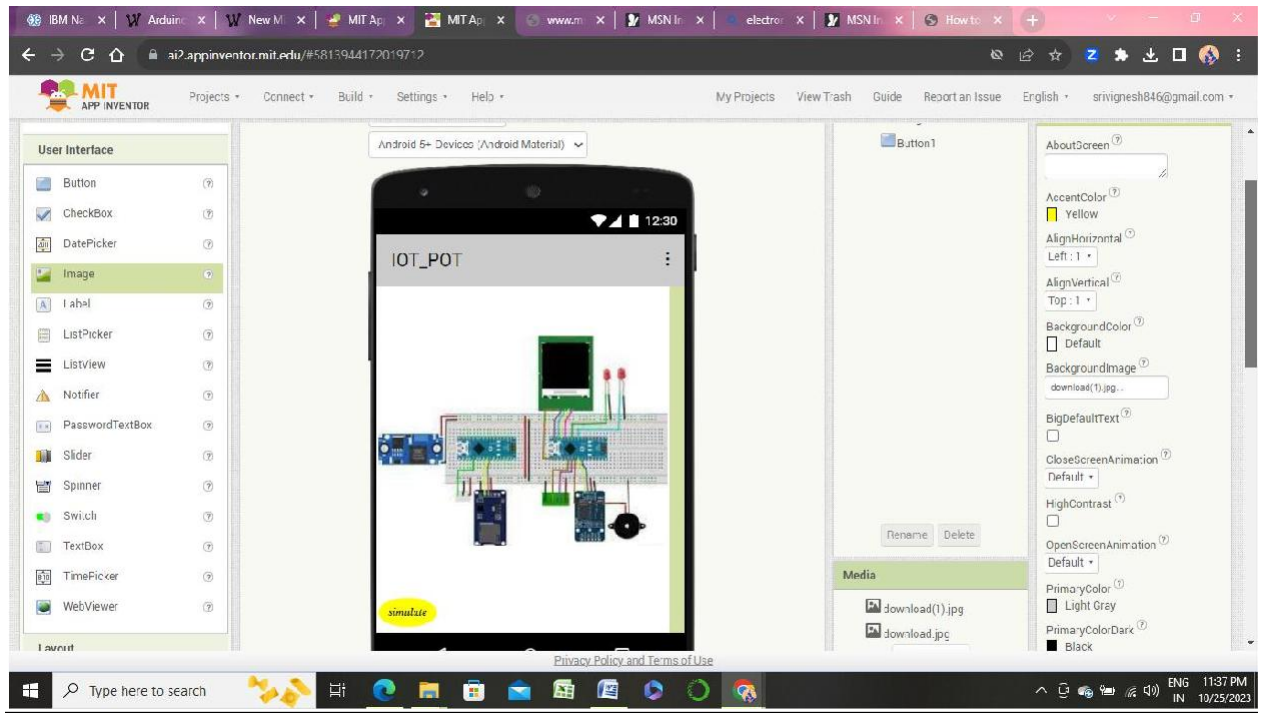
  // Read the result:
  duration1 = pulseIn(PIN_ECHO1, HIGH);
  distance1 = duration1 / 58;
  return distance1;
}
```

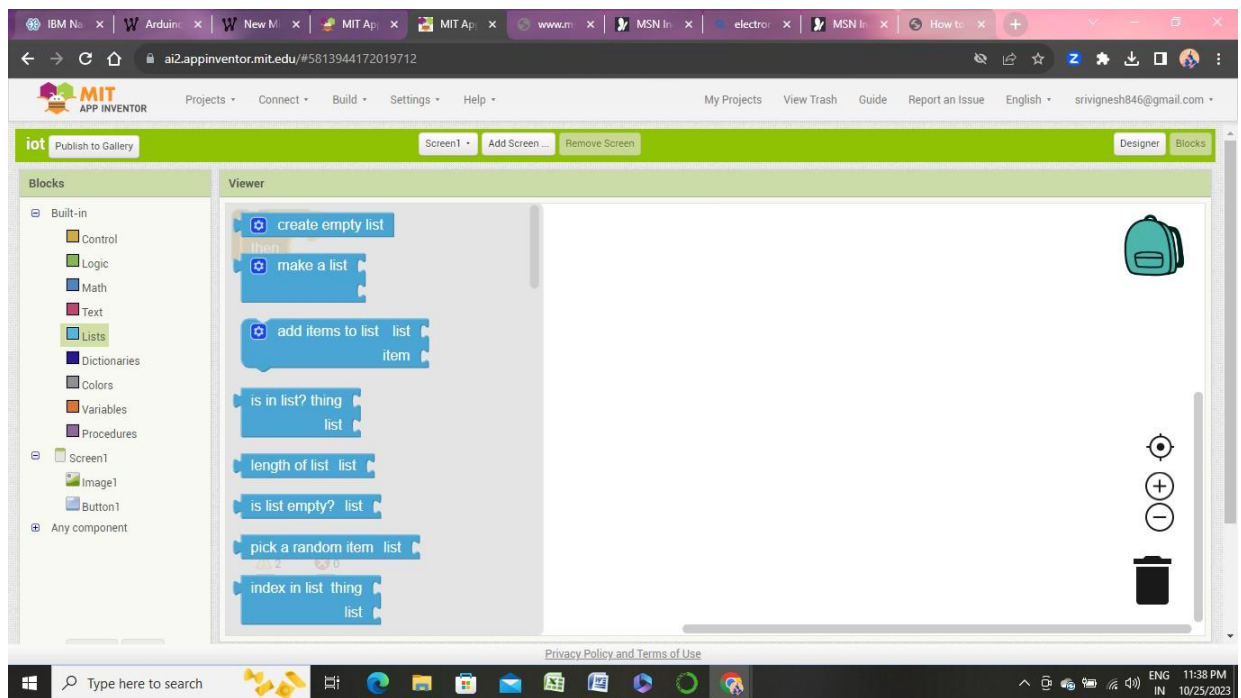
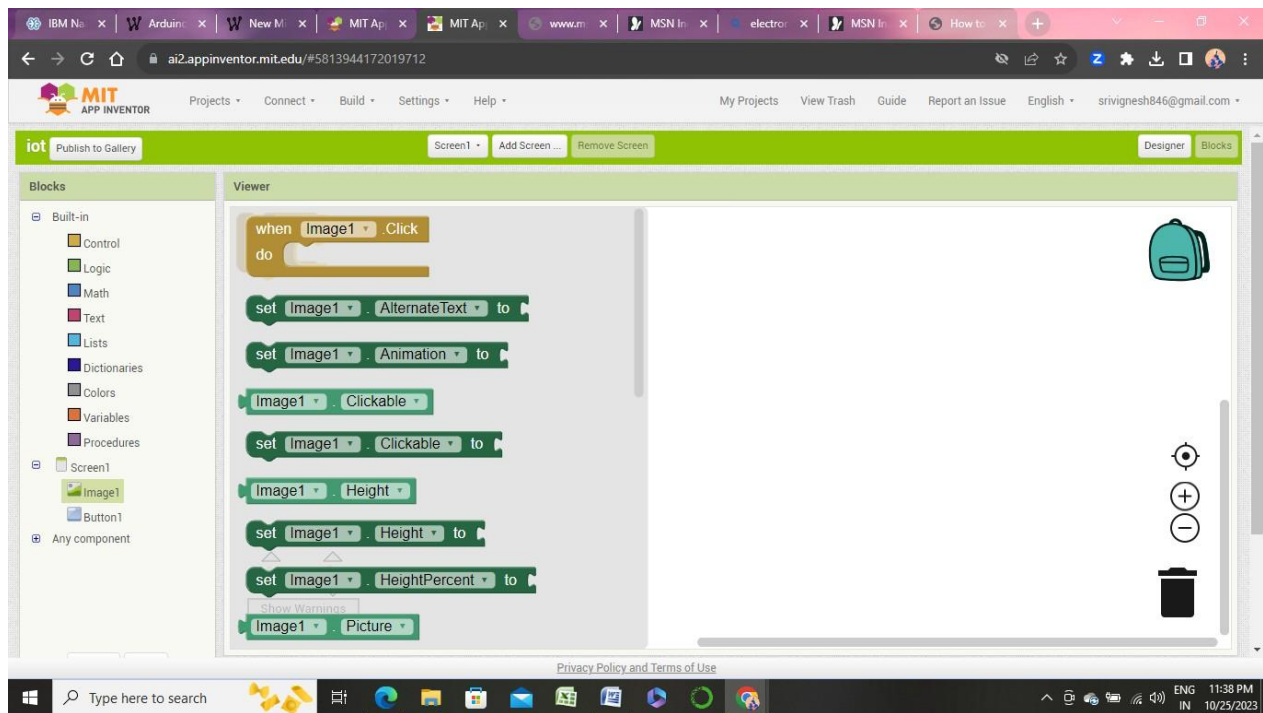


```
long get_distance2() {  
    // Start a new measurement:  
    digitalWrite(PIN_TRIG2, HIGH);  
    delayMicroseconds(10);  
    digitalWrite(PIN_TRIG2, LOW);  
  
    // Read the result:  
    duration2 = pulseIn(PIN_ECHO2, HIGH);  
    distance2 = duration2 / 58;  
    return distance2;  
}
```

```
void myTimer() {  
    Serial.println("100");  
    dis_new1 = get_distance1();  
    dis_new2 = get_distance2();  
    if (dis1 != dis_new1 || dis2 != dis_new2){  
        Serial.println("200");  
        if (dis1 < dis2){  
            Serial.println("Enter loop");  
            entered = entered + 1;  
            inside = inside + 1;  
            digitalWrite(LED, HIGH);  
        }  
    }  
}
```

```
Blynk.virtualWrite(V0, entered);
Blynk.virtualWrite(V2, inside);
dis1 = dis_new1;
delay(1000);
digitalWrite(LED, LOW);
}
if (dis1 > dis2){
  Serial.println("Leave loop");
  left = left + 1;
  inside = inside - 1;
  Blynk.virtualWrite(V1, left);
  Blynk.virtualWrite(V2, inside);
  dis2 = dis_new2;
  delay(1000);
}
}
```



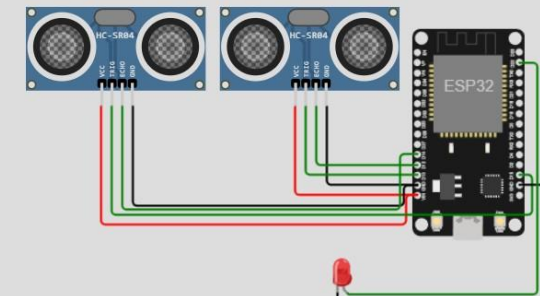


WOKWI

sketch.ino

```
1 #define BLYNK_TEMPLATE_ID "TMPL26V4fGv5q"
2 #define BLYNK_TEMPLATE_NAME "Test"
3 #define BLYNK_AUTH_TOKEN "XEHxNF_Ur1Nt2p7wB5B20dNI1ZUwj34P"
4
5 #include <WiFi.h>
6 #include <WiFiClient.h>
7 #include <BlynkSimpleEsp32.h>
8
9 int duration1 = 0;
10 int distance1 = 0;
11 int duration2 = 0;
12 int distance2 = 0;
13 int dis1 = 0;
14 int dis2 = 0;
15 int dis_new1 = 0;
16 int dis_new2 = 0;
17 int entered = 0;
18 int left = 0;
19 int inside = 0;
20 #define LED 2
21 #define PIN_TRIG1 15
22 #define PIN_ECHO1 14
23 #define PIN_TRIG2 13
24 #define PIN_ECHO2 12
25 BlynkTimer timer;
26
27 char auth[] = BLYNK_AUTH_TOKEN;
28 char ssid[] = "wokwi-GUEST"; // your network SSID (name)
29 char pass[] = "";
30 #define BLYNK_PRINT Serial
```

Simulation



Type here to search

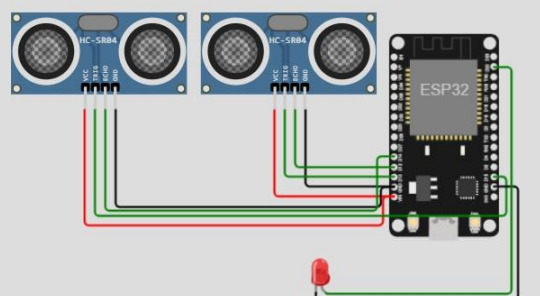
ENG 3:41 AM 10/31/2023

WOKWI

sketch.ino

```
1 #define BLYNK_TEMPLATE_ID "TMPL26V4fGv5q"
2 #define BLYNK_TEMPLATE_NAME "Test"
3 #define BLYNK_AUTH_TOKEN "XEHxNF_Ur1Nt2p7wB5B20dNI1ZUwj34P"
4
5 #include <WiFi.h>
6 #include <WiFiClient.h>
7 #include <BlynkSimpleEsp32.h>
8
9 int duration1 = 0;
10 int distance1 = 0;
11 int duration2 = 0;
12 int distance2 = 0;
13 int dis1 = 0;
14 int dis2 = 0;
15 int dis_new1 = 0;
16 int dis_new2 = 0;
17 int entered = 0;
18 int left = 0;
19 int inside = 0;
20 #define LED 2
21 #define PIN_TRIG1 15
22 #define PIN_ECHO1 14
23 #define PIN_TRIG2 13
24 #define PIN_ECHO2 12
25 BlynkTimer timer;
26
27 char auth[] = BLYNK_AUTH_TOKEN;
28 char ssid[] = "wokwi-GUEST"; // your network SSID (name)
29 char pass[] = "";
30 #define BLYNK_PRINT Serial
```

Simulation



Type here to search

ENG 3:41 AM 10/31/2023

IBM Naanmudhavan Question | Transit Optimization Project | Public transport Optimization P | +

wokwi.com/projects/378449144024167425

WOKWI SAVE SHARE

Docs

sketch.ino diagram.json libraries.bt Library Manager

```

1 #define BLYNK_TEMPLATE_ID "TMPL26V4fGv5q"
2 #define BLYNK_TEMPLATE_NAME "Test"
3 #define BLYNK_AUTH_TOKEN "XEHxNF_Ur1Nt2p7wB5B20dNI1ZUwj34P"
4
5 #include <WiFi.h>
6 #include <WiFiClient.h>
7 #include <BlynkSimpleEsp32.h>
8
9 int duration1 = 0;
10 int distance1 = 0;
11 int duration2 = 0;
12 int distance2 = 0;
13 int dis1 = 0;
14 int dis2 = 0;
15 int dis_new1 = 0;
16 int dis_new2 = 0;
17 int entered = 0;
18 int left = 0;
19 int inside = 0;
20 #define LED 2
21 #define PIN_TRIG1 15
22 #define PIN_ECHO1 14
23 #define PIN_TRIG2 13
24 #define PIN_ECHO2 12
25 BlynkTimer timer;
26
27 char auth[] = BLYNK_AUTH_TOKEN;
28 char ssid[] = "wokwi-GUEST"; // your network SSID (name)
29 char pass[] = "";
30 #define BLYNK_PRINT Serial
  
```

Simulation

Type here to search

ENG 3:41 AM 10/31/2023

