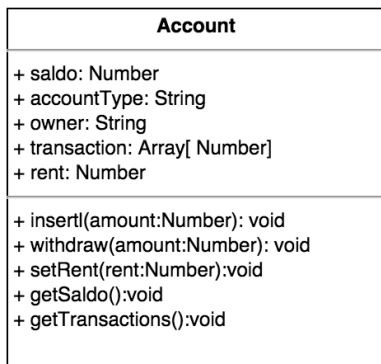
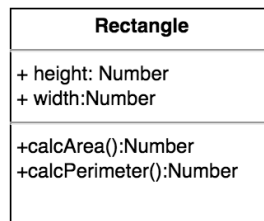
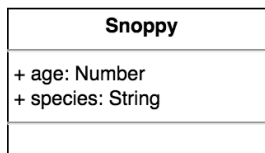


Exercise: Intro to Object oriented Javascript

Make a file `Account.js` where you implement a javascript based Account Class That has the properties and methods that is defined in the following Account UML class diagram.

Use the **test program 1 scenario** to show that the implementation is valid.

UML class diagram



Test program 1 scenario

```
var hansJ = new Account("lønkonto", "Hans Jensen");

hansJ.insert(100);
hansJ.getSaldo(); // saldo = 100 kr
hansJ.insert(150);
hansJ.withdraw(50);
hansJ.getSaldo(); // saldo = 200 kr
getTransactions();
// Konto info: lønkonto, Hans Jensen
// Transactions: 100,150, -50
```