

ROAD ACCIDENTS ANALYSIS

Weather Conditio...
All

Road Surface
All

Total CY Casualties

195.7K

-11.9%

Total CY Accidents

144.4K

-11.7%

CY Fatal Casualties

2.9K

-33.3%

CY Serious Casualties

27.0K

-16.2%

CY Slight Casualties

165.8K

-10.6%

Casualties by Vehicle Type



Agricultural
399



Bike
15610



Bus
6573



Car
155804

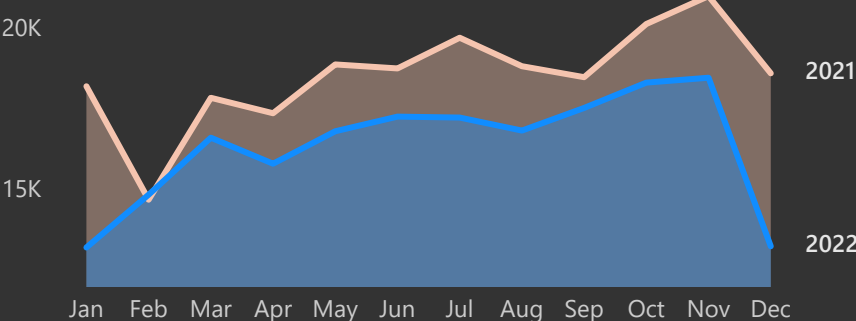


Other
1446

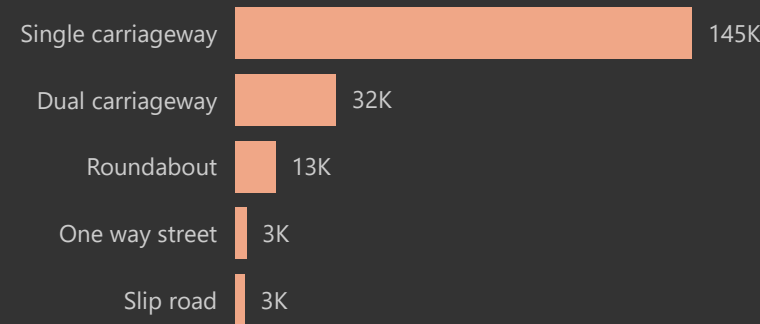


Van
15905

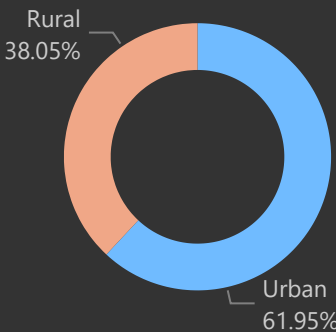
CY Casulties vs PV Casulties Monthly Trend



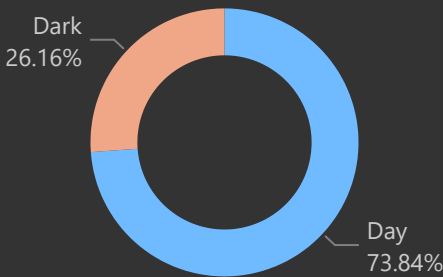
Casualties by Road Type



Casualties by Urban/Rural



Casualties by Light Condition



Casualties by Location

