

Website traffic and user insights overview



Default Data
Click to select Univers

Source

Device Category

Select date range

Site performance

Sessions

3,863

↓ -17.2%

Users

2,823

↓ -13.8%

New Users

2,733

↓ -16.1%

Bounce Rate

56.54%

↑ 7.1%

Clicks

76.2K

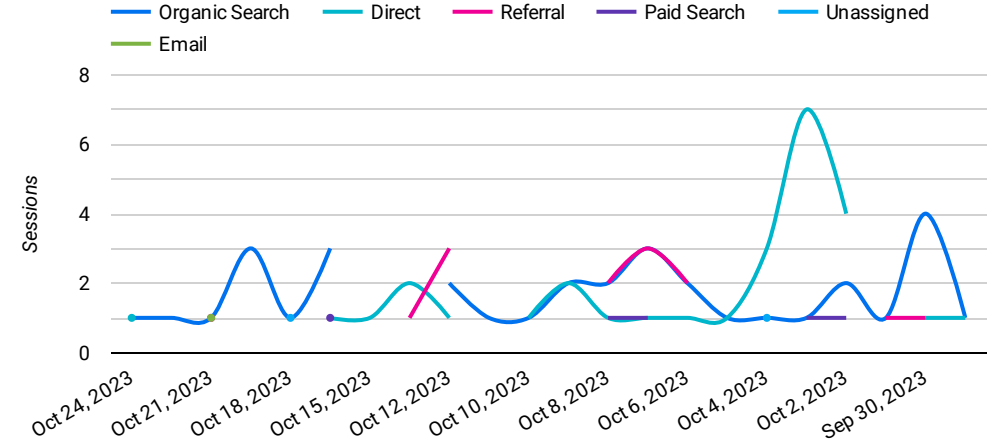
↓ -48.3%

Goal Completions

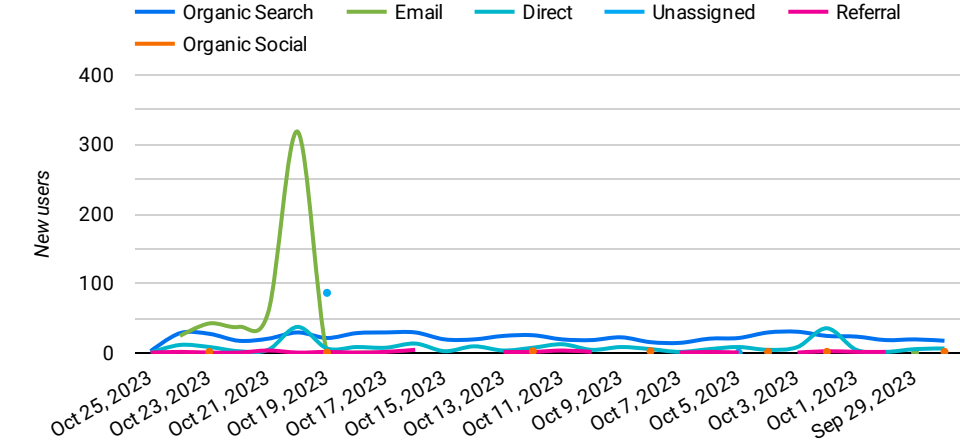
509

↓ -23.1%

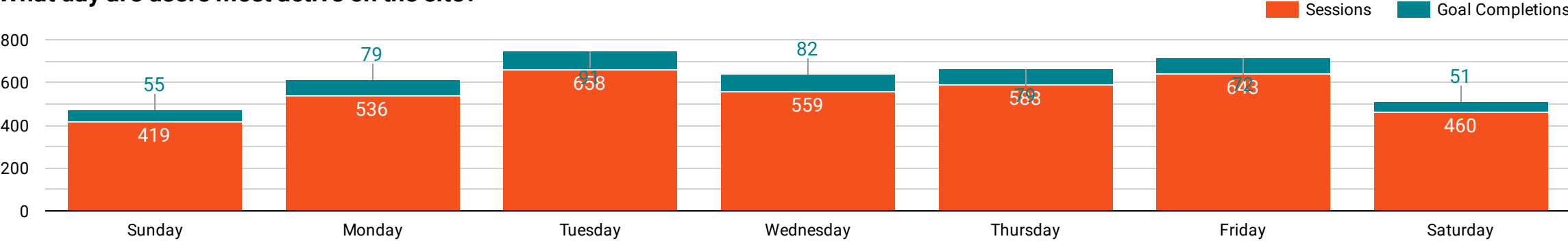
Traffic sources By sessions



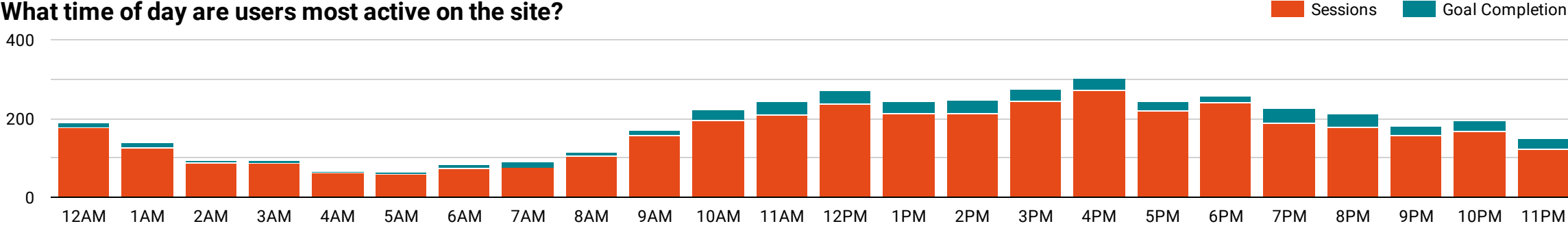
Traffic sources By users



What day are users most active on the site?



What time of day are users most active on the site?



Audience & Behavior Overview



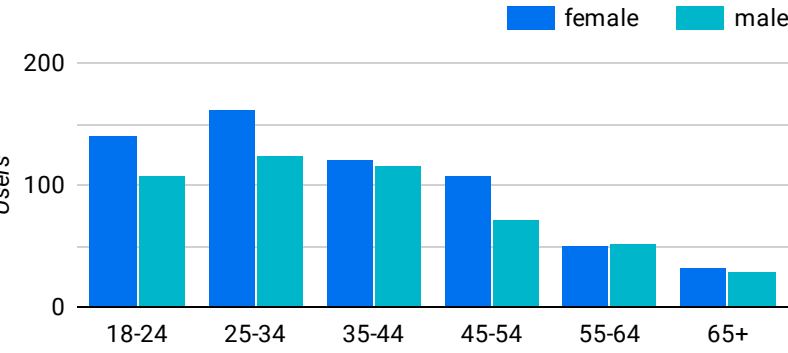
Default Data
Click to select Univers

Source

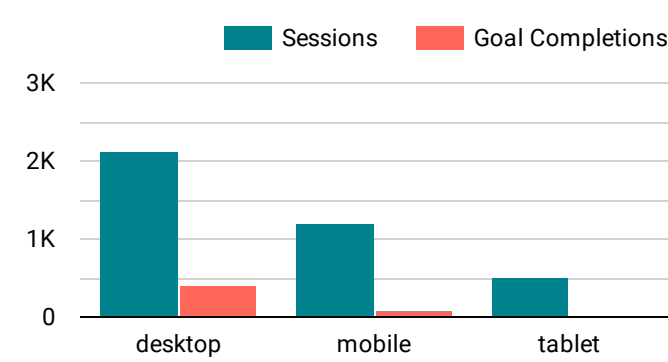
Device Category

Select date range

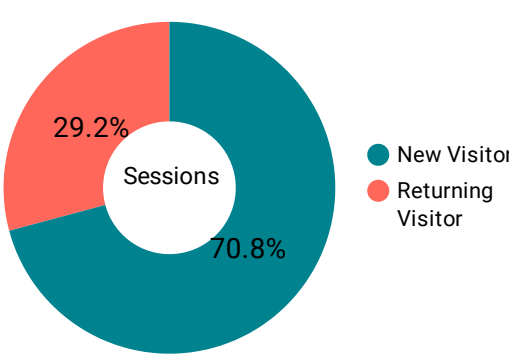
Users segmentation by age and gender



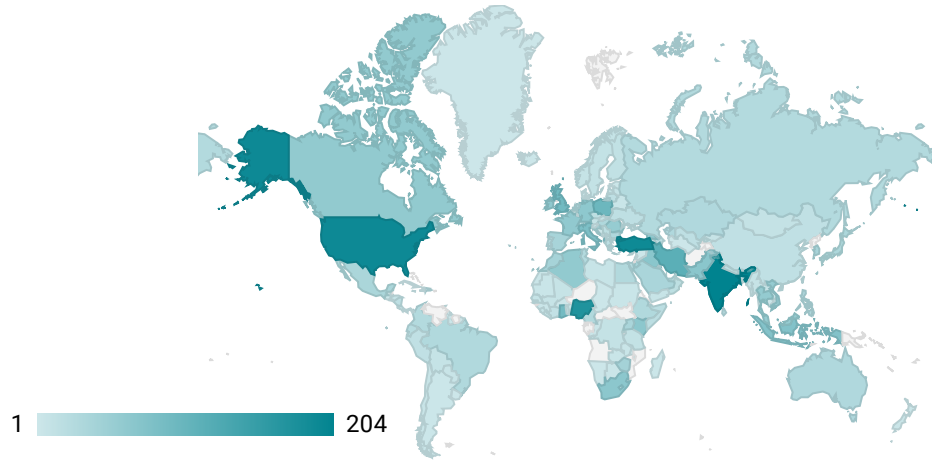
What devices are they using?



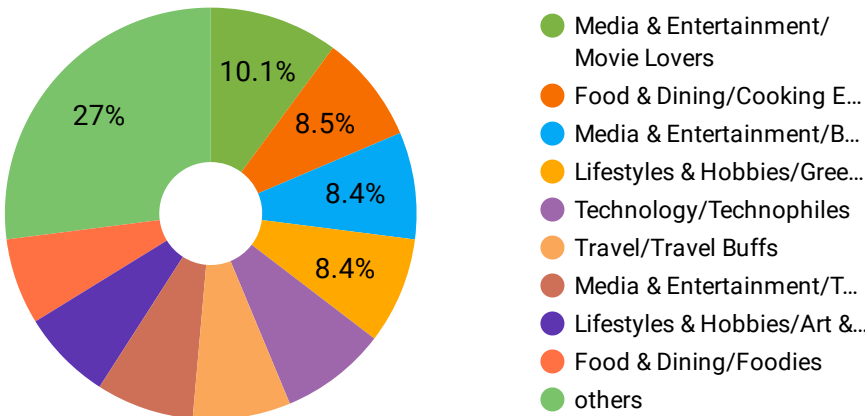
New vs Returning Visitors



Countries where users are viewing the site from?



What are their interests?



Countries where users are viewing the site from

Country		Sessions	Users
1.	India	204	156
2.	United States	191	169
3.	Türkiye	190	122
4.	Nigeria	172	129
5.	Iran	113	57
6.	Poland	97	54
7.	United Kinadom	92	79

Acquisition performance



Default Data
Click to select Univers

Source

Device Category

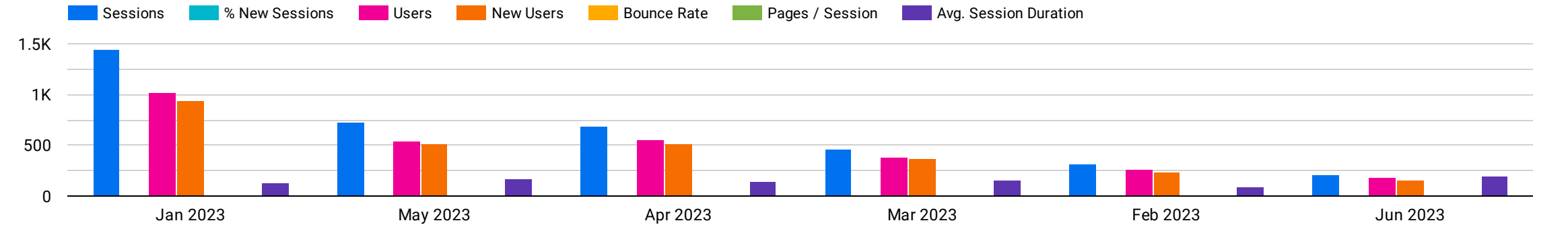
Select date range

Channel performance

Default Channel Grouping		Sessions	Goal Completions	New Users	Users
1.	Social	62	14	45	49
2.	Referral	264	40	182	204
3.	Paid Search	265	14	211	217
4.	Organic Search	1,589	246	1,222	1,268
5.	Email	487	95	306	328
6.	Display	557	10	338	364
7.	Direct	518	75	328	339
Grand total		3,863	509	2,733	2,823

Default Channel Grouping / Sessions								
Date	Organic Search	Display	Direct	Email	Paid Search	Referral	(Other)	Social
Jun 12, 2023	8	-	6	-	1	4	-	1
Jun 11, 2023	6	-	5	-	-	3	-	-
Jun 10, 2023	8	-	5	-	-	1	1	1
Jun 9, 2023	5	-	1	-	-	6	3	-
Jun 8, 2023	11	-	3	-	-	3	-	-
Jun 7, 2023	7	-	4	-	1	1	1	-
Jun 6, 2023	5	-	4	-	-	2	1	-

How are channels driving users along this year ?



landing pages overview

 Default Data
Click to select Univers ▼

Source ▼

Device Category ▼

Select date range ▼

Clicks

76,157

↓ -48.3%

Impressions

3,906,531

↓ -50.6%

New Users

2,733

↓ -16.1%

Pageviews

9,282

↓ -25.6%

Goal Completions

509

↓ -23.1%

Goal Conversion Rate

13.18%

↓ -7.1%

Landing pages performance

	Landing Page	Sessions ▼	% New Sessions	Users	New Users	Bounce Rate	Pages / Session	Avg. Session Dura...
1.	/	1,951	70.43%	1,476	1,374	64.74%	2.22	00:02:11
2.	/humanities/	467	81.37%	397	380	40.26%	2.79	00:03:04
3.	/language-and-literature/	277	85.56%	243	237	46.21%	2.68	00:02:12
4.	/social-sciences/	210	88.1%	200	185	53.33%	2.46	00:02:03
5.	/topics/	200	64.5%	152	129	56.5%	2.34	00:02:13
	Grand total	3,863	70.75%	2,823	2,733	56.54%	2.4	00:02:27



Page performance overview



Default Data
Click to select Univers

Source

Device Category

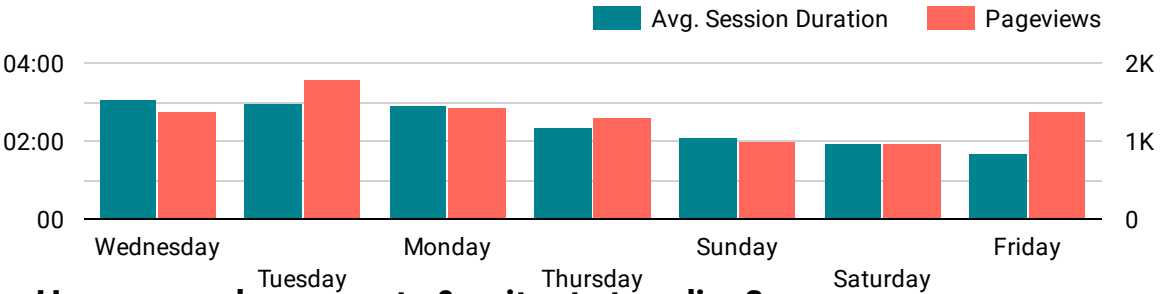
Select date range

Avg. Session Duration	Pageviews	Sessions	Pages / Session	Unique Pageviews	% Exit	% New Sessions
00:02:27	9,282	3,863	2.4	7,383	41.61%	70.75%
↓ -11.0%	↓ -25.6%	↓ -17.2%	↓ -10.2%	↓ -23.0%	↑ 11.4%	↑ 1.4%

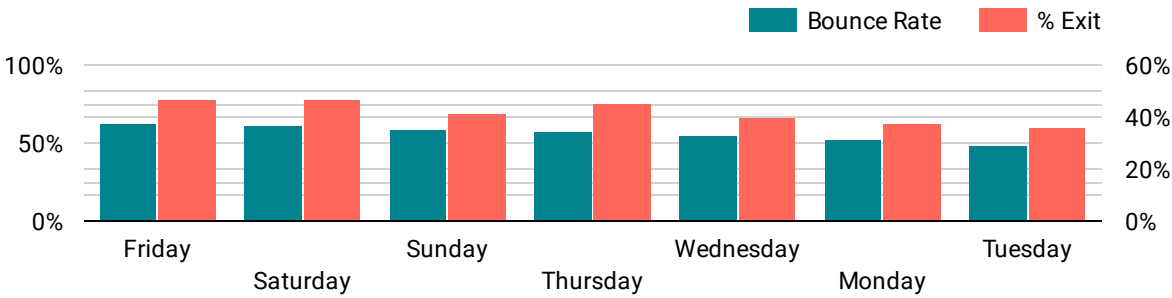
Source / Medium		Bounce Rate	Pages / Session	Avg. Session Duration	Users	New Users	Sessions
1.	yandex.ru / referral	100%	1	00:00:00	1	1	1
2.	yandex.com.tr / referral	100%	1	00:00:00	1	1	1
3.	yahoo / organic	85.71%	3.43	00:02:58	7	7	7
4.	uni.lodz.pl / referral	100%	1	00:00:00	1	1	1
5.	uni-svishtov.bg / referral	42.11%	4.74	00:03:15	17	17	19
6.	trello.com / referral	0%	7.5	00:03:38	1	1	2
7.	tagassistant.google.com...	0%	1	00:00:19	1	1	1
8.	singularwebs.net / referral	100%	1	00:00:00	1	1	1
Grand total		56.54%	2.4	00:02:27	2,823	2,733	3,863

Page Title		Session...
1.	5th International Conference on Future of Social Sciences and Humanities	1,995
2.	Humanities Conferences 2023 (FSHCONF) Rome, Italy	573
3.	Language conference 2023 (FSHCONF) Rome, Italy	310
4.	Social Studies Conferences 2023 - FSHCONF Rome, Italy	226
5.	Topics - Conference on Social Sciences and Humanities	163
6.	Online Registration Social Sciences and Humanities Conference	106
7.	Registration - Conference on Social Sciences and Humanities	57
8.	Visa - Conference on Future of Social Sciences & Humanities	57
9.	Online Submission Social Sciences and Humanities Conference	40
10.	Topics - Conference on Future of Social Sciences and Humanities	36
11.	Virtual Presentation - Social Sciences & Humanities Conference	27

How are my engagement metrics trending?



How are my bounce rate & exit rate trending?



Page performance

Last 30 days

 Default Data
Click to select Univers ▼

Source ▼

Device Category ▼

Select date range ▼

Top KPI last 30 days vs previous year

Avg. Session Duration	Pageviews	Sessions	Pages / Session	Unique Pageviews	% Exit	% New Sessions
No data	No data	No data	No data	No data	No data	No data
No data	No data	No data	No data	No data	No data	No data



Page speed insights



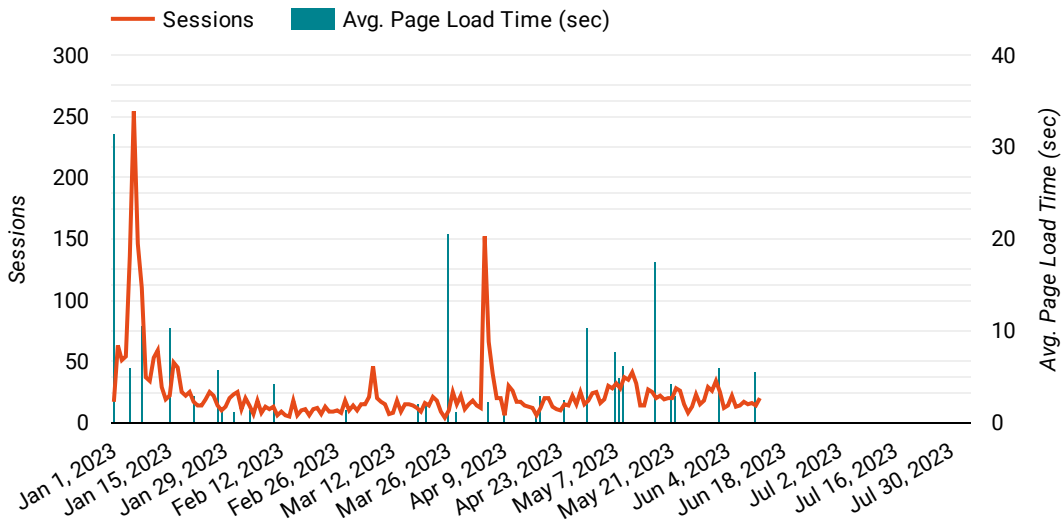
Default Data
Click to select Univers

Source

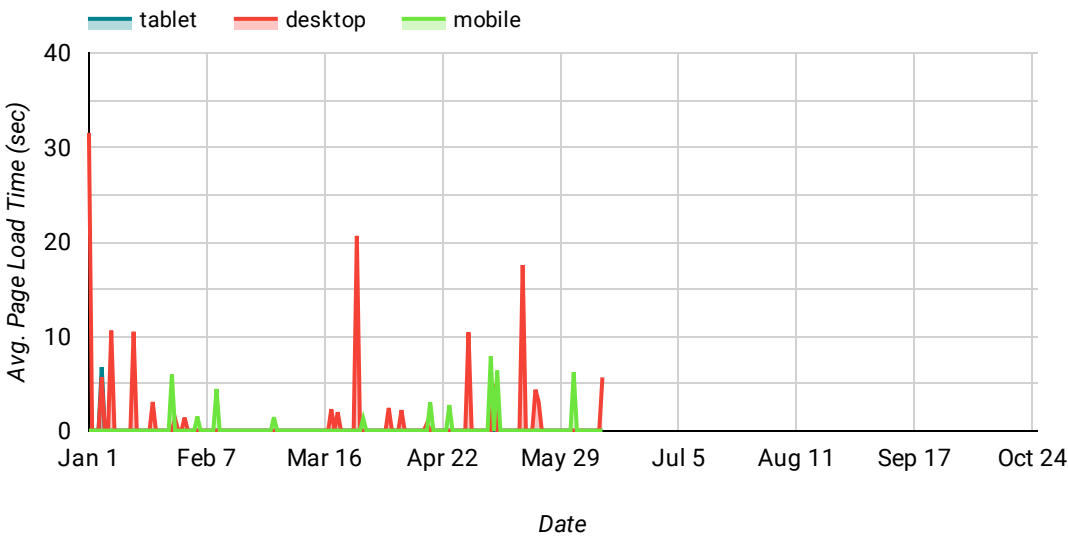
Device Category

Select date range

What's the average load time vs sessions?



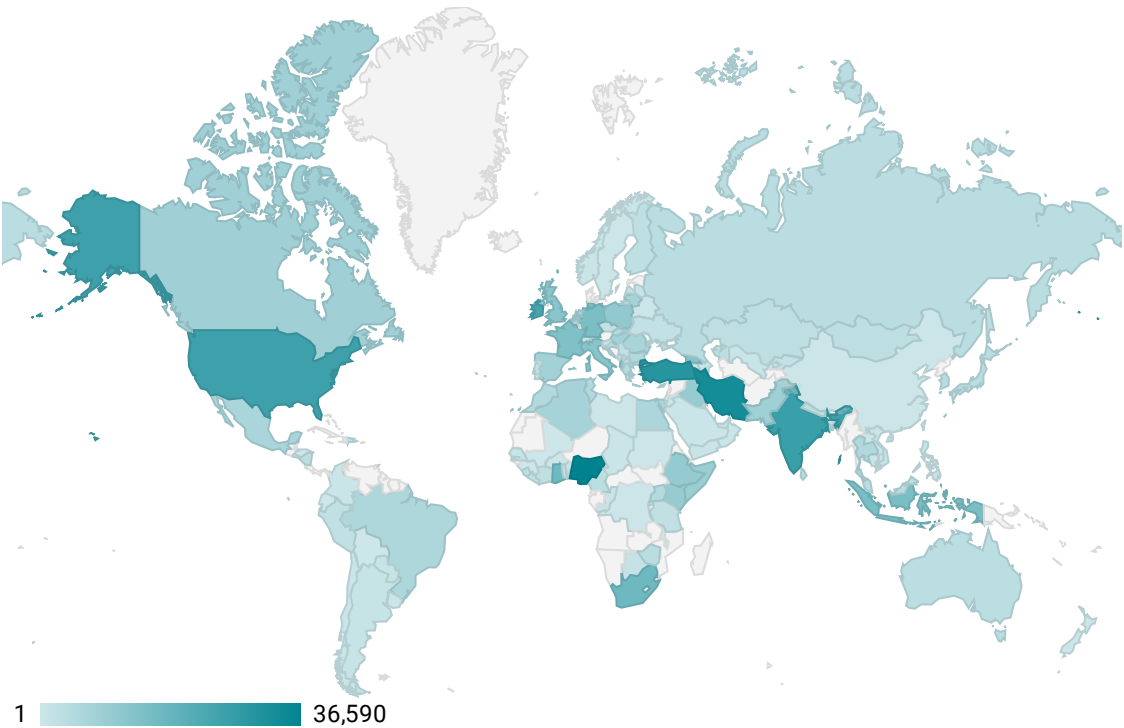
What's the average load time by device?



Destination URL by New User

	Destination URL	New Users
1.	(not set)	2,369
2.	https://www.fshconf.org/	338
3.	https://www.fshconf.org/language-and-literature/	10
4.	https://www.fshconf.org/social-sciences/	8
5.	https://www.fshconf.org/humanities/	7
6.	https://www.fshconf.org	4

What's the load time by country?



Organic Search Performance

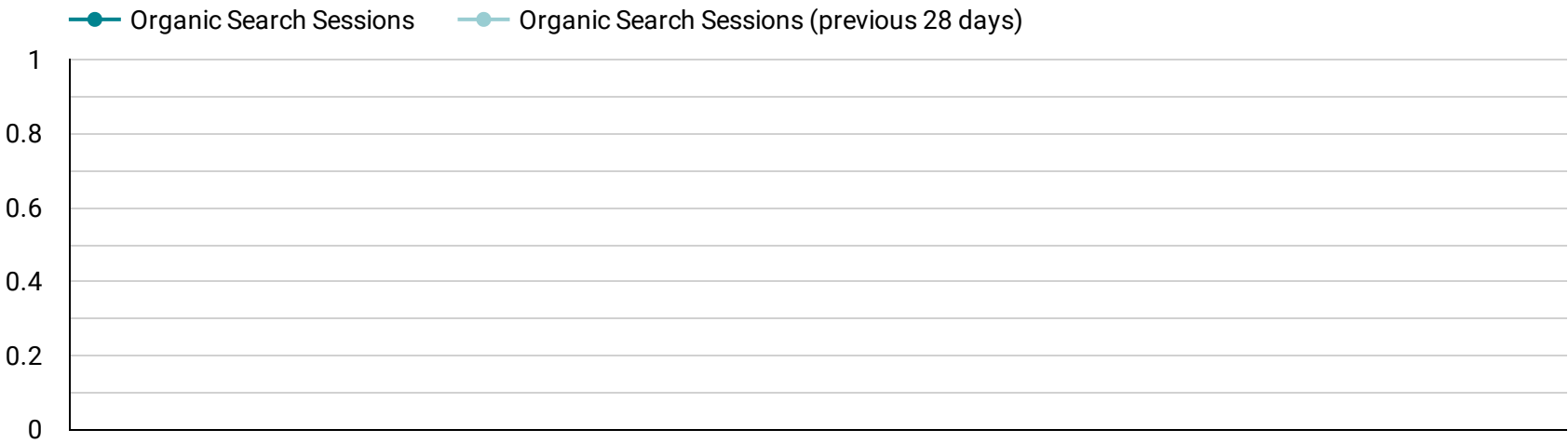
 Default Data
Click to select Univers ▼

Source ▼

Device Category ▼

Select date range ▼

What is the site's organic search sessions?



What is the site's organic goal search completions?

