



www.dunneeco.com

Email info@dunneeco.com

tel 057 93 22468

**Dunne Ecofit Ltd
Tanyard
Tullamore
Co Offaly**

Windows, Doors and Stairs






All of our windows and doors are custom-made and perfectly designed to enhance your extension, renovation or traditional newbuild. If you're looking to restore your period home to its former glory, there is a variety of authentic design options to

Timber Sash Window Horns

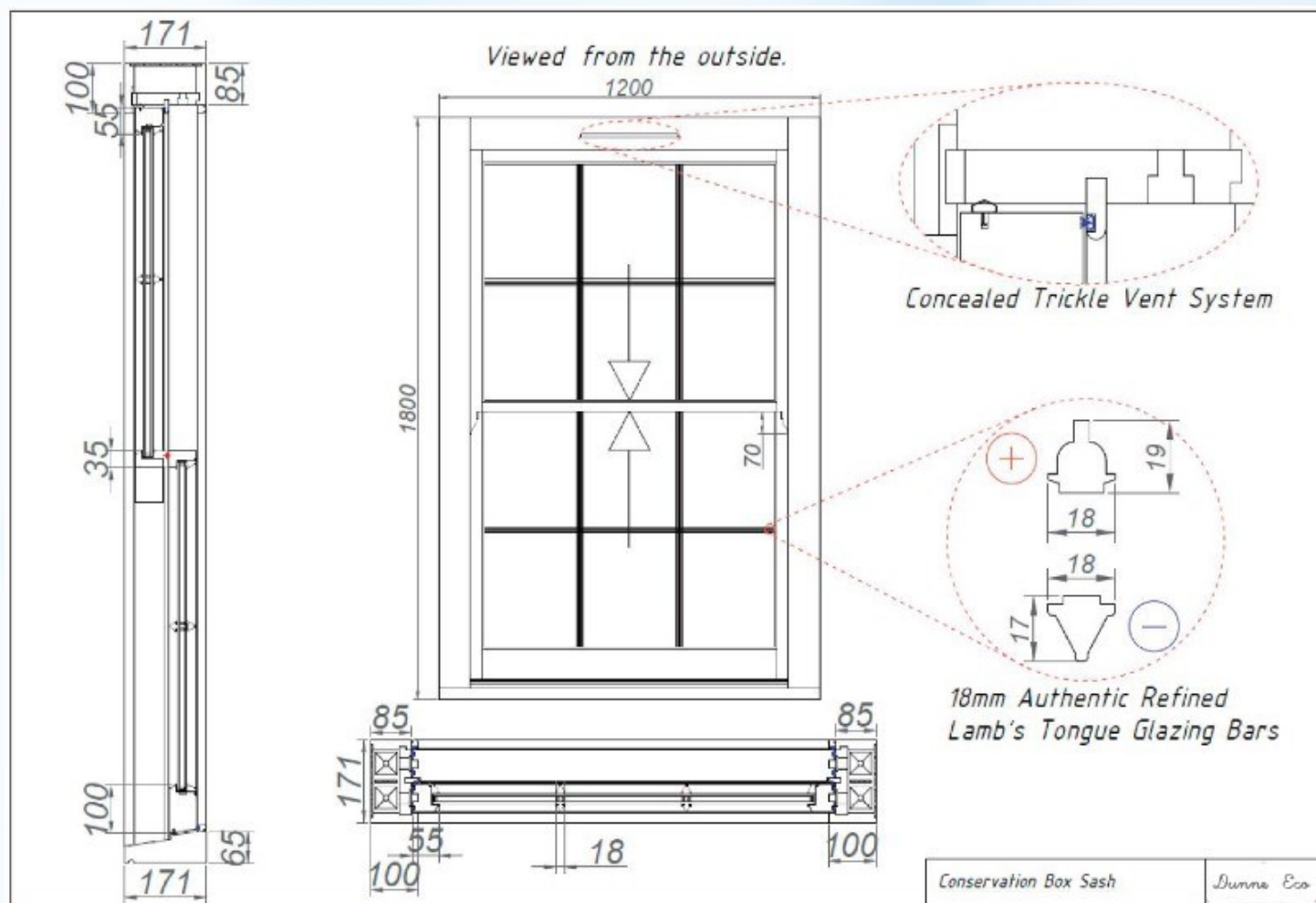
Beautifully Crafted Glazing Bars





Box Sash Timber Windows

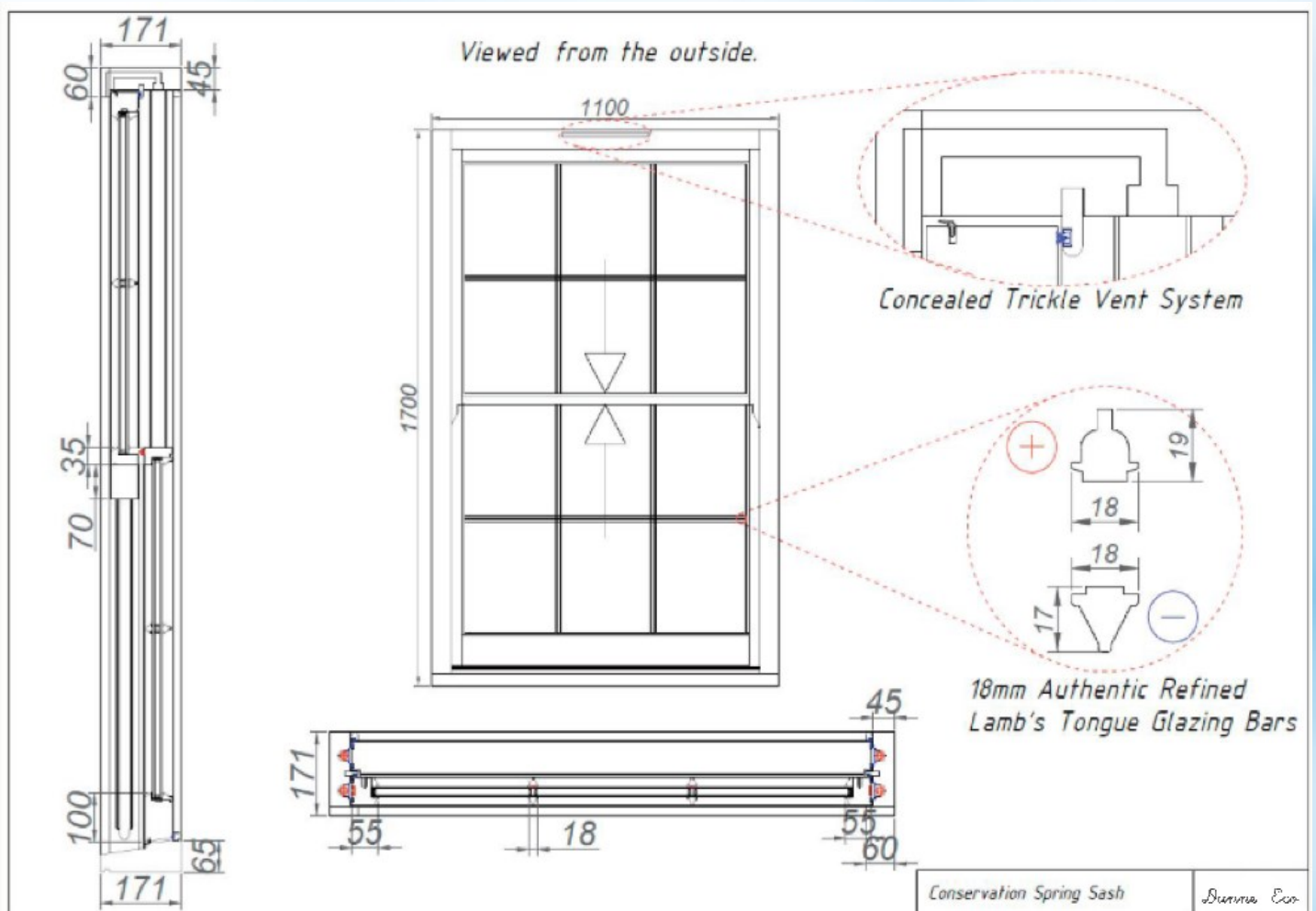
Since their inception in the 17th century, box sash timber windows have consistently been one of the most sought-after sash window styles, and are particularly popular in homes within conservation areas. Their fascinating history dates back to the Great Fire of London, when innovators of the time realised that fitting the box to a four inch recess of the external wall would reduce the risk of spreading fire. In addition to these practical advantages, masking 80% of the box behind the wall also gave the timber sash windows an understated elegance which quickly proved popular among designers of the period. Balanced on lead weights, our replacement wooden box sashes are completely made to measure. The sashes themselves are either hung on nylon cords or smooth-running chains, whichever you prefer. Choose from a 27 bespoke specification upgrades to enhance any feature of your exquisite timber sash windows, including your desired pulley wheel style or sash horn design.





Spring Sash Timber Windows

Late in the 20th century, the glazing industry welcomed a new product: the spiral balanced sash window, otherwise known as the spring sash timber window. This new design was able to be fitted directly into the structural aperture. While this was a viable advantage, some felt that the visible sash springs also cheapened the charm of the original timber sash windows. Fast-forward a hundred years or so, and Dunne Eco Timber Windows' innovative carpenters have created a new option: an exclusive spring sash timber window with 'hidden' springs, thereby maintaining the character of the traditional sash window. This state-of-the-art spring sash wooden window retains both the slim glazing bars of the box sash window and boasts a finer sash window box. Our innovative spring sash timber window has proven incredibly popular among new-build and extension projects, where the slimmer box can be fitted directly into the structural opening.








Box Sash Timber Windows

Since their inception in the 17th century, box sash timber windows have consistently been one of the most sought-after sash window styles, and are particularly popular in homes within conservation areas. Their fascinating history dates back to the Great Fire of London, when innovators of the time realised that fitting the box to a four inch recess of the external wall would reduce the risk of spreading fire. In addition to these practical advantages, masking 80% of the box behind the wall also gave the timber sash windows an understated elegance which quickly proved popular among designers of the period.

Balanced on lead weights, our replacement wooden box sashes are completely made to measure. The sashes themselves are either hung on nylon cords or smooth-running chains, whichever you prefer. Choose from a 27 bespoke specification upgrades to enhance any feature of your exquisite timber sash windows, including your desired pulley wheel style or sash horn design.



IRONMONGERY



- ❖ Narrow Lockable Fitch Fasteners
- ❖ Cast Sash Lifts
- ❖ Heavy Duty Roller Sash Restrictors

- ❖ 2" Sash Rounded Axle Pulleys
- ❖ Optional "D" Handles, Smooth Sash Chains
- ❖ Polished Chrome, Satin Chrome & Polished Brass Finish



Our Heritage, Our Legacy, Our History: How, When, and Where we started.

Charles on the right and Joe in 1928



Steam power in 1916



Joe and Noel in the 1950's



Joe in the 1960's



1st Generation 1903 to 1942



2nd Generation 1942 to 2014



3rd Generation 1982 to present day



The staff heading to work in the late 40's



Joe, Sean and Cathal with the Lads in 1950's



Joe working on the Saw Bench 1945



Transport to work in the early 50's

