

# Sales Overview

Year

2019	2020	2021
------	------	------

MonthShort

Jan	Feb	Mar	Apr	May	Jun	Jul	Aug	Sep	Oct	Nov	Dec
-----	-----	-----	-----	-----	-----	-----	-----	-----	-----	-----	-----

Customer City

All

Sub Category

All

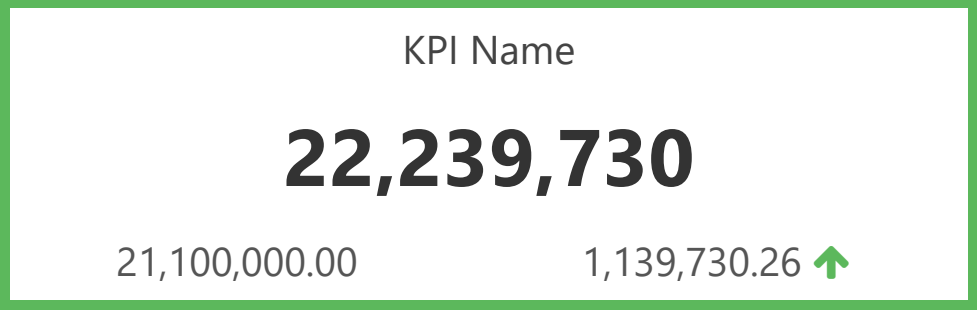
Product Category

All

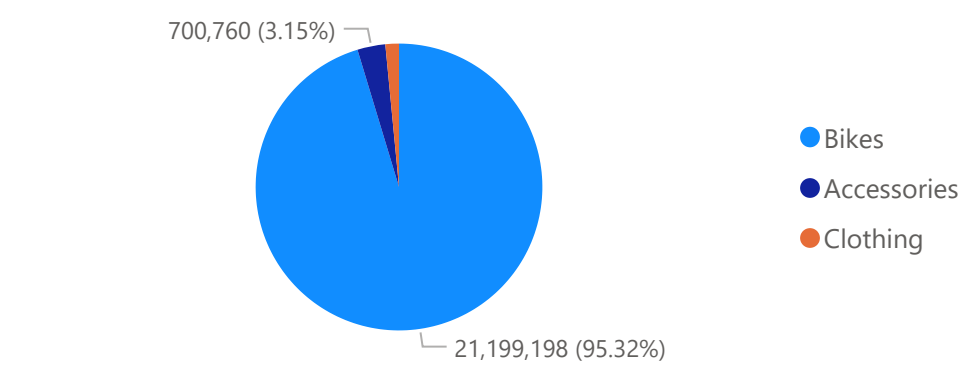
Product Name

All

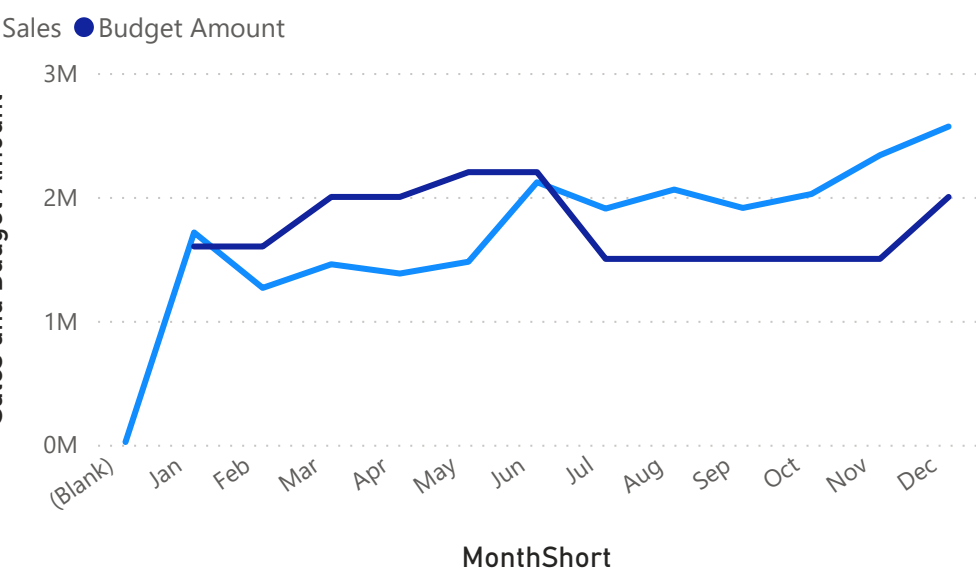
Sales, Budget Amount and Sales - Budget



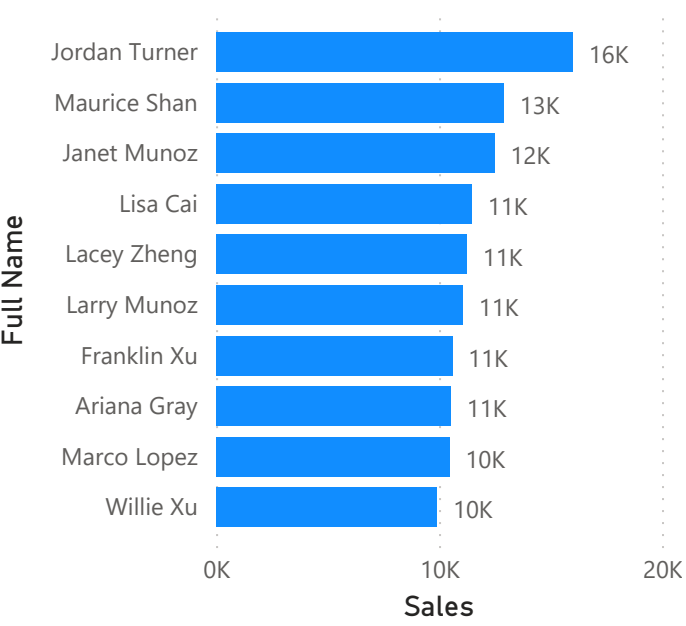
Sales by Product Category



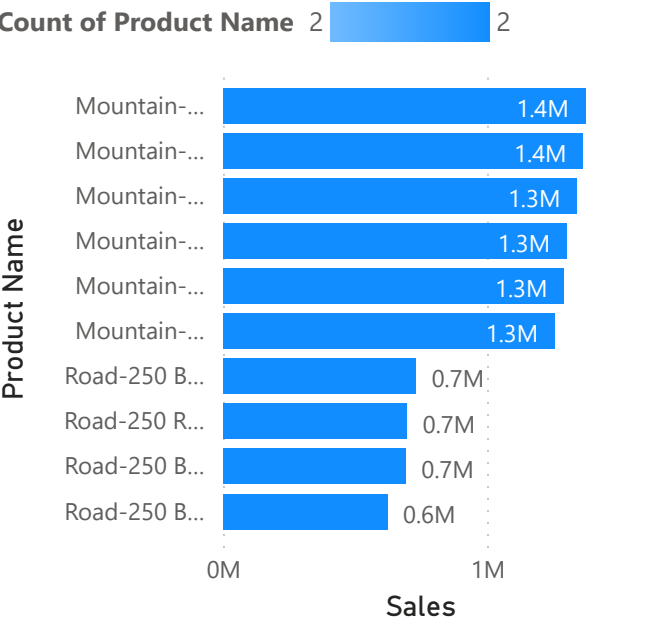
Sales and Budget Amount by MonthShort



Sales by Full Name



Sales by Product Name



Sales by Customer City



Sales Overview

Year

20192020

MonthShort

JanFebMarAprMayJunJulAugSepOctNovDec

Customer City

All

Sub Category

All

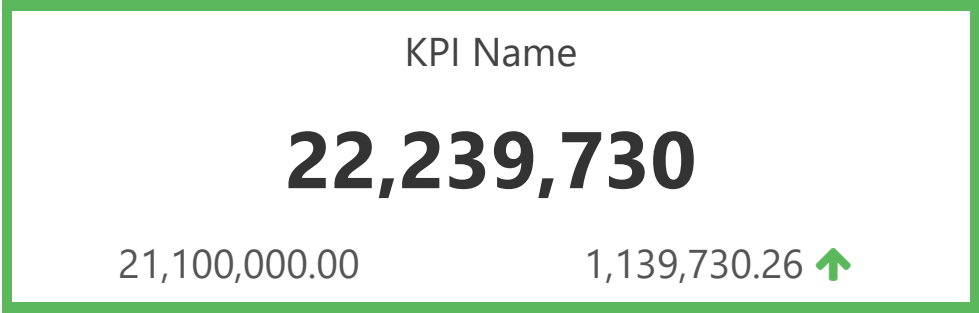
Product Category

All

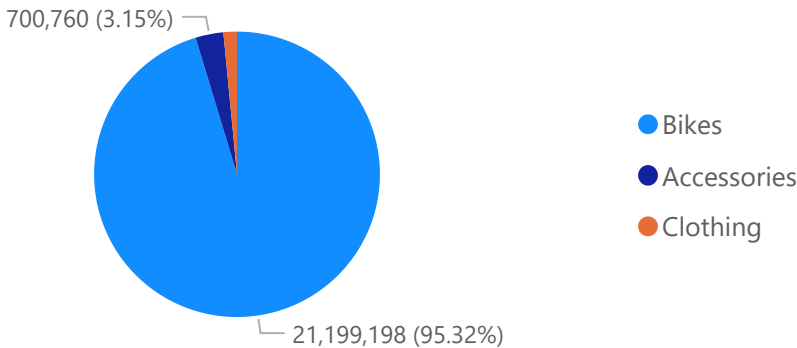
Product Name

All

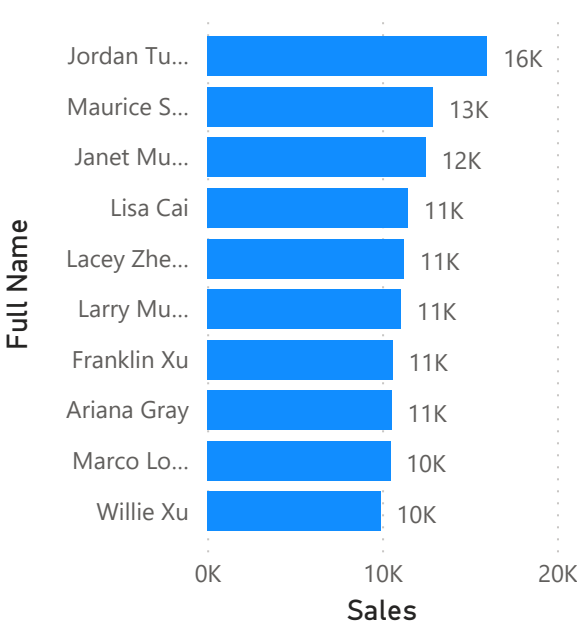
Sales, Budget Amount and Sales - Budget




Sales by Product Category



Sales by Full Name



Sales by Product Name



Customers	1	2	3	4	5	6	7	8	9	10	11	12	
Aaron Adams					118								
Aaron Alexander													
Aaron Baker									1,751				
Aaron Bryant					59				75				
Aaron Butler		15											
Aaron Campbell									1,155				
Aaron Carter		40											
Aaron Chen								40					
Aaron Coleman													
Aaron Collins											2,469		
Aaron Diaz				2,451									
Aaron Edwards							94						
Aaron Evans						2,433							
Aaron Flores								839					
Aaron Foster							2,430					2	
Aaron Gonzales												1	
Total	21,890	1,713,150	1,265,785	1,456,417	1,381,698	1,476,905	2,118,752	1,905,840	2,059,556	1,911,153	2,023,451	2,336,928	2,568