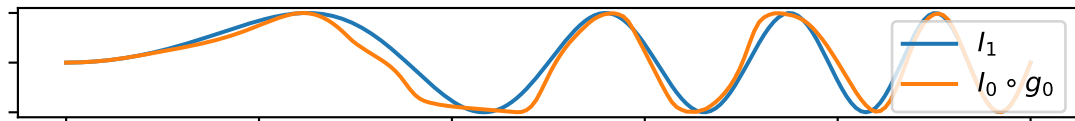
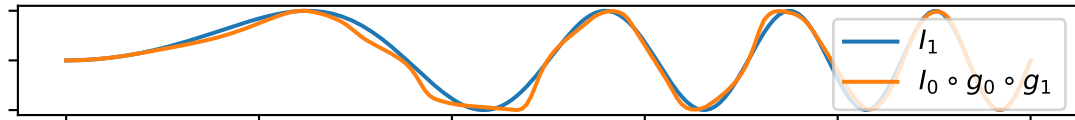


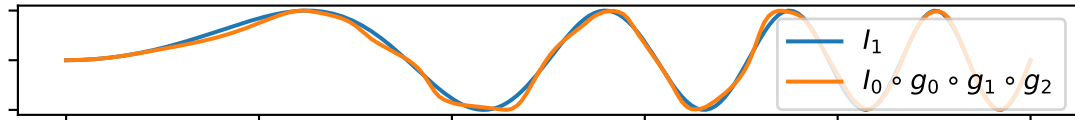
$$\lambda = \frac{3^0}{2^0}$$



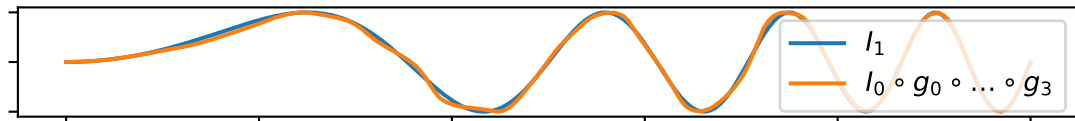
$$\lambda = \frac{3^1}{2^0}$$



$$\lambda = \frac{3^2}{2^0}$$



$$\lambda = \frac{3^3}{2^0}$$



$$\lambda = \frac{3^4}{2^0}$$

