











|  SINitrogen  | Phosphorus  | Oxygen  | Turbidity  | Ecoli  | Temperature  | pH  | Ammonia  | Nitrate  |        |
|---|--|--|---|---|---|--|---|---|--------|
| Low   | 0.0001   | 0.0001   | 70  | 0.0001  | 1.0e-04   | 0.0001   | 6.7   | 1e-04   | 0.0001 |
| High  | 0.1650   | 0.0150   | 100   | 5.6000  | 5.5e+02   | 21.5000  | 7.8   | 2e-01   | 2.4000 |

Showing 1 to 2 of 2 entries