



Let's go!



Your Spotify Wrapped in Power BI



Navigate through the tabs to uncover detailed insights about your favorite tracks, artists, and listening habits and more.



Explore your listening trends over 11 years!



Total minutes listened

The total time you spent enjoying music on Spotify.

320,49K

Your best day

The day you listened the most music. A record-breaking moment!

2024-12-15

Artists played

The number of unique artists who defined your journey.

4 078

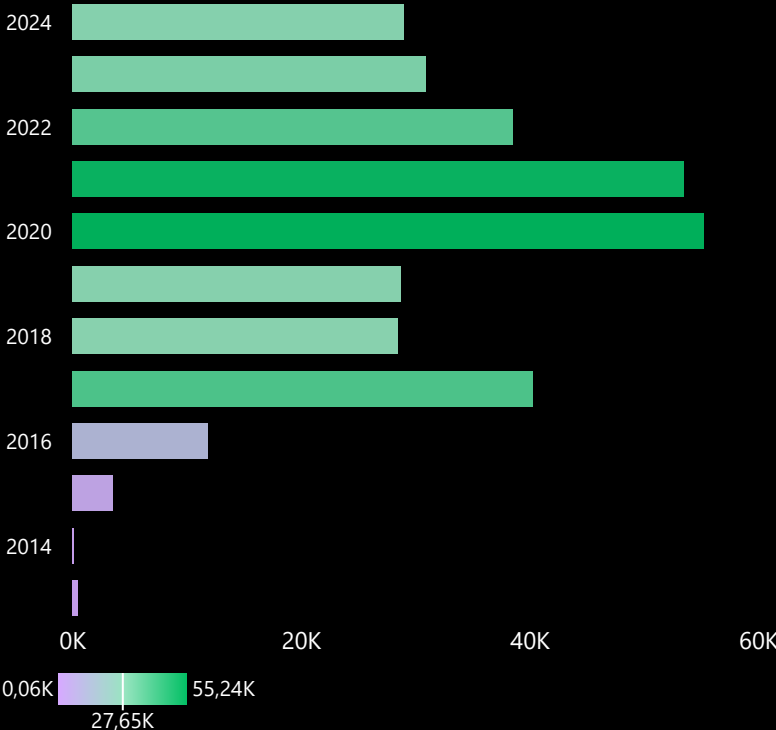
Tracks played

The total number of unique songs you've listened to.

13 518


Yearly listening trends

See how your listening habits changed year by year. Which year was the most musical for you?



Your top 5 artists

Discover the artists who shaped your Spotify journey. Each block represents their contribution to your total listening time



Customize your view



Your favorite artists – top performers



Dive into the world of your favorite artists. Find out who dominated your playlists and discover their impact on your listening habits.

Your favorite artist

The artist you've listened to the most.

The Beatles

Tracks by top artist

The number of unique tracks you've enjoyed from your favorite artist.

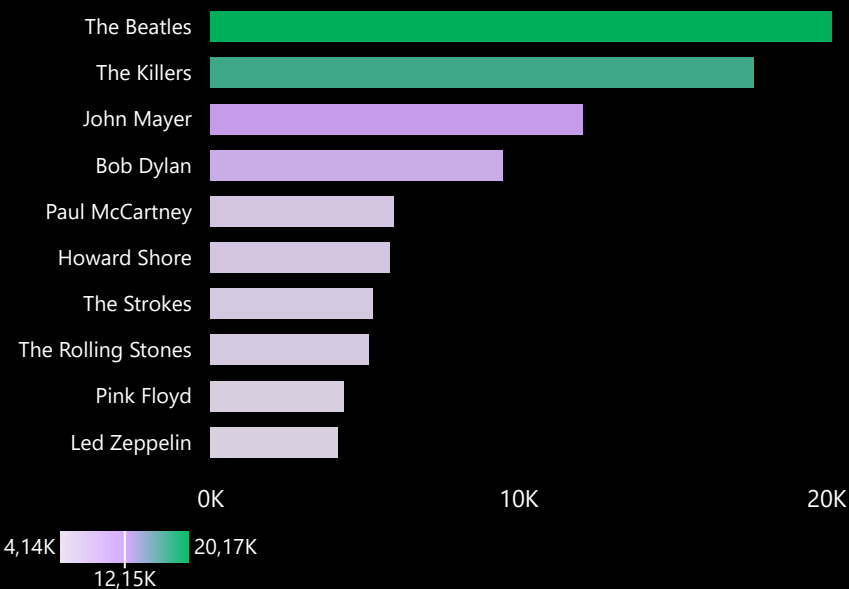
470

Customize your view



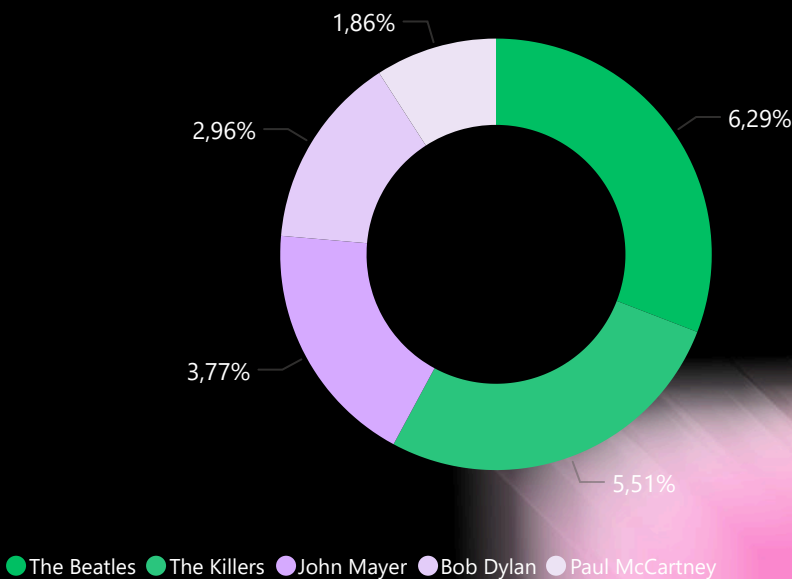
Top 10 artists by listening time

See which artists defined your listening journey. The longer the bar, the more time you've spent with their music.



Your favorite artist's share

How much of your listening time did your favorite artist claim? Discover their share of your total music experience.



Your top tracks – the hits of your playlist



Discover the songs that shaped your listening experience. From all-time hits to deep favorites, these tracks stood out the most.

Your favorite track

The song you listened to the most. It's been on repeat!

Skip rate

The percentage of tracks you skipped. A reflection of how selective you are with your music.

Customize your view



Ode To The Mets

5,26%

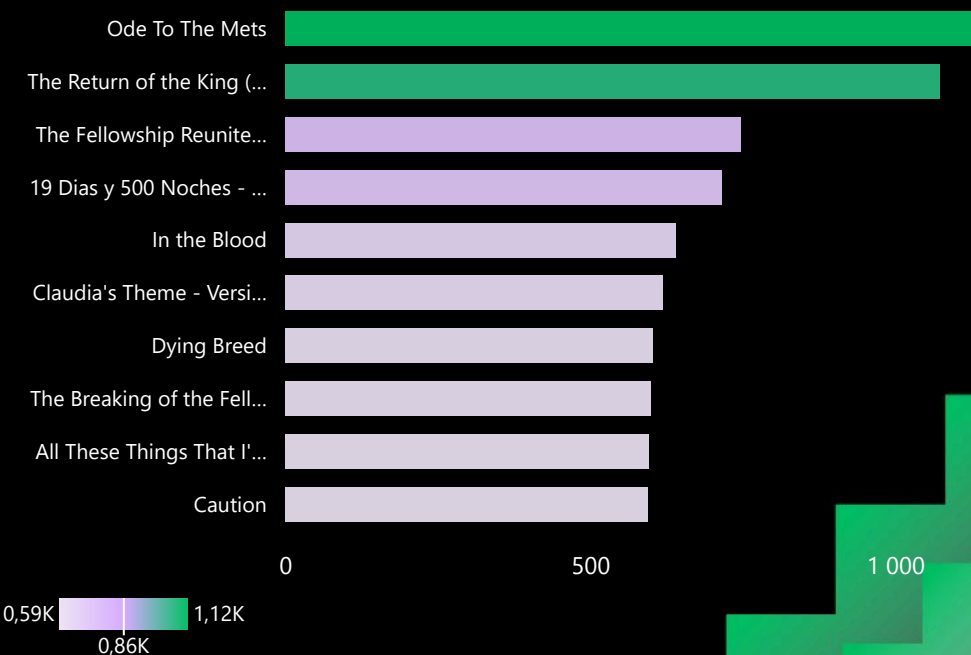
Your top tracks

Discover the tracks that kept you hooked. Here's a detailed breakdown of your favorites.

Track name	Artist	Album	Listening time (min)
Ode To The Mets	The Strokes	The New Abnormal	1 124
The Return of the King (feat. Sir James Galway, Viggo Mortensen and Renee Fleming)	Howard Shore	The Lord of the Rings: The Return of the King	1 073
The Fellowship Reunited (feat. Sir James Galway, Viggo Mortensen and Renée Fleming)	Howard Shore	The Lord of the Rings - The Return of the King - The Complete Recordings	746
19 Dias y 500 Noches - En Directo	Joaquín Sabina	Nos Sobran Los Motivos	715
In the Blood	John Mayer	The Search for Everything	640
The Breaking of the Fellowship (feat. "In Dreams")	Howard Shore	The Lord of the Rings: The Fellowship of the Ring (Original Motion Picture Soundtrack)	600
All These Things That I've Done	The Killers	Hot Fuss	596

Listening time by track

Which tracks kept you hooked? Explore your top songs ranked by listening time.



The Rhythm of Your Day – Listening Patterns



Discover your unique listening patterns. See how your habits change across different times and days, and explore the impact of shuffle mode on your music experience.



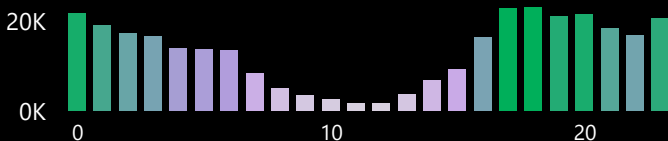
Your most active hour

The hour when you listened to the most music. Is it your morning energy boost or late-night jam session?

18

Listening by hour

See the distribution of your listening habits throughout the day. Which hours do you spend the most time with your favorite tunes?



Shuffle mode usage

The percentage of tracks played in shuffle mode. Do you prefer surprises or carefully curated playlists?


74,69%

Customize your view



Listening patterns by day and hour

Explore your listening habits across days and hours. Which time of day is your music sweet spot?



The day you set your listening record



Let's dive into your best day on Spotify. See how your record-breaking listening unfolded, hour by hour and track by track.

Record day

The day when you listened to the most music. A true highlight of your Spotify journey!

15-08-2020

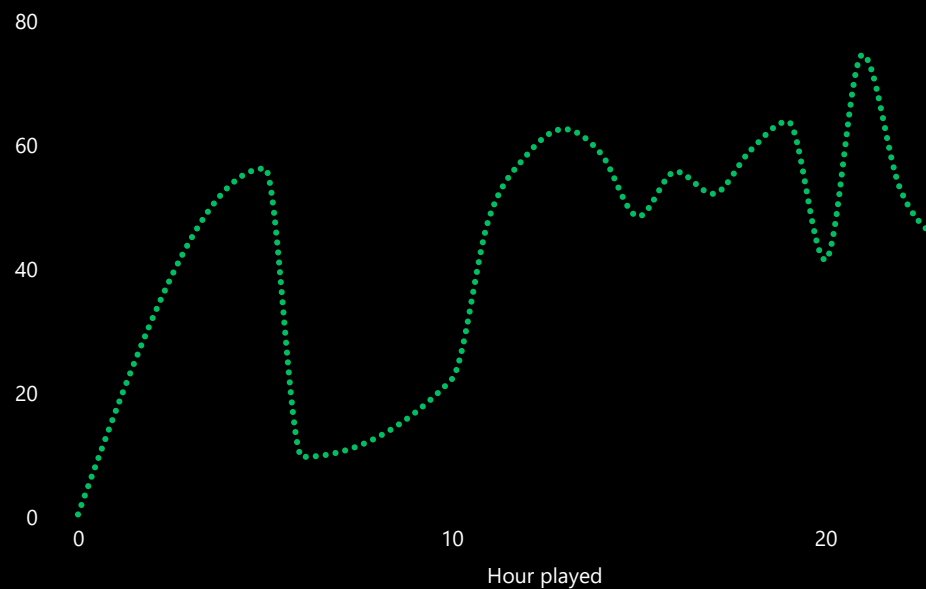
Total listening time

The total minutes you spent enjoying music on this unforgettable day

809,46

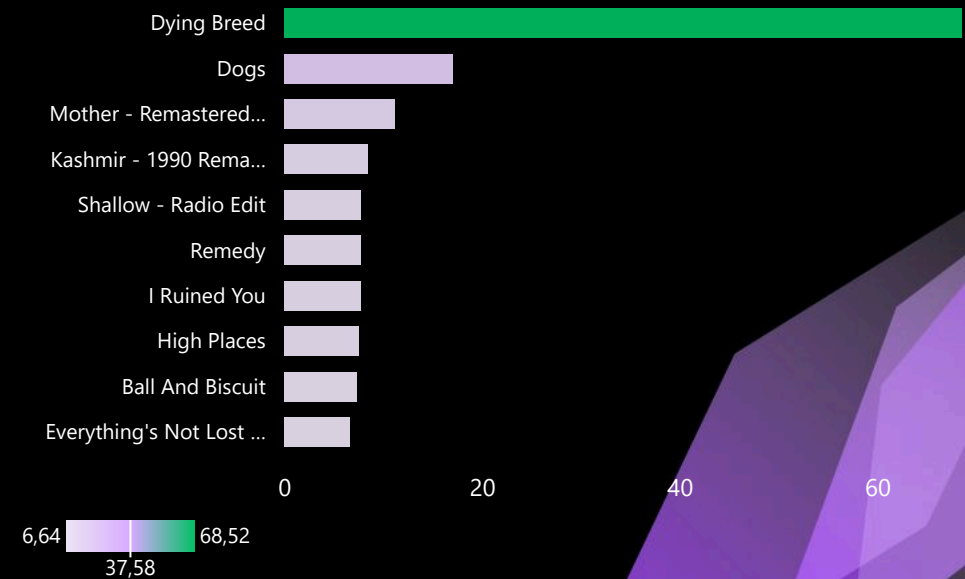
Listening hour by hour

Explore how your record-breaking day unfolded. Which hours were the most musical?



Tracks played on your best day

Discover the tracks that made your record day unforgettable. Each bar represents the time spent listening to a favorite track.



Your devices and platforms – the tools of your music journey



Take a closer look at the platforms and devices you used to enjoy your favorite tunes. Which one is your go-to for music streaming?

Your favorite platform

The platform where you spent the most time listening. Is it your phone, computer, or something else?

android

Listening time share

Discover how much time you spent on each platform. See which one dominated your music habits.

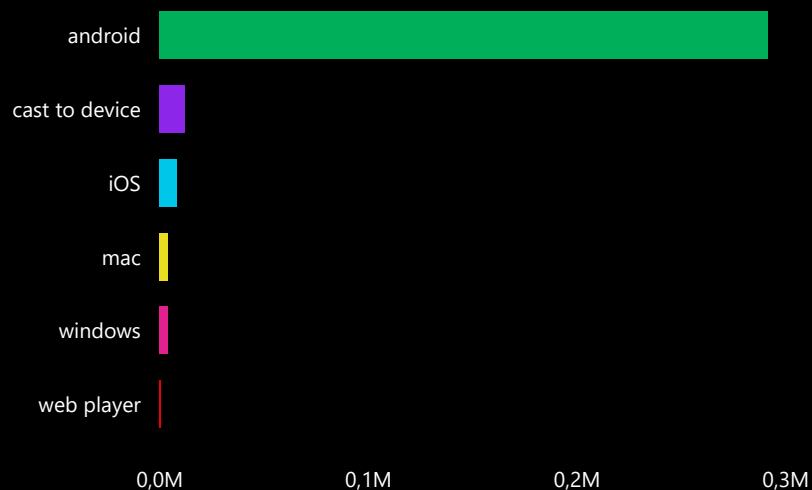
90,95%

Customize your view



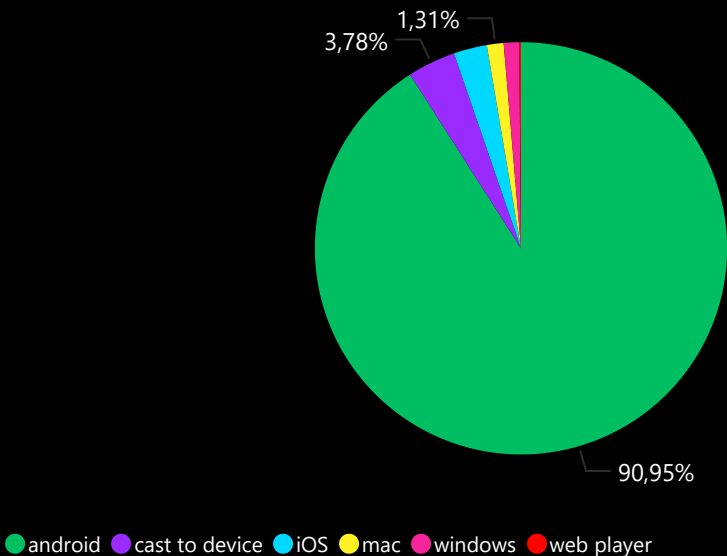
Listening time by platform

See how your listening time is distributed across different platforms. Which one had the biggest impact on your music journey?



Platform usage breakdown

Discover the share of listening time for each platform. Do you stick to one device or mix it up?



Highlights summary – the soundtrack of your life



Let's celebrate your music journey! Here's a summary of your favorite tracks, artists, and listening milestones from the past year.

Your personalized music story

Your highlights, personalized just for you! See the key moments that made your Spotify year so special.

In 2013–2024, you listened to 320.49K minutes of music. Your favorite artist was The Beatles, and your most-played track was 'Ode To The Mets'.

[Go to Detailed Analysis](#)

[Customize your view](#)



Your musical journey is unique. As this chapter ends, get ready to create new memories with your favorite tunes.