

Hello Martin! Please read the following... it will help you to understand and correct the website. ThankYou!

## ✓ Here's how we'll proceed:

For each category, I'll provide:

1. **What's Working** (strengths to keep)
2. **What's Not Working** (issues for 2–4 year olds)
3. **Simple Alternatives** (easy-to-implement fixes)
4. **Optional Enhancements** (ideas to elevate the experience)

All in **English**, with a tone that's clear and constructive — perfect for sharing with your partner or team.

## 📁 Categories we'll cover (one at a time):

1. **Home Page**
2. **Missions**
3. **Progress Tracker**
4. **Community**
5. **Hall of Fame**
6. **Subscription & Monetization** (*coming soon*)
7. **Parent Zone / Settings** (*optional but helpful*)

# 🏠 Category 1: Home Page

## ✔ What's Working Well:

- **Friendly tone:** “Today’s Mission” and “Daily Little Victories” are warm and encouraging
- **Visual energy:** Bright colors and playful icons create a joyful atmosphere
- **Interactive button:** “Hear from Nimi” adds a voice element that’s perfect for young children
- **Clear call-to-action:** Buttons like “Start Learning Adventure” are well placed

## ⚠ What's Not Working for Ages 2–4:

- **Too many buttons at once:** “Start Learning Adventure,” “View Progress,” “Community” — overwhelming for toddlers
- **Abstract language:** “Daily Little Victories” and “Start your learning journey” are hard to grasp
- **Complex navigation bar:** Tabs like “Missions,” “Community,” “Language,” “Profile” are too advanced
- **Visual clutter:** Multiple sections and bright colors compete for attention
- **Adult info visible:** Date, weather, and streak counters aren’t useful for kids

## ✔ Simple Alternative Layout (Kid-Friendly Version)

Section	Description
❑ Welcome Area	Nimi character says: “Hi there! Ready to play?” (with voice + animation)
▶ Main Button	One big button: <b>“Start Today’s Adventure”</b>
★ Progress Bar	Simple visual bar: “You’ve earned 2 stars today!”
🎧 Voice Option	“Hear from Nimi” button always visible
👤👤👤 Parent Icon	Small icon in corner for parents (access settings, weather, profile, etc.)

## ✨ Optional Enhancements:

- Add a **soft background animation** (e.g. Nimi waving or bouncing gently)
- Use **pastel colors** to reduce visual overload
- Include a **daily greeting**: “Welcome back, [child’s name]!”
- Add a **“Surprise of the Day”** box with a sticker or sound reward

## 🔑 Category 2: Missions

### ✓ What's Working Well:

- **Daily structure:** “Day 1,” “Day 2,” etc. gives a sense of progression
- **Short activities:** 5–10 minute tasks are perfect for toddlers’ attention spans
- **Creative content:** Songs, flipbooks, and emotion-based tasks are age-appropriate
- **“Hear from Nimi”** button adds a comforting voice guide
- **Completion system:** Encourages follow-through and celebration

### ⚠ What's Not Working for Ages 2–4:

- **Locked missions with padlocks:** Can feel discouraging or confusing
- **Text-heavy descriptions:** Too much reading for young children
- **No visual previews:** Activities lack icons or thumbnails to help kids choose
- **Rigid progression:** Only one mission unlocked at a time may frustrate curious kids
- **Adult interface elements:** Date, weather, and streak counters are unnecessary

### ✓ Simple Alternative Layout (Kid-Friendly Version)

Element	Description
📁 Mission Cards	Show 3–4 missions with large icons (e.g. 🎵 song, 🎨 art, 📖 story)
👂 Voice Preview	Tap to hear Nimi explain each mission in simple words
✓ Completion Button	“I did it!” button appears after activity (manual or automatic)
🌟 Visual Feedback	Stars, stickers, or animations after completion
🔒 Locked Missions	Replace padlocks with soft shadows or “Coming Soon!” bubbles

### ✨ Optional Enhancements:

- Add a **“Free Play” mode** where kids can revisit favorite missions
- Include a **parent toggle** to unlock or skip missions manually
- Use **gentle transitions** between missions (e.g. fade-in, Nimi guiding the child)
- Add a **“Mission of the Day”** spotlight with a fun animation

## 🌱 Category 3: Progress Tracker

### ✔ What's Working Well:

- **Stage-based growth:** “Start,” “Growing,” “Blooming,” “Shining,” “Master” is a great concept
- **Visual elements:** Stars, badges, and icons make progress tangible
- **Encouraging tone:** “Incredible progress!” and “Daily Little Victories” are uplifting
- **“Hear from Nimi”** button adds warmth and guidance

### ⚠ What's Not Working for Ages 2–4:

- **Too many stages:** 5 levels may be too abstract for toddlers
- **Zero progress messaging:** “0 missions completed” can feel discouraging
- **Locked rewards:** Padlocks and “Mystery Badge” may confuse or frustrate kids
- **Adult data visible:** Date, weather, and streak counters aren't relevant for children
- **No immediate feedback:** Kids need instant celebration after each task

### ✔ Simple Alternative Layout (Kid-Friendly Version)

Element	Description
★ Progress Bar	3 stages only: “Start,” “Grow,” “Bravo!” with icons (sprout, flower, star)
🎉 Celebration Zone	After each mission, show stars, confetti, or Nimi saying “Great job!”
🎁 Reward Preview	Show blurred or glowing sticker as “Coming Soon!” instead of padlock
👤 Personalized View	“Hi [Name]! You’ve earned 2 stars today!”
👤👤👤 Parent Access	Full progress history and streaks visible only in parent dashboard

### ✨ Optional Enhancements:

- Add a **progress garden:** each completed mission grows a flower or tree
- Include **animated badges** that sparkle or bounce when unlocked
- Let Nimi **narrate progress:** “You’re blooming beautifully!”
- Use **gentle sounds** (chimes, giggles) to reinforce success

## Category 4: Community (Piko Community)






### ✓ What's Working Well:

- **Creative sharing:** Uploading drawings or photos encourages self-expression
- **Positive tone:** “Celebrate your creations with friends!” is uplifting
- **Clear buttons:** “Share Your Creation” and “Upload Photo” are easy to spot
- **Gallery concept:** A visual space to showcase work is engaging
- **“Hear from Nimi”** button adds a friendly guide

### ⚠ What's Not Working for Ages 2–4:

- **Abstract language:** “Celebrate your amazing creations” may be unclear for toddlers
- **Complex filters:** Sorting by mission, privacy settings, etc. are too advanced
- **No visual feedback:** Gallery lacks stars, hearts, or animations to celebrate each post
- **Missing Nimi AI presence:** No voice or character guiding the child through sharing
- **Adult tools visible:** Privacy toggles and filters should be hidden from kids

### ✓ Simple Alternative Layout (Kid-Friendly Version)

Element	Description
 Creation Cards	Big thumbnails with child’s name and a star or heart icon
 Nimi Guide Voice	“Want to show your drawing? I’ll help you!” (spoken + animated bubble)
 Celebration Tags	“Bravo!” or “Amazing!” stickers appear on each new post
 Share Button	One big button: “Show My Drawing!” with icon
 Parent Controls	Filters, privacy, and sorting hidden in parent dashboard

### ✨ Optional Enhancements:

- Add a **“Friend of the Week”** spotlight with a gentle animation
- Include **reaction stickers** kids can tap (stars, smiley faces, hearts)
- Let Nimi **narrate the gallery**: “Look what your friends made!”
- Use a **soft carousel** to scroll through creations one at a time

## 🏆 Category 5: Hall of Fame

### ✔ What's Working Well:

- **Fun titles:** “Creative Genius,” “Master Builder,” “Color Wizard” are playful and affirming
- **Visual avatars:** Personalized icons make the space feel friendly
- **Success tracking:** Streaks and badges encourage consistency
- **Navigation links:** Easy access to Missions and Community
- **“Hear from Nimi”** button adds a warm touch

### ⚠ What's Not Working for Ages 2–4:

- **Too many titles:** “Creative Genius,” “Master Builder,” etc. may be hard to understand
- **Streak counters:** “7-day streak” or “10-day streak” can feel abstract or discouraging
- **Ranking implication:** Displaying multiple profiles with stats may lead to comparison
- **Adult info visible:** Weather, date, and streaks aren't relevant for kids
- **No immediate feedback:** Kids need instant celebration, not just stats

### ✔ Simple Alternative Layout (Kid-Friendly Version)

Element	Description
★ Spotlight Zone	One child featured at a time: “Look what [Name] made!” with animation
□ Friendly Titles	Use simple labels: “Little Artist,” “Color Star,” “Explorer Nimi”
🎉 Celebration Effects	Confetti, sparkles, or Nimi voice saying “Bravo!” when featured
🖼 Gallery View	Scrollable cards with drawings and stars, no stats or streaks
👤👤👤 Parent Dashboard	Full stats, streaks, and history available only to parents

### ✨ Optional Enhancements:

- Add a **“Surprise Spotlight”** where Nimi randomly celebrates a child's work
- Include **animated badges** that light up when earned
- Let kids **record a voice message** with their creation: “This is my rainbow!”
- Use **gentle transitions** between featured profiles (fade-in, bounce)

## Category 6: Subscription & Monetization

### ✓ What's Working Well (Conceptually):

- **Affiliates & revenue sharing:** Great for building a collaborative ecosystem
- **Subscription model:** Encourages long-term engagement and supports content growth
- **Potential for premium features:** Unlocking extra missions, voice packs, or printable content is appealing
- **Parent-focused monetization:** Keeps the child's experience safe and distraction-free

### ⚠ What Needs Careful Handling:

- **No visible pricing for kids:** Children should never see payment prompts or locked content with dollar signs
- **Avoid ads or upsells in child view:** Even subtle monetization can break trust with parents
- **Affiliate links must be parent-only:** Keep all external links and offers behind a secure parent wall
- **Subscription tiers must be simple:** Avoid complex plans — clarity builds trust

### ✓ Simple Monetization Structure (Parent-Facing Only)

Tier Name	What It Unlocks	Price (Example)
🌱 Free Plan	Daily missions, progress tracker, basic community	\$0
★ NIMI Plus	Extra missions, voice packs, printable activities	\$4.99/month
👤👤👤 Family Plan	All features + multiple child profiles + parent tools	\$7.99/month

### 🔒 Parent Dashboard Features:

- **Manage subscription**
- **Invite affiliates / track referrals**
- **Access premium content library**
- **Control child's access to features**
- **View analytics (progress, engagement)**

### ✨ Optional Enhancements:

- Offer a **7-day free trial** with Nimi Plus
- Include **seasonal bundles** (e.g. Back-to-School pack, Holiday pack)
- Let affiliates earn **rewards or badges** they can showcase in their dashboard
- Add a “**Gift NIMI**” option for schools or families

## ✂ Category 7: Parent Zone / Settings

### ✓ What’s Working Well (Conceptually):

- **Centralized control:** A dedicated space for parents to manage everything
- **Privacy & progress tools:** Essential for trust and transparency
- **Subscription and affiliate access:** Keeps monetization out of the child’s view
- **Potential for customization:** Tailoring the experience to each child’s needs

### ⚠ What Needs Careful Handling:

- **Avoid mixing child and parent tools:** Kids shouldn’t see toggles, filters, or analytics
- **Overcomplicated menus:** Parents need clarity, not clutter
- **No default access:** Parent Zone should be behind a secure icon or login
- **Too much data at once:** Break down insights into digestible summaries

### ✓ Simple Parent Zone Layout

Section	Description
👤 Child Profiles	Add/manage multiple children with age-based content filters
📊 Progress Reports	View stars earned, missions completed, favorite activities
🔒 Privacy Settings	Control sharing, gallery visibility, and voice features
💳 Subscription	Manage plan, billing, and trial options
📁 Affiliates	Track referrals, view earnings, access promo tools
🛠 Customization	Choose themes, voice packs, and mission types

### ✨ Optional Enhancements:

- Add a “**Weekly Summary**” email or dashboard card:
- Include a “**Parent Tips**” section with ideas for extending learning offline
- Let parents **preview missions** before unlocking them
- Offer a “**Quiet Mode**” toggle to reduce animations or sounds during certain hours

## 🎯 Final Thoughts



With these 7 categories now fully analyzed and simplified, you’ve got a strong foundation for a site that’s:

- Engaging for children
- Empowering for parents
- Scalable and sustainable for your team

## 🗒️👤 Category 4: Community (with Nimi AI)

### ✅ What’s Working Well:

- **Creative sharing:** Kids can upload drawings and photos — great for self-expression
- **Positive tone:** “Celebrate your creations with friends!” encourages pride
- **Clear buttons:** “Share Your Creation” and “Upload Photo” are easy to use
- **Gallery concept:** A visual space to showcase work is engaging

### ⚠️ What Needs Improvement:

- **No Nimi AI guidance:** Kids don’t get help or encouragement during the sharing process
- **Abstract language:** “Celebrate your amazing creations” may be unclear for toddlers
- **Complex filters:** Sorting by mission, privacy settings, etc. are too advanced
- **No visual feedback:** Gallery lacks stars, hearts, or animations to celebrate each post
- **Adult tools visible:** Privacy toggles and filters should be hidden from kids

### ✅ Updated Layout with Nimi AI

Element	Description
👤 Nimi Voice Guide	“Want to show your drawing? I’ll help you!” (spoken + animated bubble)
🖼️ Creation Cards	Big thumbnails with child’s name and a star or heart icon
🎉 Celebration Tags	“Bravo!” or “Amazing!” stickers appear on each new post
👉 Share Button	One big button: “Show My Drawing!” with icon
👤👤👤 Parent Controls	Filters, privacy, and sorting hidden in parent dashboard

### ✨ Optional Enhancements:

- Nimi reacts to each upload: “Wow! That’s so colorful!”
- Add a “**Friend of the Week**” spotlight with Nimi announcing it
- Include **reaction stickers** kids can tap (stars, smiley faces, hearts)

- Use a **soft carousel** to scroll through creations one at a time, narrated by Nimi

# **NIMI Platform – UX & Content Strategy** **Summary**

**Audience:** Children aged 2–4 + Parents **Goal:** Create a joyful, intuitive, and safe learning experience with clear monetization and growth potential

## **1. Home Page**






### **What Works:**

- Friendly tone: “Today’s Mission,” “Daily Little Victories”
- Interactive button: “Hear from Nimi”
- Bright visuals and clear call-to-action

### **Issues:**

- Too many buttons and tabs
- Abstract language
- Visual clutter and adult info visible

### **Simplified Layout:**

Element	Description
 Welcome	Nimi says: “Hi there! Ready to play?”
 Main Button	“Start Today’s Adventure”
 Progress Bar	“You’ve earned 2 stars today!”
 Voice Option	“Hear from Nimi” always visible
 Parent Icon	Access to settings, weather, profile, etc.

## **2. Missions**

### ✓ What Works:

- Daily structure (Day 1, Day 2...)
- Short, creative activities
- Completion system and voice guidance

### ⚠ Issues:

- Locked missions with padlocks
- Text-heavy descriptions
- No visual previews
- Rigid progression

### ✓ Simplified Layout:

Element	Description
📁 Mission Cards	Icons for each activity (song, art, story...)
🗣 Voice Preview	Nimi explains each mission in simple words
✓ Completion Button	“I did it!” (manual or automatic)
🌟 Visual Feedback	Stars, stickers, animations
🔒 Locked Missions	Soft shadows or “Coming Soon!” bubbles

## 🔑 3. Progress Tracker

### ✓ What Works:

- Stage-based growth
- Visual rewards (stars, badges)
- Encouraging tone

### ⚠ Issues:

- Too many stages
- Zero progress messaging
- Locked rewards
- Adult data visible

### ✓ Simplified Layout:

Element	Description
★ Progress Bar	3 stages: “Start,” “Grow,” “Bravo!”
🎉 Celebration Zone	Confetti, stars, Nimi voice feedback
🎁 Reward Preview	Blurred sticker or glowing icon
☐ Personalized View	“Hi [Name]! You’ve earned 2 stars today!”
👤👤👤 Parent Access	Full history and streaks in parent dashboard

## ☐🚫 4. Community (with Nimi AI)

### ✓ What Works:

- Creative sharing
- Clear upload buttons
- Gallery concept

### ⚠ Issues:

- No Nimi guidance
- Abstract language
- Complex filters
- No visual feedback
- Adult tools visible

### ✓ Updated Layout:

Element	Description
🗣 Nimi Voice Guide	“Want to show your drawing? I’ll help you!”
🖼 Creation Cards	Big thumbnails + stars or hearts
🎉 Celebration Tags	“Bravo!” stickers on each post
📤 Share Button	“Show My Drawing!”
👤👤👤 Parent Controls	Filters and privacy in parent dashboard

## 🏆 5. Hall of Fame

### ✓ What Works:

- Fun titles
- Visual avatars

- Success tracking

### ⚠ Issues:

- Titles too complex
- Streaks too abstract
- Ranking implication
- Adult info visible

### ✓ Simplified Layout:

Element	Description
★ Spotlight Zone	One child featured at a time
□ Friendly Titles	“Little Artist,” “Color Star,” etc.
🎉 Celebration Effects	Confetti, sparkles, Nimi voice praise
🖼 Gallery View	Scrollable cards, no stats
👤 👤 👤 Parent Dashboard	Full stats and streaks

## 📊 6. Subscription & Monetization

### ✓ What Works:

- Affiliate potential
- Subscription model
- Premium content options

### ⚠ Issues:

- Pricing must be hidden from kids
- No ads or upsells in child view
- Affiliate links must be parent-only
- Tiers must be simple

### ✓ Monetization Structure:

Tier Name	Unlocks	Price
🌱 Free Plan	Daily missions, basic community	\$0
★ NIMI Plus	Extra missions, voice packs, printables	\$4.99/month
👤 👤 👤 Family Plan	All features + multi-child profiles	\$7.99/month

## ✂ 7. Parent Zone / Settings







### ✓ What Works:

- Centralized control
- Privacy and progress tools
- Subscription and affiliate access





### ⚠ Issues:


- Must be securely separated from child view
- Avoid clutter and data overload

### ✓ Simplified Layout:

Section	Description
 Child Profiles	Age-based filters and customization
 Progress Reports	Stars, missions, favorites
 Privacy Settings	Gallery visibility, voice toggles
 Subscription	Manage billing and trials
 Affiliates	Track referrals and earnings
 Customization	Themes, voice packs, mission types

## ☐ Nimi AI – Integrated Across the Experience

Role	Description
 Voice Guide	Explains missions, celebrates progress
 Animated Avatar	Reacts visually to child's actions
 Emotional Feedback	“Bravo!” / “You’re doing great!”
 Smart Suggestions	“Want to try a drawing today?”

 Parent Controls Toggle voice, frequency, personalization

## Strategic Suggestions for You Martin

### 1. 🎯 Refocus on the Core User: The Child

- Every screen should be designed for a 2–4 year old’s cognitive and emotional level
- If a child can’t understand or navigate it without help, it belongs in the **Parent Zone**
- Use **icons, voice, and animation** instead of text-heavy instructions

### 2. ☐ Simplify the Experience

- Reduce visual clutter and cognitive load — fewer buttons, fewer choices per screen
- Use **pastel tones** and soft transitions to create a calm, joyful environment
- Replace abstract concepts (e.g. “streaks,” “achievements”) with **concrete feedback** (stars, stickers, animations)

### 3. ☐ Make Nimi AI the Emotional Anchor

- Nimi should be present in every child-facing section — guiding, celebrating, and comforting
- Add **voice narration, gentle animations, and personalized greetings**
- Let Nimi react to progress and choices dynamically (e.g. “You’re doing great!” after a mission)

### 4. 🔒 Separate Parent Tools Clearly

- All monetization, analytics, filters, and privacy settings should be **hidden from kids**
- Use a secure icon or login to access the **Parent Dashboard**
- Keep the child’s experience pure, playful, and uninterrupted

### 5. 📊 Keep Monetization Transparent and Ethical

- No ads, upsells, or pricing in the child view
- Offer **simple subscription tiers** with clear value
- Use **seasonal bundles** or **gift options** to increase flexibility

## 6. 📈 Design for Growth and Scalability

- Build modular sections that can expand over time (e.g. new missions, voice packs, seasonal content)
- Use the affiliate system to **reward educators, parents, and partners** with real value
- Keep the platform lightweight and responsive — especially for mobile users

## 7. ☐ Test with Real Users

- Run short usability tests with parents and toddlers
- Watch how they interact with the interface — what confuses them, what delights them
- Use feedback to refine visuals, voice prompts, and navigation

## ✂ Final Tip: Build with Empathy

Your platform isn't just educational — it's emotional. It's a child's first digital friend, a parent's trusted tool, and a space where creativity and confidence grow. Every design choice should reflect that.











# NIMI Platform Redesign Summary

**Audience:** Children aged 2–4 + Parents **Goal:** Create a joyful, intuitive, and safe learning experience with clear monetization and growth potential

## Platform Overview

NIMI is more than a learning app — it’s a child’s first digital friend. To make it truly magical, we’re simplifying the experience, integrating Nimi AI as a guide, and separating parent tools from child-facing content.

## Category-by-Category Breakdown

Category	What Works ✓	What to Fix ⚠	Easy Fix ?
 Home Page	Friendly tone, clear CTA, voice button	Too many buttons, abstract text	One main button + Nimi greeting
 Missions	Short tasks, creative content	Locked missions, text-heavy, no previews	Icon-based cards + voice guidance
 Progress	Visual rewards, growth stages	Too many levels, discouraging zero state	3-stage bar + celebration animations
 Community	Sharing creations, gallery concept	No Nimi guidance, complex filters	Nimi voice + stickers + simplified upload
 Hall of Fame	Fun titles, avatars	Streaks too abstract, ranking implication	Spotlight one child + friendly titles
 Subscription	Clear tiers, affiliate potential	Pricing visible to kids, complex plans	Parent-only dashboard + simple tiers
 Parent Zone	Full control, privacy, customization	Mixed tools, cluttered data	Secure access + digestible summaries
 Nimi AI	Voice button, emotional tone	Not present everywhere, static prompts	Animated guide + dynamic feedback

## 🗨 Strategic Suggestions

1. **Design for the child** — icons, voice, and animation over text
2. **Simplify everything** — fewer choices, softer visuals
3. **Make Nimi AI central** — voice, reactions, and emotional support
4. **Separate parent tools** — secure, clean, and out of child view
5. **Ethical monetization** — no ads, no upsells in child interface
6. **Scalable structure** — modular content, seasonal bundles
7. **Test with real users** — observe, refine, repeat

## 🎯 Next Steps

- Align on simplified layouts for each category
- Integrate Nimi AI across the child experience
- Build a secure Parent Zone with subscription and affiliate tools
- Prepare for usability testing with families