

TL001.J2		TL001.S1J	TL001.S1J
----------	--	-----------	-----------

TL001.J1	TL001.S1	TL001.S1
----------	----------	----------

TL001.S2 TL001.P TL001.P

TL001.S3 — TL001.P TL001.P

TL001.S4 TL001.P TL001.P *stock gauge*

TL001.S5	TL001.P	TL001.P
----------	---------	---------

TL001.S6 TL001.P TL001.P

TL001.S7	TL001.1P..1P	TL001.1P..2P
----------	--------------	--------------

TL001 S8 TL001.1P.. TL001.1P..2P

TL001.S0 TL001.3P.. TL001.3P..11P

TL001 S10 TL001.3P TL001.3P 11P

TL001.S11 TL TL001.L1 TL TL001.L1

TL001.T1 — TL001.L1 — TL001.L1

TL001 T2 TL0 TL001.S1 TL0 TL001.S1

TL001 T2 TL0C TL001.S1 LOC TL001.S1

Timeline diagram showing a sequence of events: a yellow bar, a tick mark, and a series of blue bars labeled T1 00', T1 001, S1, 00', T1 001, and S1.

TI 001 TI 001 S1 001 TI 001 S1

TI 001 01 31 (TI 001 0

[illegible]

TL001.T9

L001.X1 - Z

IL001.X2 - Y

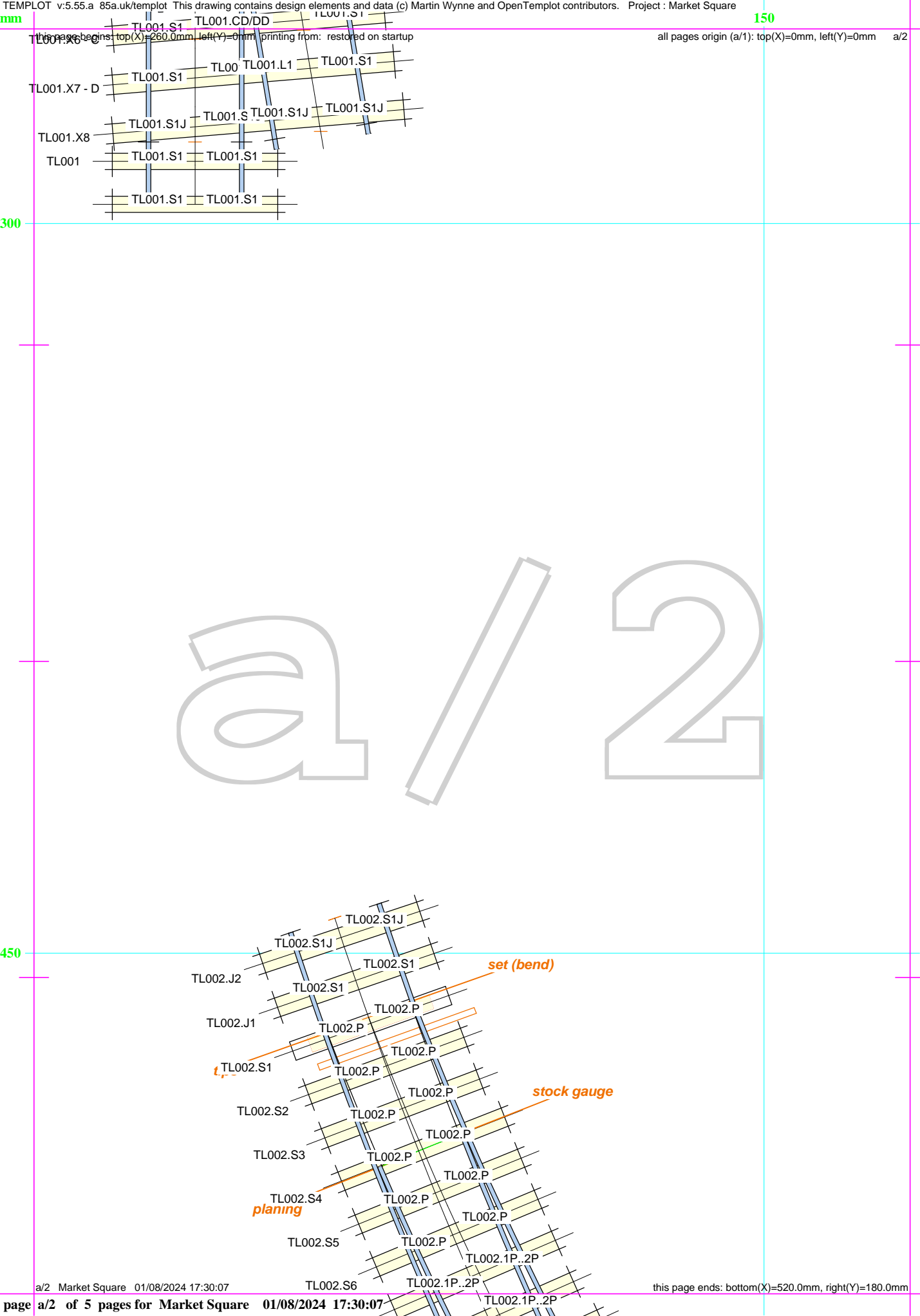
TL001.X3 - X

TL001.X4 - A TL001.CC

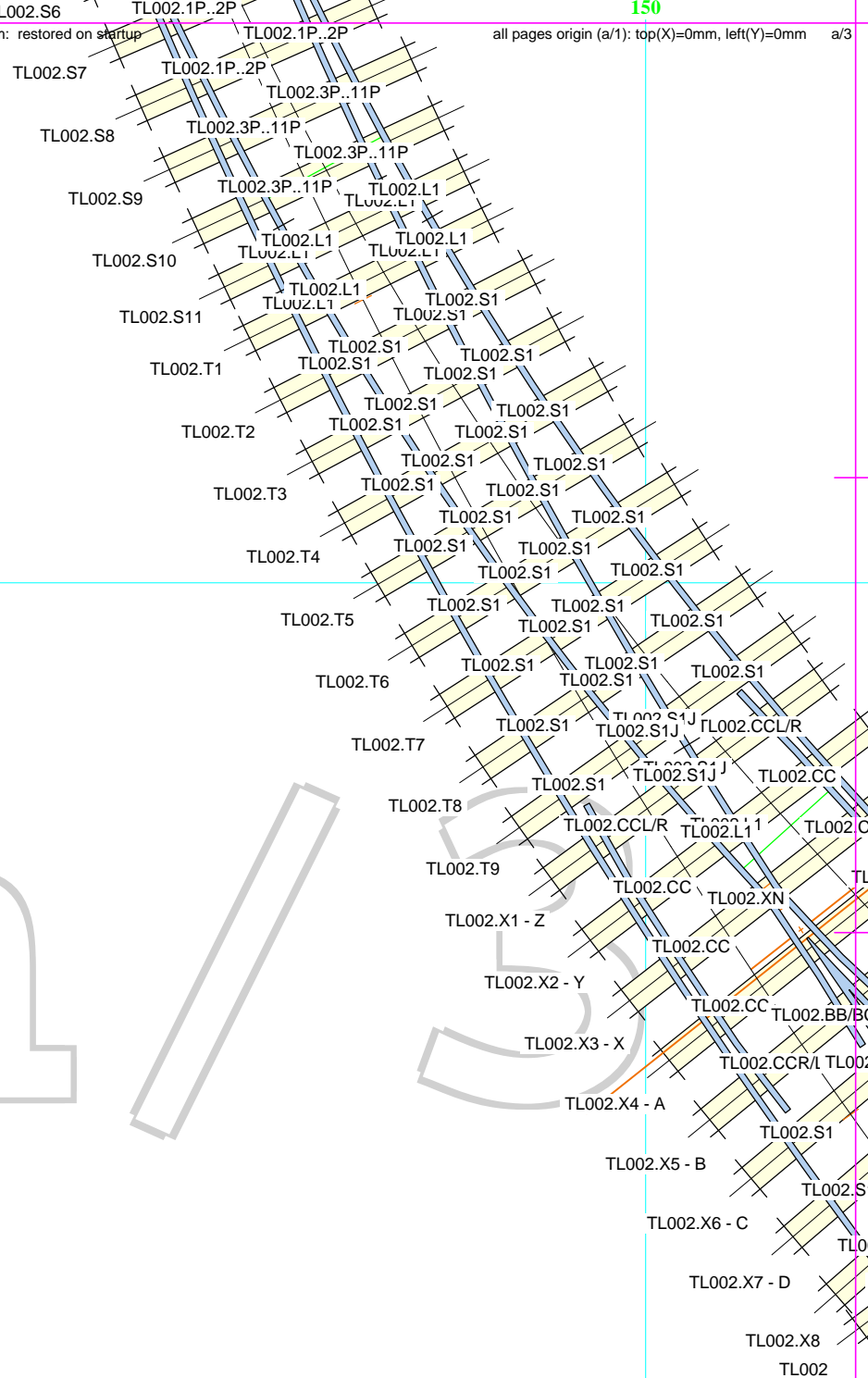
TL001.Y5 B TL001.CC/ML TL001.BB/BC

a/1 Market Square - 01/08/2024 17:30:07.CD/DD

this page ends: bottom(X)=260.0mm, right(Y)=180.0mm



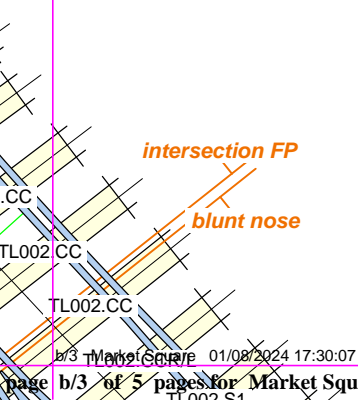
this page begins: top(X)=520.0mm, left(Y)=0mm printing from: restored on startup TL002.1P..2P all pages origin (a/1): top(X)=0mm, left(Y)=0mm a/3



this page begins: top(X)=390.0mm, left(Y)=180.0mm printing from: restored on startup

all pages origin (a/1): top(X)=0mm, left(Y)=0mm b/3

b / 3



02.BB/BC

R/L TL002.

.S1

TL002.S1

TL00

02

750

900

page b/4 of 5 pages for Market Square 01/08/2024 17:30:07

this page ends: bottom(X)=910.0mm, right(Y)=360.0mm