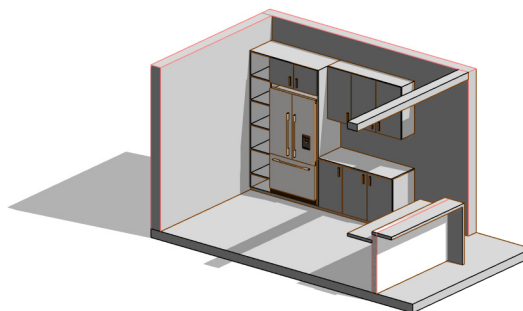
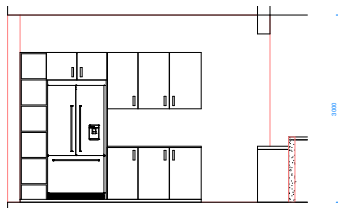


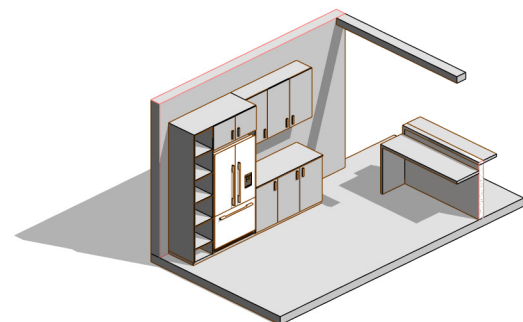
1 KITCHEN ELEVATION 1  
1 : 20



③ KITCHEN ELEVATION 1



KITCHEN ELEVATION 1  
 ② Copy 1



4 KITCHEN ELEVATION 1  
Copy 1

## REVISIONS

## GENERAL

**GENERAL**

1. All dimensions are shown in mm unless otherwise specified.
2. Drawings are not to be scaled only figured dimensions to be used.
3. The contractor must check and verify all dimensions on site before commencement of any work.

work.  
CIVIL

1. All soils under slabs and all around external foundations to be poisoned for termite control.  
2. All soils on cut embankments to be stabilized, the slope not to exceed the natural angle or repose.

## STRUCTURAL

**STRUCTURAL**  
1. For all RC work, refer to structural engineers detail.  
2. Depth of foundations to be determined on site to S+E approval.

## MECHANICAL

**MECHANICAL**

1. All plumbing and drainage to comply with county council specifications.
2. All services ducts to be accessible.
3. Drains passing beneath buildings to be encased in 150mm concrete surround.
4. All testing of pipes must be completed before

4. All testing or plastering.

**ELECTRICAL**  
1. All electrical work to be carried out by a licensed electrician to the satisfaction of Kenya Power regulations including application for supply line to form part of the main contract.

## REVISIONS

[illegible]ED-HAUS  
KENYA  
LTD

Consultant - Edhaus Kenya Limited  
E-mail - edhauskenya@gmail.com  
Phone - 0710-891329

ND

Copying any content as provided therein is prohibited without prior written permission of Edhasa Kenya limited. All rights reserved.

Project

Proposed Kitchen fit out and stairs details

Client	
--------	--

Client signature .....

Drawing Title KITCHEN ELEVATION 1

Drawn by MARTIN

Checked by	EDWARD
------------	--------

Scale	1 : 20	ID	27
-------	--------	----	----