



Estácio

Estácio - Unidade São Pedro

RJ 140 Km 2, 512 loja 1, São Pedro da Aldeia - RJ, 28941-182

Desenvolvimento Full Stack

Classe: Missão Prática | Nível 1 | Mundo 4

3º Semestre

Marvin de Almeida Costa

Título da Prática: RPG0023 - Vamos criar um App!

Objetivos da prática:

- Configurar o ambiente de desenvolvimento React Native;
- Implementar a funcionalidade de entrada de texto em um componente React Native;
- Implementar um Componente de Lista Dinâmica (ScrollView);
- Implementar componentes React Native para exibir informações de forma dinâmica em listas;
- Empregar elementos visuais em um aplicativo React Native.

Todos os códigos solicitados neste roteiro de aula:

App.tsx

```
import React, { useState } from 'react';
import {
  SafeAreaView,
  StatusBar,
  StyleSheet,
  Text,
  TouchableOpacity,
  useColorScheme,
  View,
```

```

} from 'react-native';

import {
  Colors,
} from 'react-native/Libraries/NewAppScreen';
//import PizzaTranslator from './src/components/PizzaTranslator';
//import Lista from './src/components/Lista';
//import FlatListBasics from './src/components/FlatListBasics';
//import SectionListBasics from './src/components/SectionListBasics';

import SupplierList from './src/screens/SupplierList';
import RegisterSupplier from './src/screens/RegisterSupplier';

const AppBar = () => {
  return (
    <View style={styles.appBar}>
      <Text style={styles.title}>Meeting app Marvin</Text>
    </View>
  );
};

function App(): React.JSX.Element {
  const isDarkMode = useColorScheme() === 'dark';
  const [objs, setObjs] = useState([
    {
      name: 'Fornecedor 1',
      address: 'São Pedro da Aldeia',
      email: 'marvin@gmail.com',
      phone: '+351 964 488 476',
      products: 'produto 1',
      image:
'https://dynamic-media-cdn.tripadvisor.com/media/photo-o/10/b2/a3/c4/naco-a-muralha.jpg?w=900&h=500&s=1',
    },
  ]);
  const [modalVisible, setModalVisible] = useState(false);

  const backgroundStyle = {
    backgroundColor: isDarkMode ? Colors.darker : Colors.lighter,
  };

  const handleAddSupplier = () => {
    setModalVisible(true)
  }

```

```

return (
  <SafeAreaView style={backgroundStyle}>
    <StatusBar
      barStyle={isDarkMode ? 'light-content' : 'dark-content'}
      backgroundColor={backgroundStyle.backgroundColor}
    />
    <AppBar />
    <View
      style={{
        backgroundColor: isDarkMode ? Colors.black : Colors.white,
      }}>
      <TouchableOpacity style={styles.button} onPress={handleAddSupplier}>
        <Text style={styles.buttonText}>Adicionar Fornecedor</Text>
      </TouchableOpacity>
      <SupplierList objs={objs} />
      <RegisterSupplier
        modalVisible={modalVisible}
        setModalVisible={setModalVisible}
        objs={objs}
        setObjs={setObjs}
      />
    </View>
  </SafeAreaView>
);
}

```

```

const styles = StyleSheet.create({
  appBar: {
    height: 60,
    justifyContent: 'center',
    alignItems: 'center',
    backgroundColor: '#6200EE',
  },
  title: {
    color: 'FFFFFF',
    fontSize: 20,
    fontWeight: 'bold',
  },
  button: {
    backgroundColor: '#007AFF',
    paddingVertical: 12,
    paddingHorizontal: 32,
    borderRadius: 10,
    marginTop: 20,
  },
});

```

```

    alignItems: 'center',
    marginBottom: 20
  },
  buttonText: {
    color: '#FFFFFF',
    fontSize: 16,
    fontWeight: 'bold',
  },
});

```

```
export default App;
```

SupplierList.jsx

```

import React from 'react';
import { View, Text, Image, StyleSheet, ScrollView } from 'react-native';

```

```

const Card = ({ name, address, email, phone, products, image }) => {
  return (
    <View style={styles.card}>
      <Image source={{ uri: image }} style={styles.image} />
      <View style={styles.details}>
        <Text style={styles.name}>Nome: {name}</Text>
        <Text style={styles.address}>Endereço: {address}</Text>
        <Text style={styles.contactText}>Contato</Text>
        <Text style={styles.contact}>E-mail: {email}</Text>
        <Text style={styles.contact}>Telefone: {phone}</Text>
        <Text style={styles.productsTitle}>Produto selecionado:</Text>
        <Text style={styles.product}>
          - {products}
        </Text>
      </View>
    </View>
  );
};

```

```

const SupplierList = ({ objs }) => {

  return (
    <ScrollView>
      <View style={styles.container}>
        {
          objs.map((data, index) => (
            <Card key={index} {...data} />

```

```

    ))
  }
</View>
</ScrollView>
);
};

```

```

const styles = StyleSheet.create({
  container: {
    flex: 1,
    justifyContent: 'center',
    alignItems: 'center',
    padding: 16,
    backgroundColor: '#f5f5f5',
  },
  card: {
    width: '90%',
    backgroundColor: 'fff',
    borderRadius: 10,
    elevation: 3, // For Android shadow
    shadowColor: 'black', // For iOS shadow
    shadowOffset: { width: 0, height: 2 },
    shadowOpacity: 0.2,
    shadowRadius: 2,
    padding: 16,
    marginBottom: 16,
  },
  image: {
    width: '100%',
    height: 150,
    borderRadius: 10,
    marginBottom: 10,
  },
  details: {
    padding: 10,
  },
  name: {
    fontSize: 18,
    fontWeight: 'bold',
    marginBottom: 5,
  },
  address: {
    fontSize: 14,
    marginBottom: 5,
  },
});

```

```

    },
    contactText: {
      fontSize: 15,
      marginBottom: 5,
      fontWeight: 'bold'
    },
    contact: {
      fontSize: 14,
      marginBottom: 5,
    },
    productsTitle: {
      fontSize: 16,
      fontWeight: 'bold',
      marginTop: 10,
    },
    product: {
      fontSize: 14,
      marginLeft: 10,
    },
  });

```

```
export default SupplierList;
```

RegisterSupplier.jsx

```

import React, { useState, useEffect } from 'react';
import { View, Text, Image, StyleSheet, TouchableOpacity, Modal, TextInput, Alert } from
'react-native';
import { Picker } from '@react-native-picker/picker';

const RegisterSupplier = ({ modalVisible, setModalVisible, objs, setObjs }) => {
  const [name, setName] = useState("");
  const [address, setAddress] = useState("");
  const [email, setEmail] = useState("");
  const [phone, setPhone] = useState("");
  const [selectedProduct, setSelectedProduct] = useState("");
  const [image, setImage] =
useState('https://dynamic-media-cdn.tripadvisor.com/media/photo-o/10/b2/a3/c4/naco-a-muralh
a.jpg?w=900&h=500&s=1');

  const productsList = ['Produto 1', 'Produto 2', 'Produto 3', 'Produto A', 'Produto B'];
  const imageList = [

```

```
'https://dynamic-media-cdn.tripadvisor.com/media/photo-o/10/b2/a3/c4/naco-a-muralha.jpg?w=900&h=500&s=1',
```

```
'https://media.istockphoto.com/id/104731717/photo/luxury-resort.jpg?s=612x612&w=0&k=20&c=cODMSPbYyrn1FHake1xYz9M8r15iOfGz9Aosy9Db7ml=',  
  'https://thumbs.dreamstime.com/b/sample-modern-room-luxury-hotel-161394634.jpg',  
  'https://img.boatismaginternational.com/2019/08/Beneteau_Gran-Turismo-32_1-938x535.jpg',  
];
```

```
const handleAddSupplier = () => {  
  if (  
    !name?.length ||  
    !address?.length ||  
    !email?.length ||  
    !phone?.length  
  ) {  
    return  
  }  
}
```

```
Alert.alert("Fornecedor adicionado", `Nome: ${name}\nEndereço: ${address}\nEmail: ${email}\nTelefone: ${phone}\nProduto: ${selectedProduct}`);
```

```
setObjs(  
  [  
    ...objs,  
    {  
      name: name,  
      address: address,  
      email: email,  
      phone: phone,  
      products: selectedProduct,  
      image: image,  
    }  
  ]  
)  
setModalVisible(false);  
};
```

```
useEffect(() => {  
  setName("")  
  setAddress("")  
  setEmail("")  
  setPhone("")  
})
```

```
setSelectedProduct('Product 1')
```

```
setImage('https://dynamic-media-cdn.tripadvisor.com/media/photo-o/10/b2/a3/c4/naco-a-muralh  
a.jpg?w=900&h=500&s=1')  
}, [modalVisible]);
```

```
return (  
  <Modal  
    animationType="slide"  
    transparent={true}  
    visible={modalVisible}  
    onRequestClose={() => setModalVisible(false)}  
  >  
    <View style={styles.modalView}>  
      <Text style={styles.modalTitle}>Adicionar Fornecedor</Text>  
      <TextInput  
        style={styles.input}  
        placeholder="Nome"  
        value={name}  
        onChangeText={setName}  
      />  
      <TextInput  
        style={styles.input}  
        placeholder="Endereço"  
        value={address}  
        onChangeText={setAddress}  
      />  
      <TextInput  
        style={styles.input}  
        placeholder="E-mail"  
        value={email}  
        onChangeText={setEmail}  
        keyboardType="email-address"  
      />  
      <TextInput  
        style={styles.input}  
        placeholder="Telefone"  
        value={phone}  
        onChangeText={setPhone}  
        keyboardType="phone-pad"  
      />  
      <Text style={styles.selectLabel}>Selecione o produto:</Text>  
      <Picker  
        selectedValue={selectedProduct}
```



```

    style={styles.picker}
    onValueChange={({itemValue}) => {
      setSelectedProduct(itemValue);
    }}
    multiple={true}
  >
    {productsList.map((product, index) => (
      <Picker.Item key={index} label={product} value={product} />
    ))}
  </Picker>
  <Text style={styles.selectLabel}>Selecione o imagem:</Text>
  <View style={styles.imageContainer}>
    {imageList.map((imgExample, index) => (
      <TouchableOpacity
        style={styles.imageTouch}
        onPress={() => setImage(imgExample)}>
        <Image
          key={index}
          source={{ uri: imgExample }}
          style={
            image === imgExample ? styles.imageSelected : styles.image
          }
        />
      </TouchableOpacity>
    ))}
  </View>
  <View style={styles.buttonContainer}>
    <TouchableOpacity style={styles.closeButton} onPress={() => setModalVisible(false)}>
      <Text style={styles.closeButtonText}>Fechar</Text>
    </TouchableOpacity>
    <TouchableOpacity style={styles.submitButton} onPress={handleAddSupplier}>
      <Text style={styles.submitButtonText}>Registro</Text>
    </TouchableOpacity>
  </View>
</View>
</Modal>
);
};

```

```
export default RegisterSupplier;
```

```

const styles = StyleSheet.create({
  button: {
    backgroundColor: '#007AFF',

```

```
paddingVertical: 12,
paddingHorizontal: 32,
borderRadius: 10,
marginTop: 20,
alignItems: 'center',
},
buttonText: {
  color: 'FFFFFF',
  fontSize: 16,
  fontWeight: 'bold',
},
modalView: {
  margin: 20,
  backgroundColor: 'white',
  borderRadius: 20,
  padding: 35,
  alignItems: 'left',
  shadowColor: '#000',
  shadowOffset: {
    width: 0,
    height: 2,
  },
  shadowOpacity: 0.25,
  shadowRadius: 4,
  elevation: 5,
},
modalTitle: {
  fontSize: 20,
  fontWeight: 'bold',
  marginBottom: 15,
},
input: {
  height: 40,
  borderColor: '#ccc',
  borderWidth: 1,
  borderRadius: 5,
  paddingHorizontal: 10,
  marginBottom: 15,
  width: '100%',
},
selectLabel: {
  fontSize: 16,
  marginBottom: 5,
  textAlign: 'left'
```

```
},
picker: {
  height: 50,
  width: '100%',
  marginBottom: 15,
},
submitButton: {
  backgroundColor: '#28a745',
  padding: 10,
  borderRadius: 5,
  marginLeft: 15,
},
submitButtonText: {
  color: 'FFFFFF',
  fontWeight: 'bold',
},
closeButton: {
  backgroundColor: '#dc3545',
  padding: 10,
  borderRadius: 5,
  marginRight: 15,
},
closeButtonText: {
  color: 'FFFFFF',
  fontWeight: 'bold',
},
buttonContainer: {
  flexDirection: 'row',
  justifyContent: 'center',
  alignItems: 'center',
  padding: 10,
  flexWrap: 'wrap'
},
imageContainer: {
  flexDirection: 'row',
  justifyContent: 'space-between',
  alignItems: 'center',
  padding: 10,
  flexWrap: 'wrap'
},
imageTouch: {
  width: '48%',
  aspectRatio: 1,
  marginBottom: 10,
```


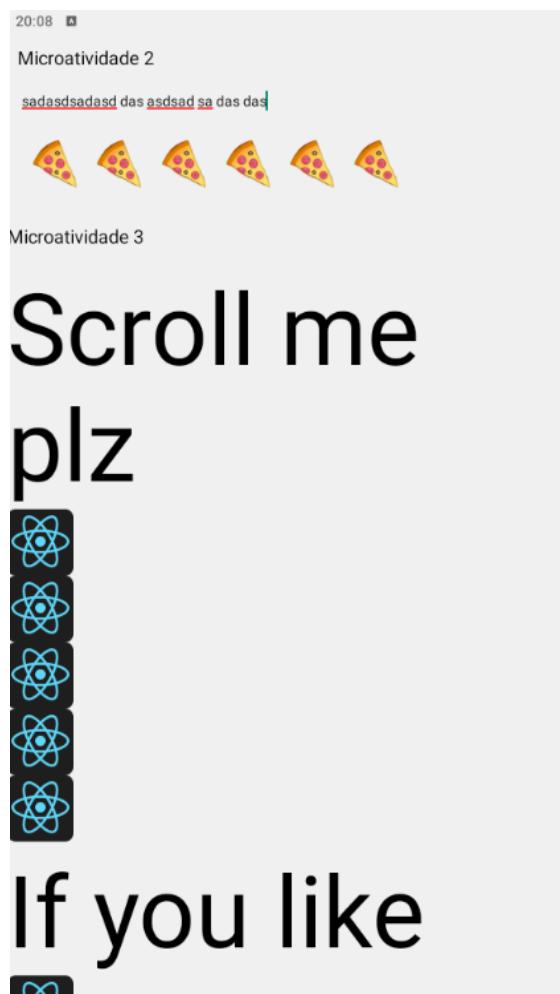
```

},
image: {
  width: '100%',
  aspectRatio: 1,
  borderRadius: 10,
},
imageSelected: {
  width: '100%',
  aspectRatio: 1,
  borderRadius: 10,
  borderWidth: 2,
  borderColor: '#007AFF',
},
});

```

Os resultados da execução dos códigos também devem ser apresentados;

Microatividade



O aplicativo final

Meeting app Marvin

Adicionar Fornecedor



Nome: Fornecedor 1

Endereço: São Pedro da Aldeia


Contato

E-mail: marvin@gmail.com

Telefone: +351 964 488 476

Produto selecionado:

- produto 1



Nome: dsa

Endereço: dasd

Contato

E-mail: asdas

Telefone: sad

Produto selecionado:

- sad

Meeting app Marvin

Adicionar Fornecedor

fornecedor 12

aldeida


emailmarvin@gmail.com

213214512321

Selecione o produto:

Produto 2

Selecione o imagem:



Telefone 333

Produto selecionado

Fechar

Registro

Meeting app Marvin

Adicionar Fornecedor

- sad



Nome: asdas

Endereço: d

Contato

E-mail: asd

Telefone: asd

Produto selecionado:

- asd



Nome: asd

Endereço: asdas

Contato

E-mail: d

Telefone: asd

Meeting app Marvin

Adicionar Fornecedor



Nome: Fornecedor 1

Fornecedor adicionado

Nome: forne
Endereço: aldeida
Email: marvin@gmail.com
Telefone: 12321
Produto: Product 1

OK



Nome: dsa

Endereço: dasd

Contato

E-mail: asdas

Telefone: sad

Produto selecionado:

- sad