

Projects Overview

Project_Status

▼

All

▼

Month

▼

All

▼

Department

▼

All

▼

Avg of Hours

22.15

Avg Budget Hours

20.47

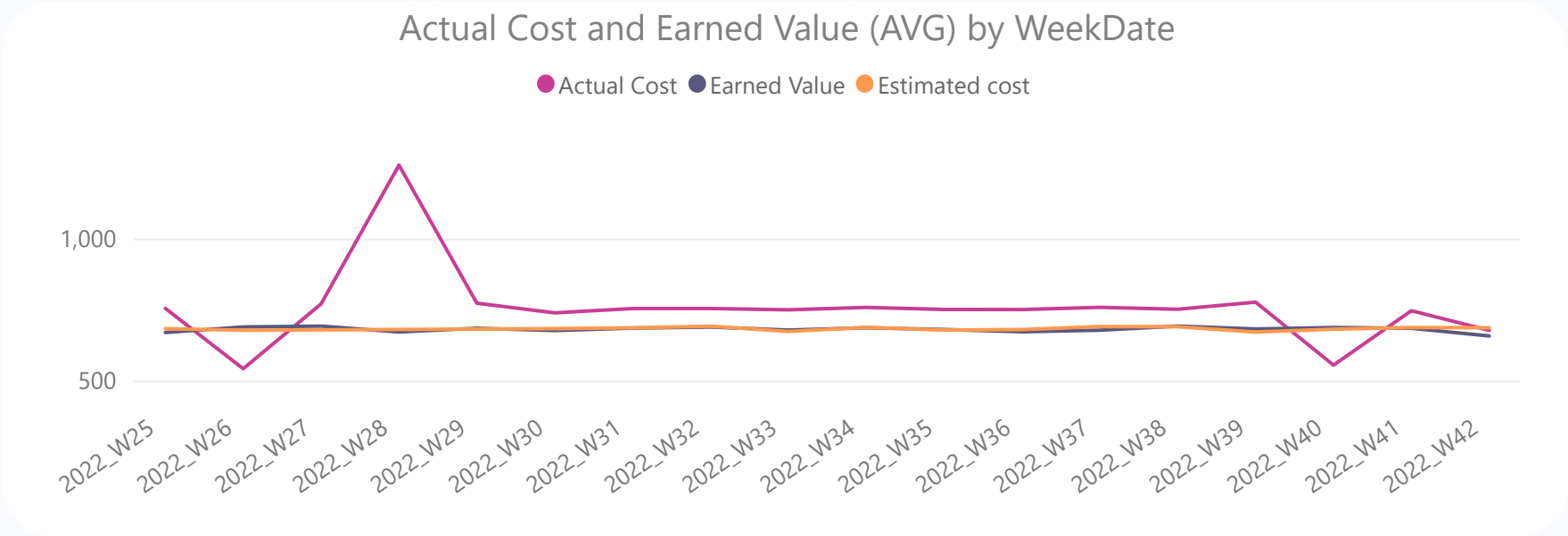
Projects

2457

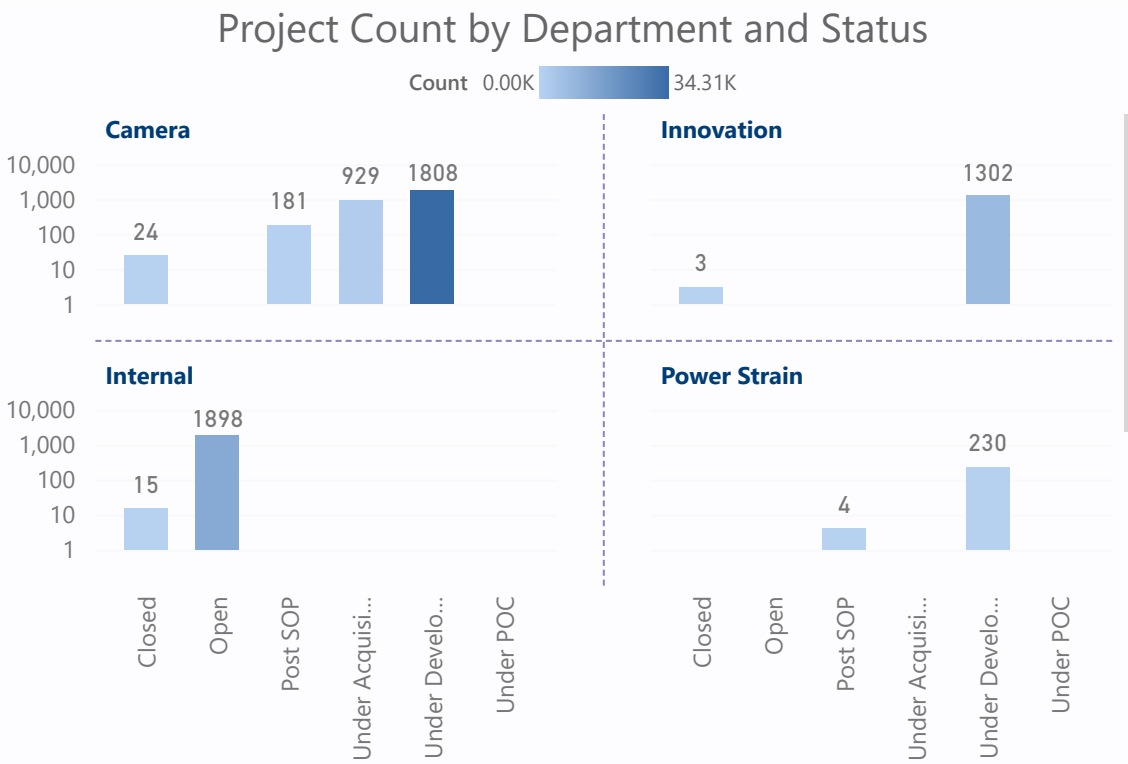
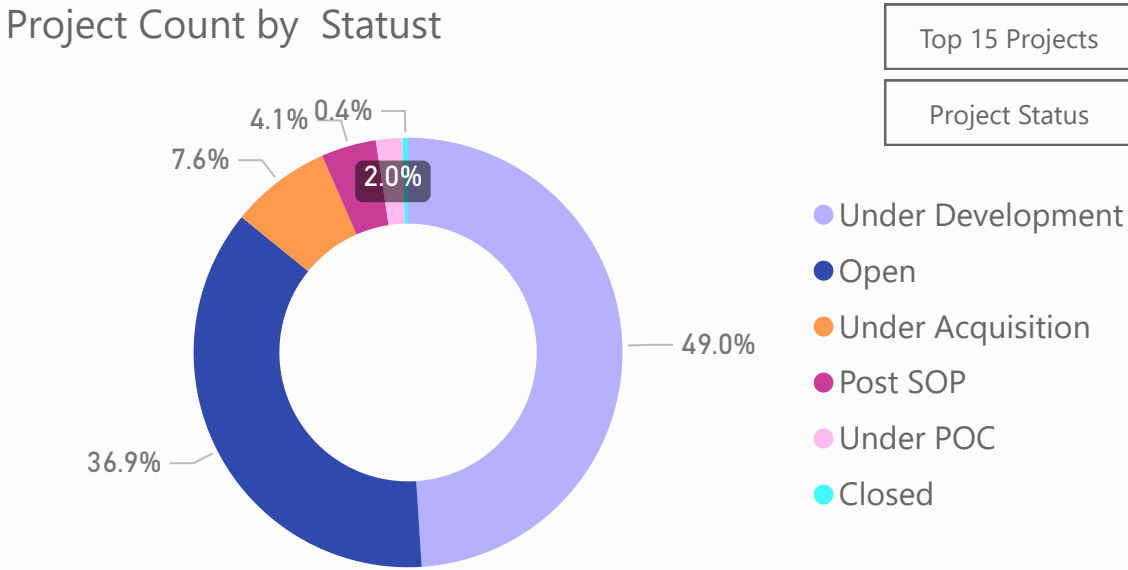
Project Has Not Tickets

8571

Project Has Ticket



Project Code	Week	Project_Status	Hours	Budget Hours	Forecasted hours	Budget Variance	Planned % Complete
0WK1000	2022_W25	Under Development	25	65	24	1,332.80	59.52%
	2022_W33	Under Development	20	19	29	-33.32	78.57%
	2022_W34	Under Development	8	12	21	133.28	80.95%
	2022_W37	Under Development	40	18	9	-733.04	88.10%
0WK1001	2022_W30	Under Development	40	27	22	-433.16	71.43%
	2022_W32	Under Development	5	40	29	1,166.20	76.19%
	2022_W38	Under Development	40	19	4	-699.72	90.48%
	2022_W39	Under Development	40	12	35	-932.96	92.86%
	2022_W41	Under Development	9	17	16	266.56	97.62%





Project Details & Tickets

Project Code

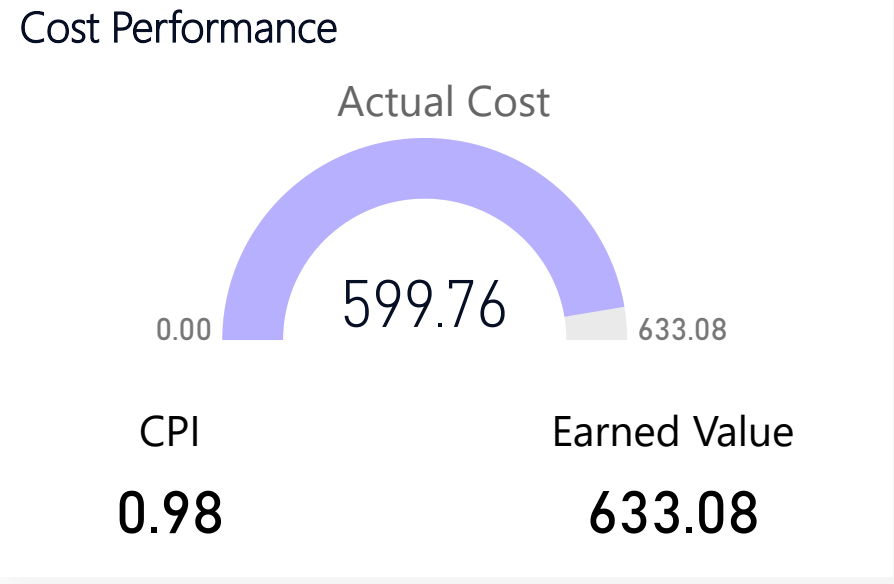
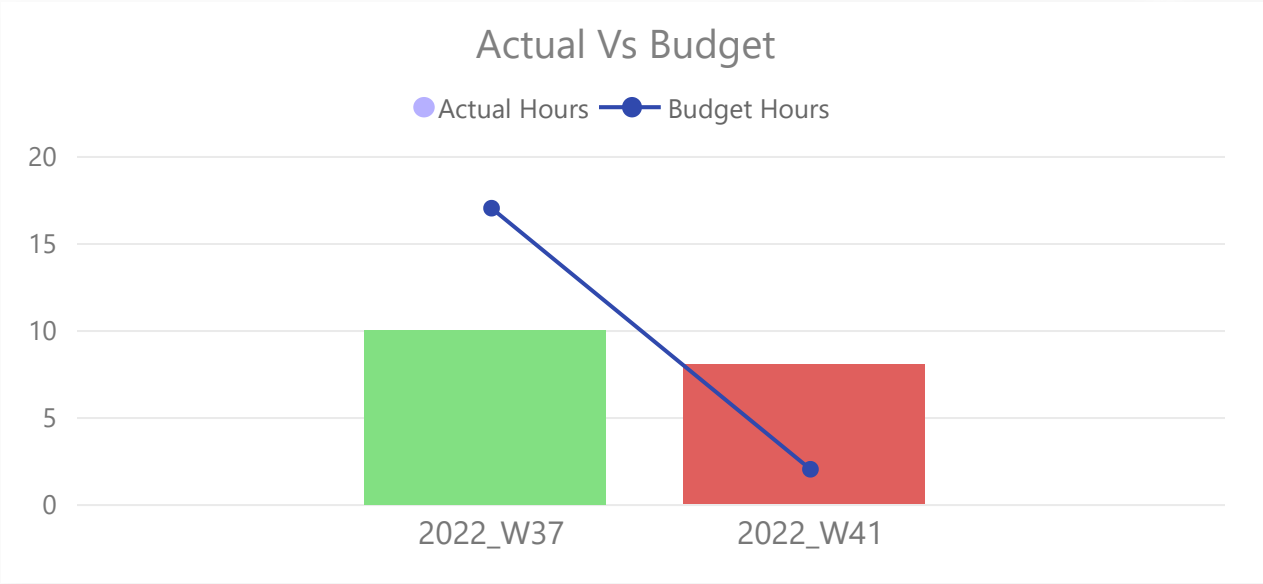
OWK1017

Week

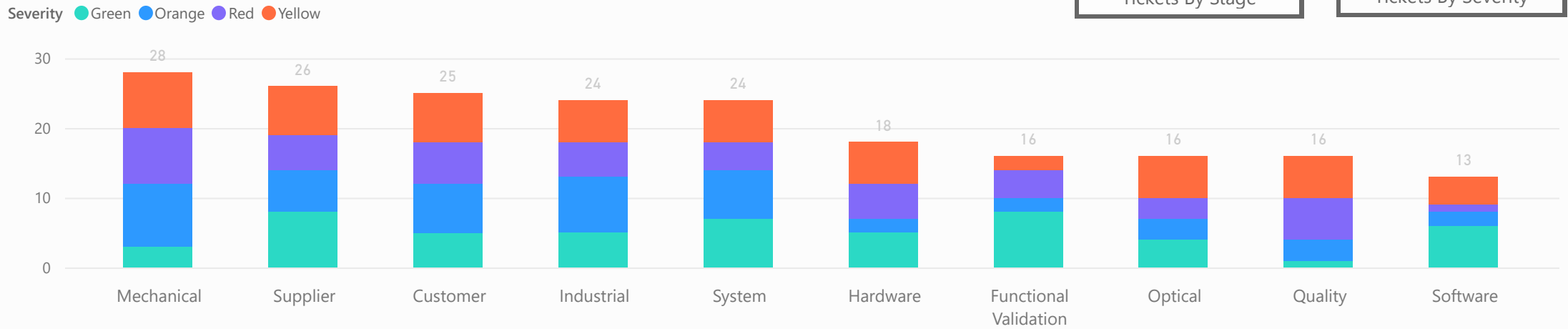
All

Avg Ticket Cycle Time

154.53



Ticket Number by Ticket Origin and Severity



Ticket Number	Start Date	End Date	Cycle Time	Severity	Site	Stage	Ticket Origin	Is Task Overdue
Tict2910	26/04/2022	31/10/2022	188	Green		Closed	Industrial	False
Tict2914	30/05/2022	24/10/2022	147	Green		Closed	Functional Validation	False
Tict2755	25/08/2022	30/09/2022	36	Yellow	Not Assigned	Under Analysis	Mechanical	True
Tict2760	10/01/2022	07/09/2022	240	Yellow	Not Assigned	Under Analysis	Mechanical	True
Tict2762	30/05/2022	20/10/2022	143	Red	Not Assigned	Closed	Customer	False
Tict2765	15/02/2022	07/10/2022	234	Yellow	Not Assigned	Cancelled	Hardware	False
Tict2767	18/04/2022	01/09/2022	136	Orange	Not Assigned	Closed	Supplier	False
Tict2795	08/03/2022	10/10/2022	216	Yellow	Not Assigned	Cancelled	Functional Validation	False

Number of Ticket

206

