

GLOBAL SUPERSTORE ANALYSIS DASHBOARD

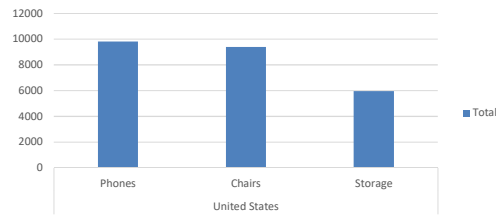
GLOBAL PROFITS
1467457,291

GLOBAL SALES
12642501,91

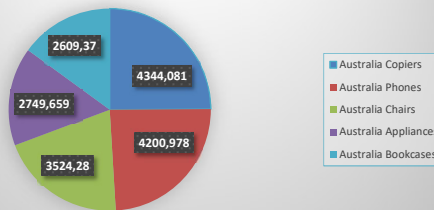
**COUNTRY WITH THE
HIGHEST PROFIT**
UNITED STATES

**AFRICAN COUNTRY WITH
THE LEAST PROFIT**

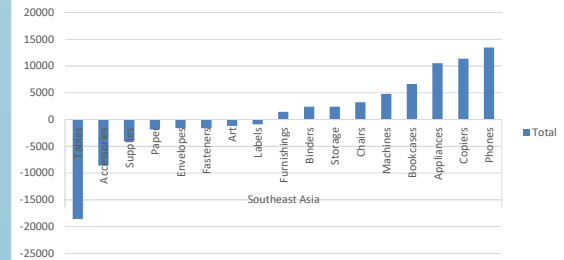
Top 3 average shipping cost in the United States



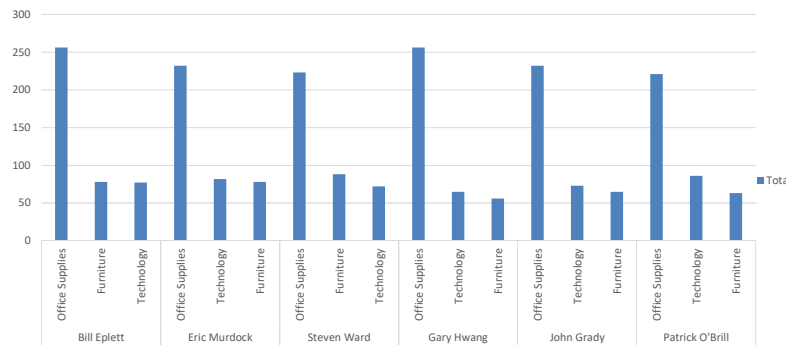
Top 5 products with highest average profit in Australia



Total profit and product category in Southeast Asia



Most valuable customers with the highest purchase



Top 3 countries with the highest profits 2014

