

SALES REPORT OVER TIME

2014

2015

2016

2017

Total Sales Over the Period Amounts to \$484,247.50. Total Transactions Numbering 969

Region

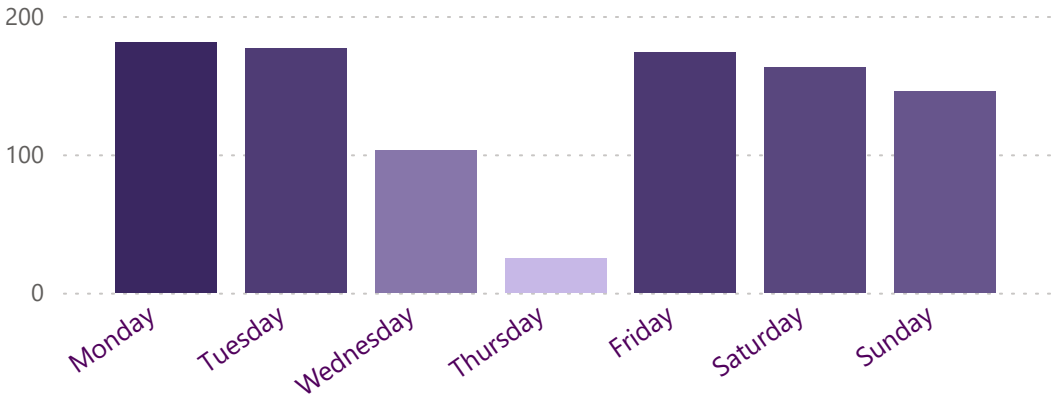
All

Category

All

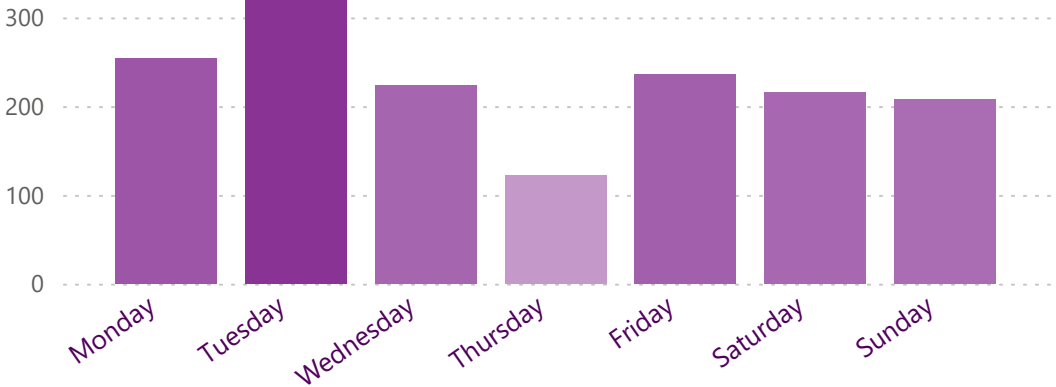
No of Transactions per week

Range 50 404

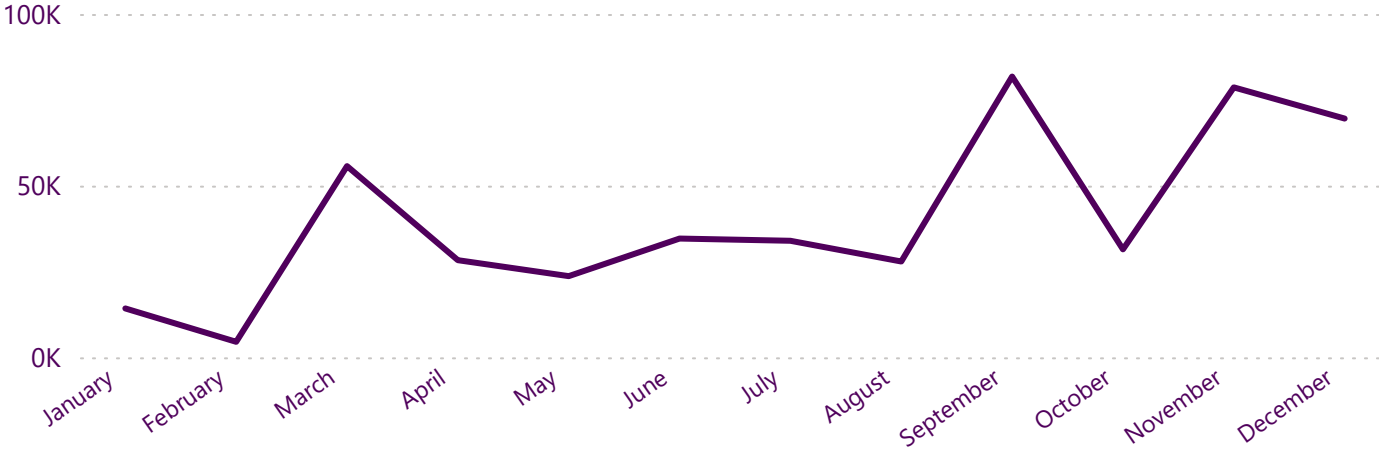


Weekly Average Sales

Range 121.93 320.31

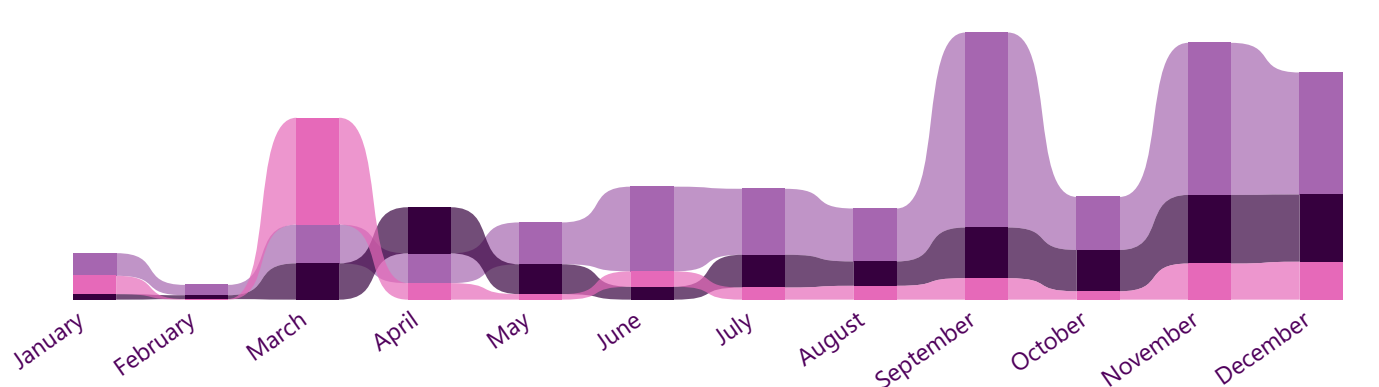


How Sales trended over the Months



How Segment Rank over the Months

Segment Consumer Corporate Home Office



GEO REPORTS

Total Sales over the Period Amounts to \$2,297,200.86. Total Transactions Numbering to 5009

Year

All

Region

All

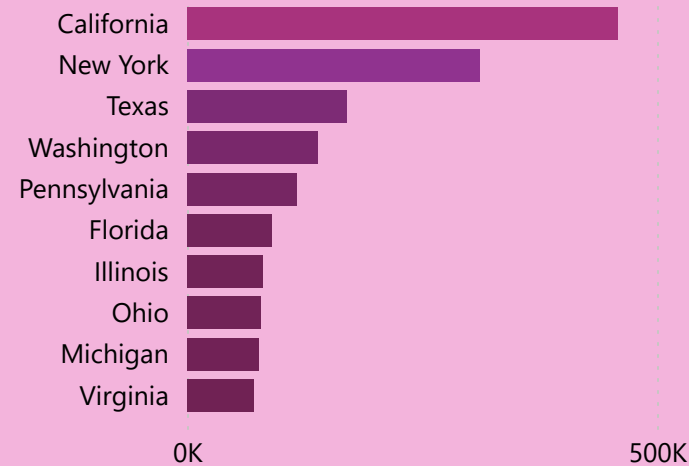
Cate...

All

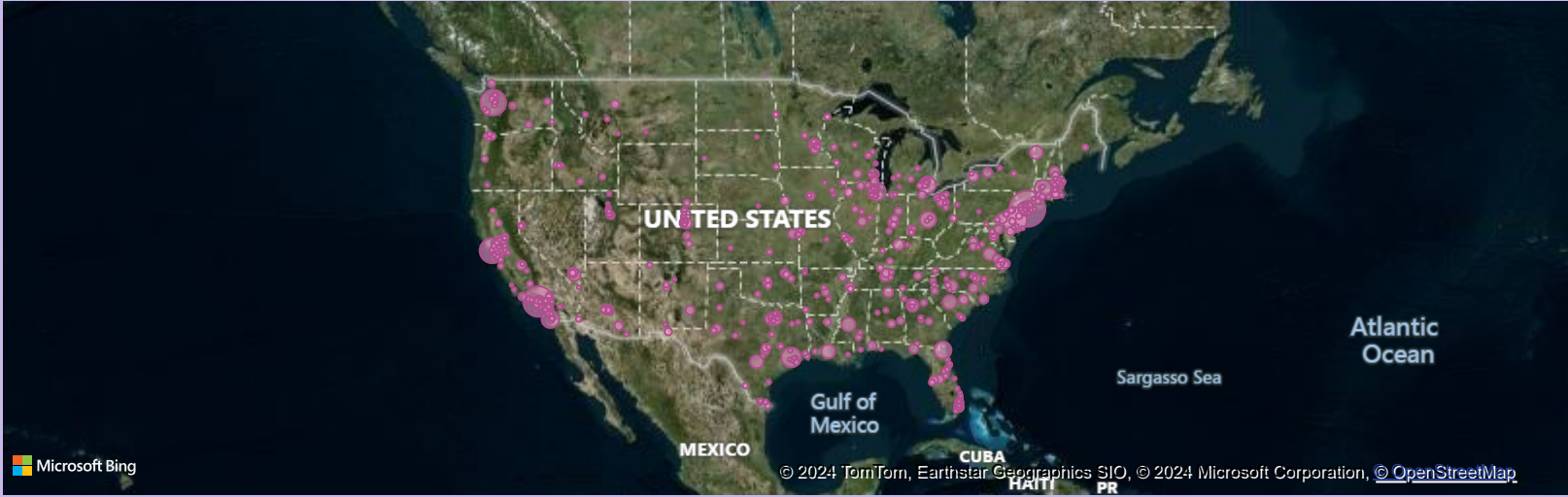
Orders Shipped to Top 10 States

State	First Class	Same Day	Second Class	Standard Class
California	16.06%	5.39%	19.69%	58.86%
Florida	14.00%	5.50%	18.00%	62.50%
Illinois	15.22%	3.26%	18.84%	62.68%
Michigan	11.11%	5.98%	21.37%	61.54%
New York	14.23%	4.98%	19.57%	61.21%
North Carolina	16.18%	8.09%	16.91%	58.82%
Ohio	19.92%	8.05%	21.61%	50.42%
Pennsylvania	18.06%	4.51%	16.67%	60.76%
Texas	15.61%	5.75%	19.92%	58.73%
Washington	12.11%	6.25%	21.09%	60.55%

Top 10 States



Map Representation



Bottom 10 States

